RANGER PAGES 02-75

> RZR pages 76-115

SPORTSMAN PAGES 116-149

MAINTENANCE PAGES 150-161

> APPAREL PAGES 162-193



NAKE IT O VOUR RANG ER POLARIS[®] ACCESSORIES. THE DESIGN IS VOURS.







NEW

LOCK & RIDE[®] PRO-FIT[®] CAB COMPONENTS

The New Standard in RANGER® Cabs.

SEE PAGES 04-17

GLACIER[®] PRO PLOW SYSTEM

Designed for extreme snow removal. Features include hydraulic lift, hydraulic angle and a large 72" blade.

SEE PAGE 48-49

NEW

POLARIS[®] PRO HD 4500 LB. WINCH

Heavy-duty pulling power with Auto-Stop technology, aluminum fairlead and synthetic rope.

SEE PAGE 44



New Poly and Canvas Cab Systems.

SEE PAGES 26-29





DOWNLOAD OUR FREE **POLARIS**[®] ACCESSORIES CATALOG APP.

Browse for all the latest **Polaris**® accessories, videos and links.

Available on the App Store

Scan this code or go to www.polaris.com/catalogs to download the app



INTRODUCING



EXPERIENCE THE NEW STANDARD. Scan this code with your mobile device to view Lock & Ride "PRO-FIT" Cabs in action.

BLAR

THE NEW STANDARD Lock & Ride" pro-fit" cabs

EXCLUSIVELY FOR RANGER XP® 900



THE NEW STANDARD IN



CAB-READY VEHICLE

- Dedicated cab component mounting points engineered into vehicle
- Styled to complement the design of *RANGER* XP[®] 900
- Elimination of cab framework increases riders' field of vision

THE NEW STANDARD IN



TOUGH STARTS HERE

- Professional-grade cab materials built to meet your performance needs
- Engineered and tested to the same demanding standards as RANGER XP[®] 900

MODULARITY



THE CHOICE IS YOURS

- Any combination of windshield, roof, rear panel and doors fit together and install easily
- Choose the components that best meet your needs
- Upgrade your RANGER[®] experience with accessories including heater, wipers, audio and GPS



INSTALLATION



REVOLUTIONARY INSTALL

- Purpose-built chassis features dedicated component attachment points
- With Lock & Ride[®] technology, install accessories that meet your needs
- Install a complete cab system in under 60 seconds
- nd ds



THE DESIGN IS YOURS.

Polaris[®] makes the Hardest Working, Smoothest Riding[®] RANGER XP[®] 900. The accessories make it yours. Design it exactly how you want it. Any combination of windshield, roof, rear panel and doors fit together and install easily.

SELECT LOCK & RIDE[®] PRO-FIT[®] COMPONENTS THAT MEET YOUR NEEDS FOR:

CONSTRUCTION

These professional-grade components come in several durable materials that deliver the protection and productivity you need.

FINISH

Cab components feature interior liners, premium door latches, power windows and wiper/washer kits that deliver automotive-quality fit and finish.

COMFORT

Windshields, rear panels and doors provide protection and airflow, while sounddampening materials in doors and roofs reduce operating noise.

INSTALLATION

Polaris[®]-exclusive Lock & Ride[®] technology makes cab installation or removal easy with quarter-turn handles, snap-on roofs and dedicated mounting points.

HALF WINDSHIELD

DESIGN YOUR CAB



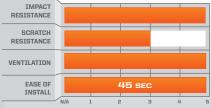




HALF WINDSHIELD

2879135

- to occupants
- Strong, durable, optical-grade .177" thick polycarbonate provides the ultimate in impact resistance
- Lock & Ride[®] quarter-turn handles





ſ



DOWNLOAD OUR FREE **POLARIS**" ACCESSORIES CATALOG APP. wse for all the latest Polaris" accessories, videos and link



10

Every Lock & Ride® PRO-FIT™ roof reduces the interior noise level, especially with soundabsorbing liners. Noise levels are up to 60% quieter at idle and 40% quieter at 20 mph.



REVOLUTIONARY INSTALLATION

Lock & Ride® PRO-FIT[™] roofs install directly into mounting points in the RANGER XP° 900 cab frame, providing the easiest installation and a sealed fit.





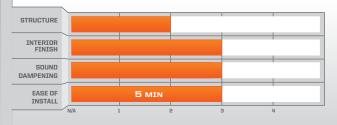


VALUE

LOCK & RIDE[®] PRO-FIT[®] **CANVAS ROOF**

2879039

- Premium, heavy-duty, mold-resistant 23 oz. polyester with UV stabilizers
- Aluminum roof bow provides constant tension for a finished look and to shed water away from the roof
- Gasketed design with heavy-duty cinch-tight buckles provides a snug, secure fit
- Installs easily using mounting locations integrated in cab frame





OWNLOAD OUR FREE POLARIS[®] ACCESSORIES CATALOG APP. wse for all the latest Polaris" accessories, videos and link

LOCK & RIDE PRO-FIT PG.04-17

FULL-SIZE CAB ENCLOSURE

2013

PRO-STEEL" PG. 18-19 STEEL PG. 20 POLY PG. 21 CANVAS PG.22 CREW STEEL PG.23 CREW CANVAS PG.

MID-SIZE CAB ENCLOSUR

STEEL PG. 25 POLY PG. 26 CANVAS PG.27 **CREW POLY** PG. 28 CREW CANVAS PG. 29

CAB ACCESSORIE PG. 32-33

WINDSHIELDS PG. 34-38

ROOFS PG. 38-40

REAR PANELS PG 41-43

WINCHES PG. 44-47

PLOWS PG. 48-53

LIFT + CARRY PG 53

STORAGE / HUNTIN Pg. 54-58

BUMPERS / GUARD PG. 59-61

LIGHTING PG. 62-64

AUDIO PG. 65

COMFORT / Electronics PG. 66-69

WHEELS & TIRES PG. 70-71

TRACKS PG. 72-73

EV / EV LSV PG. 74

FIRE + RESCUE PG. 75

Ĩ Ш **N** 1 ſ



REAR PANEL SELECTOR

RANGER XP° 900 owners will find a Lock & Ride" PRO-FIT" Rear Panel that provides protection and comfort for the way they work, hunt or ride. These rear panels install easily into the vehicle's frame with a 360° gasket seal, and the frame-free design provides expanded visibility. Rear panels offer protection, prevent dust swirl and are available with adjustable ventilation.

LOCK & RIDE[®] PRO-FIT[™] ADVANTAGES

Gasket runs the perimeter of

360° GASKET SEAL

into place with a 360°

gasket for the most

reliable protection

and comfort.

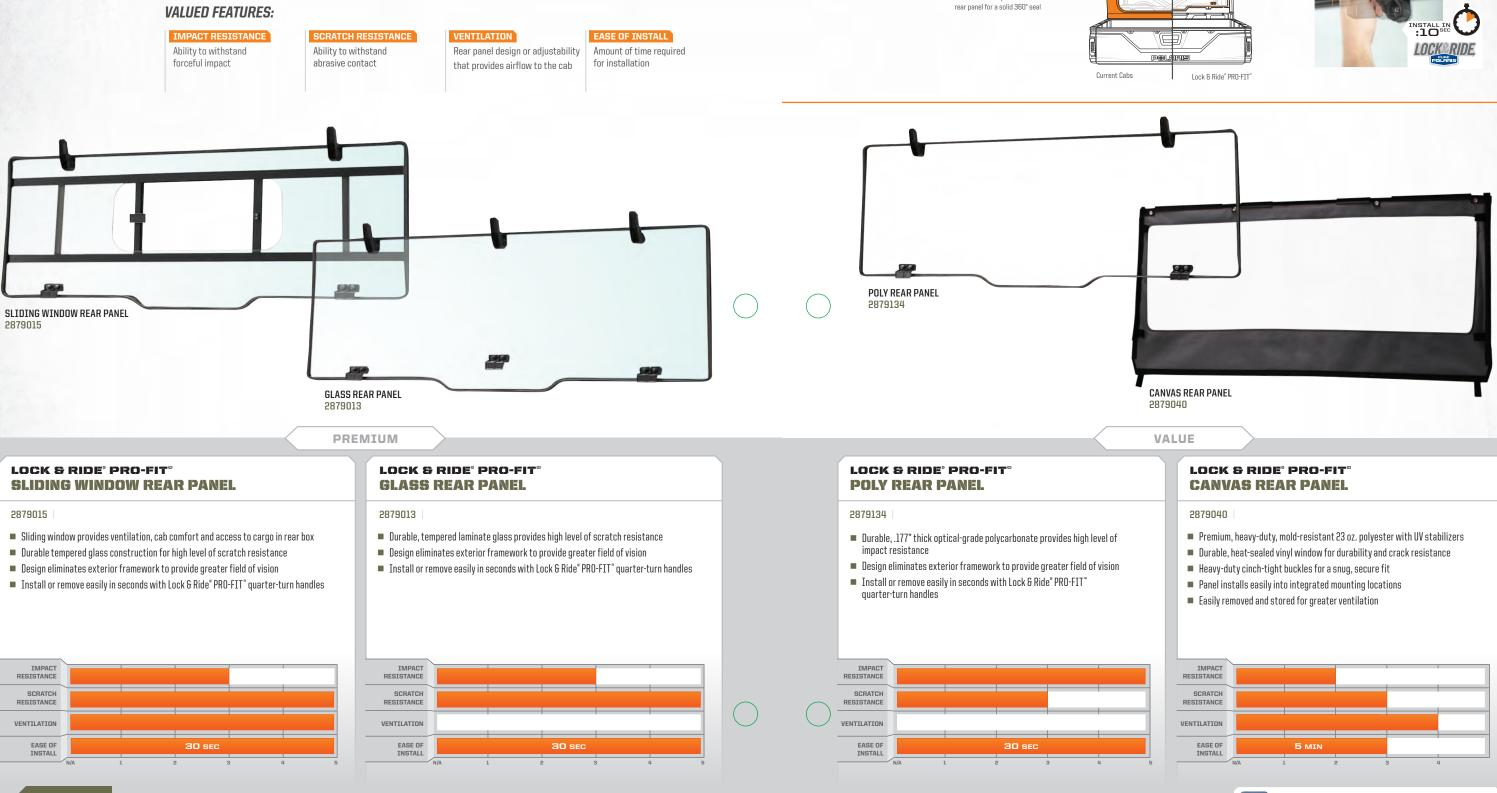
Rear panels seal

IMPROVED VISIBILITY

uncompromised rearward visibility.

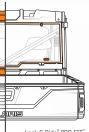


VALUED FEATURES:





In-frame installation eliminates the need for exterior framework, so riders enjoy full,



REVOLUTIONARY INSTALLATION

Rear panels install easily in designated attachment locations and lock securely in place using Lock & Ride® technology.





OWNLOAD OUR FREE POLARIS[®] ACCESSORIES CATALOG APP. wse for all the latest Polaris" accessories, videos and link

LOCK & RIDE Pro-Fit Pg.04-17

FULL-SIZE CAB ENCLOSURE

PRO-STEEL" PG. 18-19 STEEL PG. 20 POLY PG. 21 CANVAS PG.22 CREW STEEL PG.23 CREW CANVAS PG.

MID-SIZE CAB ENCLOSURE

STEEL PG. 25 POLY PG. 26 CANVAS PG.27 **CREW POLY** PG. 28 CREW CANVAS PG. 29

CAB ACCESSORIES PG. 32-33

WINDSHIELDS PG. 34-38

ROOFS PG. 38-40

REAR PANELS PG. 41-43

WINCHES PG. 44-47

PLOWS PG. 48-53

LIFT + CARRY

STORAGE / HUNTING PG. 54-58

BUMPERS / GUARDS PG. 59-61

LIGHTING PG. 62-64

AUDIO PG. 65

COMFORT / Electronics PG. 66-69

WHEELS & TIRES PG. 70-71

TRACKS PG. 72-73

EV / EV LSV PG. 74

FIRE + RESCUE PG. 75

Ĩ Ш **N** 1 ſ




DOOR SELECTOR

RANGER XP[®] 900 owners can optimize the comfort, protection and interior noise levels of their cab by adding doors. There are doors to meet every rider's needs, and they all install easily into the vehicle cab frame. These doors feature reliable hinges and latching hardware, 360° gasket installation, effective sound dampening and, in select doors, adjustable ventilation.

INTERIOR FINISH Overall quality of internal components

SOUND DAMPENING and insulation

1



Strength of materials/ technology used

Amount of sound absorption

LOCK & RIDE[®] PRO-FIT[™] ADVANTAGES

Power Window Door

VENTILATION OPTIONS

Only Polaris® offers available power windows that provide the ultimate in adjustable ventilation. Automotive-guality controls let you

customize airflow into the cab. Lock & Ride* PRO-FIT



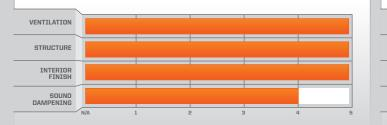


POWER WINDOW DOORS 2879107

LOCK & RIDE[®] PRO-FIT[®] **POWER WINDOW DOORS**

2879107

- Power windows provide maximum ventilation control and great visibility
- Strong, thermoplastic outer shell creates durable door skin
- Reliable heavy-duty tube steel frame
- Interior lining for automotive level fit and finish
- Doors mount easily and seal in cab frame's designated mounting locations
- Includes optional sealing kit



LOCK & RIDE[®] PRO-FIT[®] HINGED WINDOW DOORS

2879124

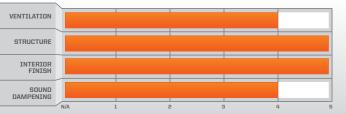
PREMIUM

- Adjustable pivoting windows provide multiple ventilation options
- Structural web injection-molded shell creates extremely durable door exterior

HINGED WINDOW DOORS

2879124

- Heavy-duty tube steel frame
- Sound-dampening, interior liner provides high level of fit and finish
- Doors mount easily and seal in cab frame's designated mounting locations
- Includes optional sealing kit



LOCK & RIDE[®] PRO-FIT[®] **FIXED WINDOW DOORS**

2879247

- Tempered, fixed-position glass window has excellent scratch and abrasionresistance
- Structural web injection-molded shell creates extremely durable door exterior
- Heavy-duty tube steel frame
- Doors mount easily and seal in cab frame's designated mounting locations
- Includes optional sealing kit







FIXED WINDOW DOORS 2879247



SOUND DAMPENING DOOR LINERS

Lock & Ride® PRO-FIT[™] doors reduce the interior noise level, especially those with interior soundabsorbing liners: Noise levels are up to 60% quieter at idle and 40% quieter at 20 mph.



REVOLUTIONARY INSTALLATION

Hinges and strikers are integrated into Lock & Ride® PRO-FIT™ doors for the easiest installation, and a 360° gasket ensures a sealed fit and finish. Quick-removal pins make it easy to remove doors.





LOCK & RIDE Pro-Fit Pg. 04-17

FULL-SIZE CAB ENCLOSURE

PRO-STEEL" PG. 18-19 STEEL PG. 20 POLY PG. 21 CANVAS PG.22 CREW STEEL PG.23 CREW CANVAS PG. 2

MID-SIZE CAB ENCLOSURE

STEEL PG. 25 POLY PG. 26 CANVAS PG.27 **CREW POLY** PG. 28 CREW CANVAS PG. 29

CAB ACCESSORIES PG. 32-33

WINDSHIELDS PG. 34-38

ROOFS PG. 38-40

REAR PANELS PG 41-43

WINCHES PG. 44-47

PLOWS PG. 48-53

LIFT + CARRY PG 53

STORAGE / HUNTING PG. 54-58

BUMPERS / GUARDS PG. 59-61

LIGHTING PG. 62-64

AUDIO PG. 65

COMFORT / Electronics PG. 66-69

WHEELS & TIRES PG. 70-71

TRACKS PG. 72-73

EV / EV LSV PG. 74

FIRE + RESCUE

Ш **DN** đ ſ



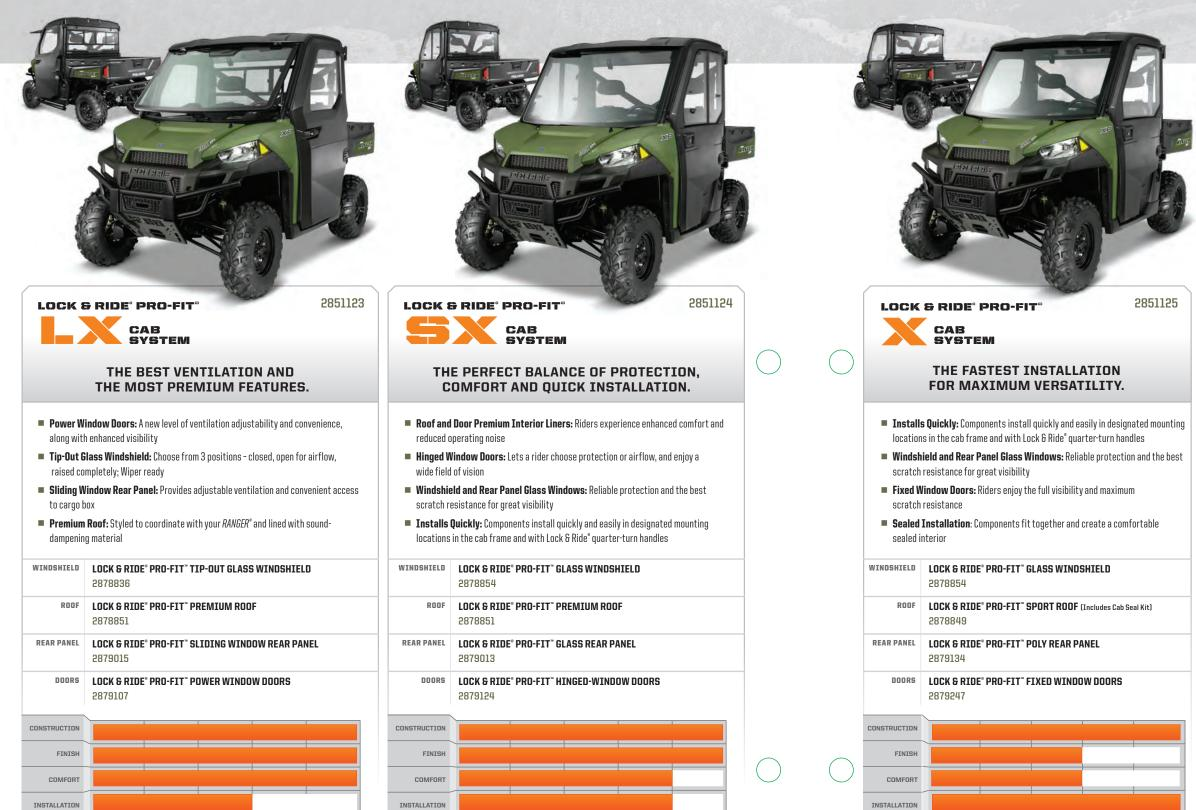


OWNLOAD OUR FREE POLARIS[®] ACCESSORIES CATALOG APP. vse for all the latest **Polaris**" accessories, videos and link

LOCK & RIDE" PRO-FIT" CAB Systems

CAB SYSTEM SELECTOR

COMPLETE LOCK & RIDE[®] PRO-FIT[™] CAB SYSTEMS. SELECT THE CAB THAT MEETS YOUR NEEDS.



16

	LOCK&RIDE POLARIS	
	PRIARIS PRIARIS	2013 LOCK & RIDE PRO-FIT P6.04-17
		FULL-SIZE CAB ENCLOSURES
A		PRO-STEEL" PG.18-19 Steel PG.20 Poly PG.21 Canvas PG.22 Crew Steel PG.23 Crew Canvas PG.24
ales		MID-SIZE CAB ENCLOSURES
- 41		STEEL PG. 25 POLY PG. 26 CANVAS PG. 27 CREW POLY PG. 28 CREW CANVAS PG. 29
		CAB ACCESSORIES PG. 32-33
		WINDSHIELDS PG. 34-38
		ROOFS PG. 38-40
		REAR PANELS PG. 41-43
LOCK	& RIDE" PRO-FIT" 2851126	WINCHES PG. 44-47
	CAB System	PLOWS PG. 48-53
DI	JRABLE CANVAS CONSTRUCTION, ESSENTIAL PROTECTION.	LIFT * CARRY PG. 53
Canvas	Components: Lightweight, easy to store when removed	STORAGE / HUNTING PG. 54-58
Poly Win	ndshield: Durable, impact resistant, reliable protection that ensures ibility in all conditions	BUMPERS / GUARDS PG. 59-61
Adjusta	ble Door Ventilation: Zip-open windows in the doors let riders	LIGHTING PG. 62-64
		AUDIO PG. 65
		COMFORT/ Electronics
WINDSHIELD	LOCK & RIDE" PRO-FIT" POLY WINDSHIELD (GENERAL PURPOSE) 2879126	PG. 66-69 Wheels & Tires Pg. 70-71
ROOF	LOCK & RIDE" PRO-FIT" CANVAS ROOF 2879039	TRACKS PG. 72-73
REAR PANEL	LOCK & RIDE" PRO-FIT" CANVAS REAR PANEL 2879040	ev / ev lsv Pg. 74
DOORS	LOCK & RIDE" PRO-FIT" FIXED CANVAS DOORS 2878853	FIRE * RESCUE PG. 75
CONSTRUCTION		Ĩ
FINISH		Ū Ū
COMFORT		RANGER
INSTALLATION	NA 1 2 3 4	A A



DOWNLOAD OUR FREE POLARIS[®] ACCESSORIES CATALOG APP. Browse for all the latest Polaris[®] accessories, videos and links.

FULL-SIZE CAB ENCLOSURES

FULL

PRO-STEEL[™] CAB

TITMENT XP 800, HD MY 09-13, 6x6 MY 10-13, 500 EFI MY 09-10, Diesel MY 11-13

If your work, hunt or ride calls for the strongest, most reliable protection available, your only choice is the PRO-STEEL[™] cab. It installs securely and delivers the surest protection against any weather, job site or off-road hazard.



В



Improved sound management due to thick foam-backed carpet

> Overhead vents for maximum air-flow with

fixed glass

windshield

Accessory Overhead Console keeps personal items like keys, phones and wallets secure and close at hand

C









PRO-STEEL" CAB SYSTEM W/ FIXED WINDSHIELD AND STEEL DOORS 2851234

PRO-STEEL" CAB SYSTEM W/ FIXED WINDSHIELD AND SOFT DOORS 2851236

🧜 Adding a windshield to any open air vehicle causes a low pressure area behind the windshield that attracts dust to this area. To minimize this effect, use the Polaris" rear panel any time a windshield is installed. Polaris" does not recommend combining other components from other cabs

STEEL DOOR KIT 2878216

SOFT DOOR KIT 2878105



F

Slider windows and door vent windows increase ventilation

LOCK & RIDE[®] PRO-FIT[®] PG. 04-17

2013

FULL-SIZE CAB ENCLOS

PRO-STEEL" PG. 18-19 Steel PG. 20 POLY PG. 21 CANVAS PG.22 CREW STEEL PG.23 CREW CANVAS PG.24

MID-SIZE CAB ENCLOSURE

STEEL PG. 25 POLY PG. 26 CANVAS PG.27 **CREW POLY** PG. 28 CREW CANVAS PG. 29

CAB ACCESSORIES PG. 32-33

WINDSHIELDS PG. 34-38

ROOFS PG. 38-40

REAR PANELS PG. 41-43

WINCHES PG. 44-47

PLOWS PG. 48-53

LIFT + CARRY PG. 53

STORAGE / HUNTING PG. 54-58

BUMPERS / GUARDS PG. 59-61

LIGHTING PG. 62-64

AUDIO PG.65

COMFORT / Electronics PG. 66-69

WHEELS & TIRES PG. 70-71

TRACKS PG. 72-73

ev / ev lsv Pg. 74

FIRE + RESCUE

RANGER

Canvas doors are equipped with zip-down windows for airflow and have quick-pin mounting for easy installation/removal

> Custom doors open from front for easy entry and exit

PRO-STEEL" CAB

D

WITH FIXED GLASS WINDSHIELD AND SOFT DOOR KIT 2851236

EASY ORDER CAB CONFIGURATIONS



PRO-STEEL" CAB SYSTEM W/ TIP-OUT WINDSHIELD AND STEEL DOORS 2851235



PRO-STEEL" CAB SYSTEM W/ TIP-OUT WINDSHIELD AND SOFT DOORS 2851237





В

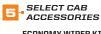
DESIGN YOUR CAB

C

*Rear panel affects 6x6 job box function



D. POLY DOOR KIT 2878047



ECONOMY WIPER KIT 2876854 *Windshield 2877392-067 Only

MID-SIZE CAB ENCLOSURE STEEL PG. 25 POLY PG. 26 CANVAS PG.27 **CREW POLY** PG. 28

C

CREW CANVAS PG. 29 CAB ACCESSORIES

2013

LOCK & RIDE[®] PRO-FIT[®] PG. 04-17

PRO-STEEL" PG. 18-19 **Steel** PG. 20 **Poly** PG. 21

CANVAS PG.22 CREW STEEL PG.23 CREW CANVAS PG.24

FULL-SIZE

PG. 32-33

WINDSHIELDS PG. 34-38

ROOFS PG. 38-40

REAR PANELS PG 41-43

WINCHES PG. 44-47

PLOWS PG. 48-53

LIFT + CARRY PG. 53

STORAGE / HUNTING PG. 54-58

BUMPERS / GUARDS PG. 59-61

LIGHTING PG. 62-64

AUDIO PG.65

COMFORT / ELECTRONICS PG. 66-69

WHEELS & TIRES PG. 70-71

TRACKS PG. 72-73

EV / EV LSV

FIRE + RESCUE

RANGER

🧜 Adding a windshield to any open air vehicle causes a low pressure area behind the windshield that attracts dust to this area. To minimize this effect, use the Polaris" rear panel any time a windshield is installed. Polaris" does not recommend combinina other components from other cabs

21

FULL-SIZE CAB ENCLOSURES

FULL

CANVAS CAB

Install canvas cab components quickly and easily for protection and shade, and easily remove them for open-air riding. The durable, weather-resistant canvas provides impressive protection from wind and rain.

ITMENT XP 800, HD MY 09-13, 6x6 MY 10-13, 500 EFI MY 09-10, Diesel MY 11-13



CREW STEEL CAB

Laminated glass windshield designed

Shown with tip-out windshield

to function closed, vented or fully open.

Steel cab components provide RANGER CREW riders with the strongest, most reliable protection available. Off-road hazards are no match for these components, which feature sound-absorbing insulation and are ideally suited for heavy-duty use.



ITMENT CREW MY 10-13, Diesel CREW MY 12-13

A



SELECT A WINDSHIELD

A. CANVAS POLY WINDSHIELD (GENERAL PURPOSE) 2876958

CANVAS POLY WINDSHIELD (HARD COAT) 2876959

2 - SELECT A ROOF / REAR PANEL

DESIGN YOUR CAB

B. CANVAS ROOF/ REAR PANEL 2876961-067

3 - SELECT DOORS

- C. CANVAS DOORS 2876962-067

A. STEEL FIXED GLASS WINDSHIELD 2876954-067

SELECT A WINDSHIELD

SELECT A ROOF B. CREW STEEL CAB ROOF

> 2877903 *Will not fit with PRO-STEEL" components

STEEL TIP-OUT GLASS WINDSHIELD

- 2877948-067
- 🧜 Adding a windshield to any open air vehicle causes a low pressure area behind the windshield that attracts dust to this area. To minimize this effect, use the Polaris" rear panel any time a windshield is installed. Polaris" does not recommend combining other components from other cabs





Slider-windows for

additional ventilation

В

C

DESIGN YOUR CAB

п

SELECT A REAR PANEL C. STEEL CAB REAR PANEL 2877828



D. CREW STEEL DOOR KIT 2877904

SELECT CAB 5 ACCESSORIES STEEL FIXED WIPER KIT

2876969 *Windshield 2876954-067

STEEL TIP-OUT WIPER KIT 2877489 Windshield 2877948-067

CREW FRONT HD SPRINGS 2877052

LOCK & RIDE[®] PRO-FIT[®] PG. 04-17

2013

FULL-SIZE CAB ENCLOSI

PRO-STEEL" PG. 18-19 Steel PG. 20 POLY PG. 21 CANVAS PG.22 CREW STEEL PG.23 CREW CANVAS PG.24

MID-SIZE CAB ENCLOSURE

STEEL PG. 25 POLY PG. 26 CANVAS PG.27 **CREW POLY** PG. 28 CREW CANVAS PG. 29

CAB ACCESSORIES PG. 32-33

WINDSHIELDS PG. 34-38

ROOFS PG. 38-40

REAR PANELS PG. 41-43

WINCHES PG. 44-47

PLOWS PG. 48-53

LIFT + CARRY PG. 53

STORAGE / HUNTING PG. 54-58

BUMPERS / GUARDS PG. 59-61

LIGHTING PG. 62-64

AUDIO PG.65

COMFORT / ELECTRONICS PG. 66-69

WHEELS & TIRES PG. 70-71

TRACKS PG. 72-73

EV / EV LSV

FIRE + RESCUE

RANGER



Polycarbonate rear window offers exceptional visibility



LOCK & RIDE[®] PRO-FIT[®] PG. 04-17

FULL-SIZE CAB ENCLOSU

PRO-STEEL" PG. 18-19 STEEL PG. 20 POLY PG. 21 CANVAS PG. 22 CREW STEEL PG. 23 CREW CANVAS PG. 24

AID-SIZE Ab enclo

STEEL PG.25 POLY PG.26 CANVAS PG.27 CREW POLY PG.28 CREW CANVAS PG.29

CAB ACCESSORIES PG. 32-33

WINDSHIELDS PG. 34-38

ROOFS PG. 38-40

REAR PANELS PG. 41-43

WINCHES PG. 44-47

PLOWS PG. 48-53

LIFT + CARRY PG. 53

STORAGE / HUNTING PG. 54-58

BUMPERS / GUARDS PG. 59-61

LIGHTING PG. 62-64

AUDIO Pg. 65

COMFORT / ELECTRONICS PG. 66-69

WHEELS& TIRES PG. 70-71

TRACKS PG. 72-73

EV / EV LSV PG 74

FIRE + RESCUE

RANGER

WINDSHIELD WITH VENTILATION:



Designed to provide greater ventilation inside the cab, the windshield vent enables the windshield to pop out 4" (10.2 cm).

WIPER KIT:



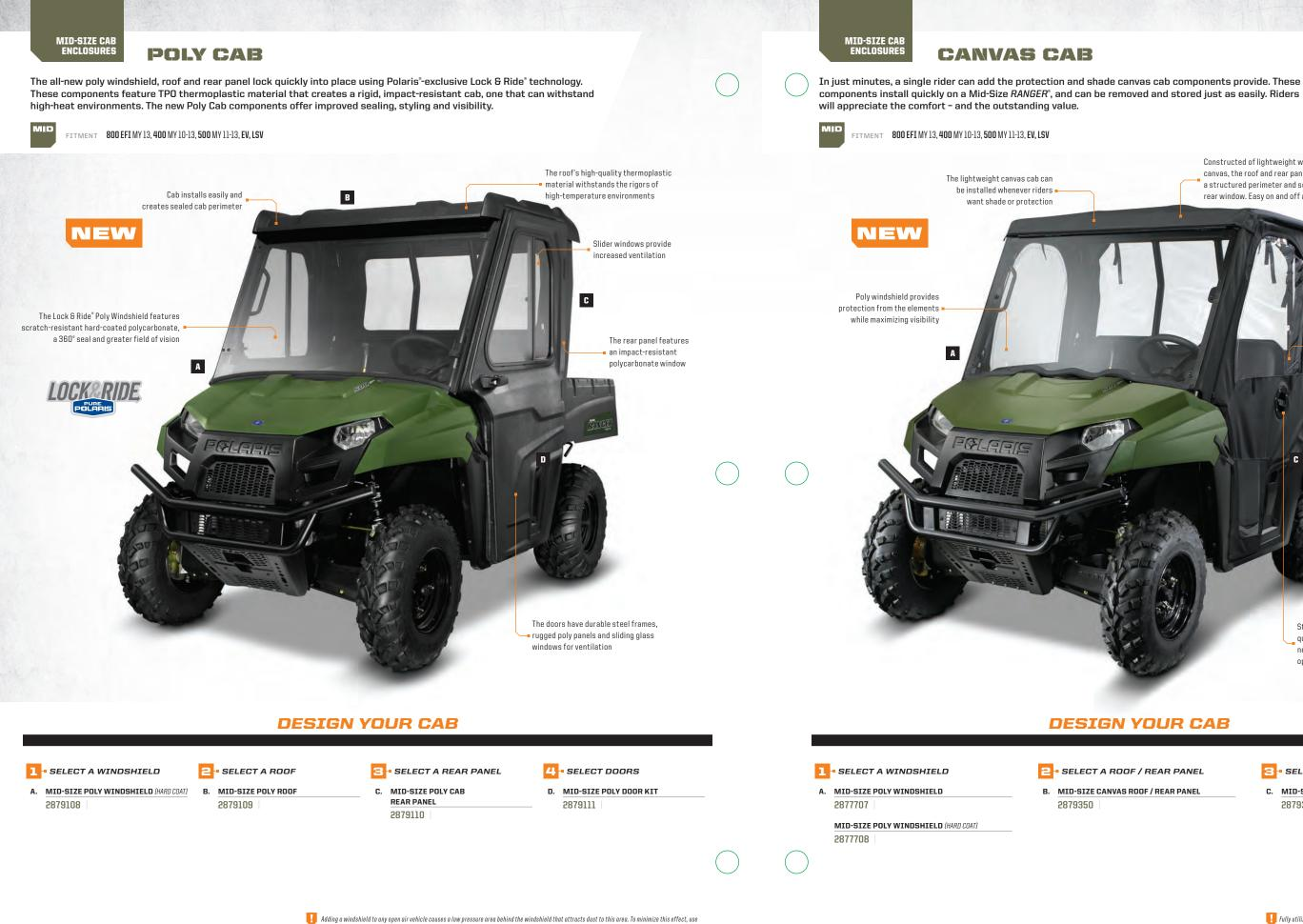
Windshield wiper kit comes equipped with motor, blade arms and wiring.



WINDSHIELD WIPER KIT 2878025

RANGER° EV WIPER KIT 2878271

*Recommended only for use with Steel Windshield 2877856



26

the Polaris" rear panel any time a windshield is installed. Polaris" does not recommend combinina other components from other cabs

Constructed of lightweight weather-resistant canvas, the roof and rear panel enclosure offers a structured perimeter and see-through acrylic rear window. Easy on and off attachment

В



Steel-framed canvas doors have quick pins for easy on and off. The new latch system provides improved operation and more secure closures

DESIGN YOUR CAB

S- SELECT DOORS

C. MID-SIZE CANVAS DOORS 2879351

■ Fully utilize venting features while charging RANGER* EV

LOCK & RIDE[®] PRO-FIT[®] PG. 04-17

2013

FULL-SIZE

PRO-STEEL" PG. 18-19 STEEL PG. 20 POLY PG. 21 CANVAS PG. 22 CREW STEEL PG. 23 CREW CANVAS PG. 2

MID-SIZE Cab enclosi

STEEL PG.25 Poly Pg.26 CANVAS PG.27 CREW POLY PG. 28 CREW CANVAS PG. 29

CAB ACCESSORIES PG. 32-33

WINDSHIELDS PG. 34-38

ROOFS PG. 38-40

REAR PANELS PG. 41-43

WINCHES PG. 44-47

PLOWS PG. 48-53

LIFT + CARRY

STORAGE / HUNTING PG. 54-58

BUMPERS / GUARDS PG. 59-61

LIGHTING PG. 62-64

AUDIO PG.65

COMFORT / ELECTRONICS PG. 66-69

WHEELS & TIRES PG. 70-71

TRACKS PG. 72-73

EV / EV LSV

FIRE + RESCUE

נ Π RANG



Constructed of lightweight weather-resistant canvas, roof and rear panel enclosure offer a structured perimeter and see-through acrylic rear window with easy on and off attachment

В

Zip-open windows provide adjustable ventilation and access from inside the cab

> Quick pins make it easy to install/remove the steel-framed canvas doors and the new latch offers improved operation and a more secure closure

Canvas crew doors are easy on and off with acrylic windows and external latch closures



C. MID-SIZE CREW CANVAS DOORS 2879353

2013

LOCK & RIDE[®] PRO-FIT[®] PG. 04-17

FULL-SIZE CAB ENCLOSURES

PRO-STEEL" PG. 18-19 STEEL PG. 20 POLY PG. 21 CANVAS PG. 22 CREW STEEL PG. 23 CREW CANVAS PG. 2

MID-SIZE Cab enclosu

STEEL PG.25 Poly Pg.26 Canvas Pg.27 CREW POLY PG. 28 CREW CANVAS PG. 29

CAB ACCESSORIES PG. 32-33

WINDSHIELDS PG. 34-38

ROOFS PG. 38-40

REAR PANELS PG. 41-43

WINCHES PG. 44-47

PLOWS PG. 48-53

LIFT + CARRY

STORAGE / HUNTING PG. 54-58

BUMPERS / GUARDS PG. 59-61

LIGHTING PG. 62-64

AUDIO PG.65

COMFORT / ELECTRONICS PG. 66-69

WHEELS & TIRES PG. 70-71

TRACKS PG. 72-73

EV / EV LSV PG 74

FIRE + RESCUE

נ Π RANG LOCK & RIDE[®] PRO-FIT[®] CAB SYST

2879039

LOCK & RIDE" PRO-FIT"

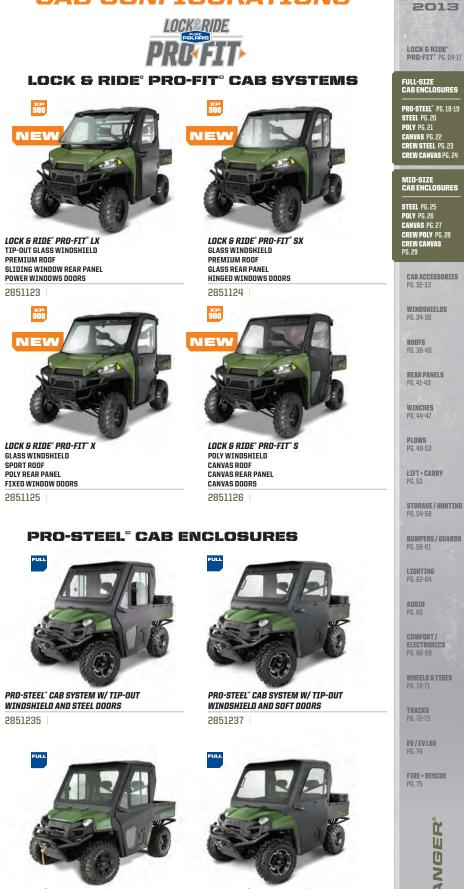
SLIDING WINDOW REAR PANEL

FULL-SIZE

B SYSTEMS	CAB ENCLOSURES							
LOCK & RIDE" PRO-FIT" PG 08-15	PRO STEEL' PG 18-19	POLARIS STEEL PG 20	POLY PG 21	CANVAS PG 22	\bigcirc \bigcirc	STEEL CREW PG 23	CANVAS CREW PG 24	
LOCK & RIDE' PRO-FIT" TIP-OUT GLASS WINDSHIELD 2878836 LOCK & RIDE' PRO-FIT" FIXED GLASS WINDSHIELD 2878854 LOCK & RIDE' PRO-FIT" GLASS WINDSHIELD 2879269	PRO-STELL TOTO IS PRO-STELL TIP-OUT GLASS WINDSHIELD 2878214 PRO-STELL FIXED GLASS WINDSHIELD 2878213	STEEL FIXED GLASS WINDSHIELD 2876954-067 STEEL TIP-OUT GLASS WINDSHIELD 2877948-067	GLASS WINDSHIELD 2877392-067 POLY WINDSHIELD (GENERAL PURPOSE) 2876958 POLY WINDSHIELD (HARD COAT) 2876959	CANVAS POLY WINDSHIELD (GENERAL PURPOSE) 2876958 CANVAS POLY WINDSHIELD (HARD COAT) 2876959		STEEL FIXED GLASS WINDSHIELD 2876954-067 STEEL TIP-OUT GLASS WINDSHIELD 2877948-067	POLY WINDSHIELD (GENERAL PURPOSE) 2876958 POLY WINDSHIELD (HARD COAT) 2876959	
LOTSLOS LOCK & RIDE' PRO-FIT" POLY WINDSHIELD (HARD COAT) 2879127 LOCK & RIDE' PRO-FIT" POLY WINDSHIELD [GENERAL PURPOSE] 2879126	PRO-STEEL" ROOF 2878215 PRO-STEEL" REAR PANEL 2878217	STEEL CAB REAR PANEL 2877828	POLY ROOF 2878379 POLY REAR PANEL 2878049	CANVAS RODF/ REAR PANEL 2876961-067		CREW STEEL CAB ROOF 2877903 STEEL CAB REAR PANEL 2877828	CREW CANVAS ROOF/ REAR PANEL 2877833-067	LO TII PR SL: PO 28
LOCK & RIDE' PRO-FIT" HALF WINDSHIELD 2879135 LOCK & RIDE' PRO-FIT" STEEL ROOF 2878850 LOCK & RIDE' PRO-FIT"	PRO-STEEL" DOOR KIT 2878216 PRO-STEEL" SOFT DOOR KIT 2878105	STEEL DOOR KIT 2877949 Steel Door Kit W/Slider Window 2877830-067	POLY DOOR KIT 2878047	CANVAS DOORS 2876962-067		CREW STEEL DOOR KIT	CREW CANVAS DOOR KIT 2877834-067	
PREMIUM ROOF 2878851 LOCK & RIDE' PRO-FIT" SPORT ROOF 2878849 LOCK & RIDE' PRO-FIT" CANVAS ROOF	XP 800/HD MY 09-13, 6x6 MY 10-13, 500 EFI MY 09-10, Diesel MY 11-13	XP 800/HD MY 09-13, 6x6 MY 10-13, 500 EFT MY 09-10, Diesel MY 11-13	XP 800/HD MY 09-13, 6x6 MY 10-13, 500 EFI MY 09-10, Diesel MY 11-13	XP 800/HD MY 09-13, 6x6 MY 10-13, 500 EFI MY 09-10, Diesel MY 11-13	\bigcirc \bigcirc	CREW MY 10-13, Full-Size Diesel CREW MY 12-13	CREW MY 10-13, Full-Size Diesel CREW MY 12-13	LO GL SP PO FII

MID-SIZE

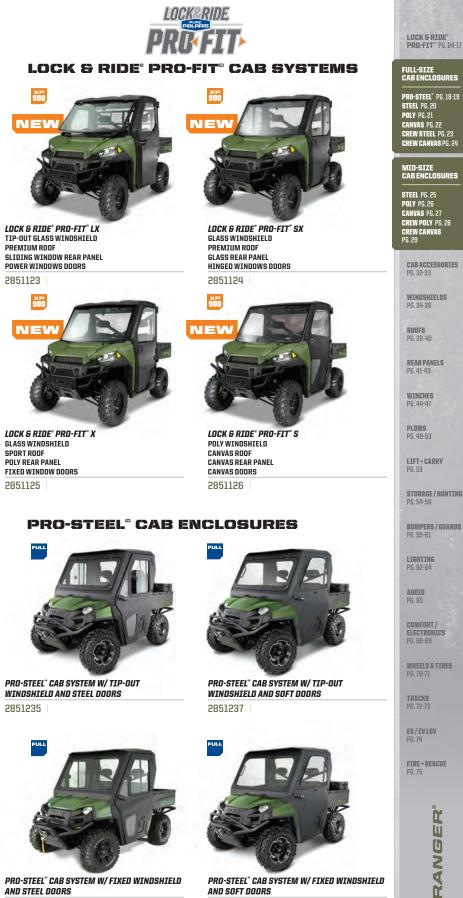
2879015	CAB	ENCLOSURES					
LOCK & RIDE" PRO-FIT" Glass Rear Panel 2879013							
LOCK & RIDE" PRO-FIT" Poly Rear Panel 2879134					•	set.	
LOCK & RIDE" PRO-FIT" Canvas rear panel	s	TTEEL PG 25	POLY PG 26	CANVAS PG 27		POLY CREW PG 28	CANVAS CREW PG 29
2879040		NID-SIZE STEEL CAB GLASS WINDSHIELD	MID-SIZE WINDSHIELD	MID-SIZE POLY WINDSHIELD (HARD COAT)		MID-SIZE POLY WINDSHIELD (HARD COAT)	MID-SIZE POLY WINDSHIELD (HARD COAT)
LOCK & RIDE" PRO-FIT" Power Window Doors		VITH VENTING 877856	2879108	2877708		2879108	2877708
2879107	SUDS			MID-SIZE POLY WINDSHIELD 2877707			MID-SIZE POLY WINDSHIELD
LOCK & RIDE" PRO-FIT" HINGED WINDOW DOORS	<u> </u>						2877707
2879124		IID-SIZE STEEL CAB ROOF	MID-SIZE POLY ROOF	MID-SIZE CANVAS ROOF / REAR PANEL		MID-SIZE ROOF	MID-SIZE CREW CANVAS ROOF/ Rear Panel
LOCK & RIDE" PRO-FIT" FIXED WINDOW DOORS	ROOF 5	877859	2879109	2879350		2879112	2879352
2879247	R S N	NID-SIZE STEEL REAR PANEL	MID-SIZE POLY CAB REAR PANEL			MID-SIZE CREW REAR PANEL	
LOCK & RIDE" PRO-FIT" Canvas doors	REAR	877858	2879110			2879113	
2878853		IID-SIZE STEEL CAB SOFT DOORS	MID-SIZE POLY DOOR KIT	MID-SIZE CANVAS DOORS	$\bigcirc \bigcirc \bigcirc \bigcirc \bigcirc \bigcirc \bigcirc \bigcirc \bigcirc \bigcirc $	MID-SIZE CREW DOOR	MID-SIZE CREW CANVAS DODRS
XP 900 MY13	NOO N	1877857 11 D-SIZE POLY DOORS 1878489	2879111	2879351	\bigcirc \bigcirc	2879114	2879353
		00 EFI MY 13, 400, EV, MY 10-13, 00, LSV MY 11-13	800 EFI MY13,400, EV, MY10-13, 500, LSV MY11-13	800 EFI MY 13, 400, EV, MY 10-13, 500, LSV MY 11-13		CREW 500 MY 11-13	CREW 500 MY 11-13



EASY ORDER

CAB CONFIGURATIONS

2851235



AND SOFT DOORS

2851236


AND STEEL DOORS 2851234

POLARIS

CAB CCESSORIES

CAB ACCESSORIES

Make it truly your ride. Add cab accessories that deliver the comfort and performance you need for the way you work, hunt and ride. Your *RANGER*° is tough on the outside, comfortable in the cab.



- A. WINDSHIELD WASHER KIT
- Automotive-style washer system
- Includes washer fluid container and hardware

2877337 XP 800, HD MY 09-11, 6x6 MY 10-11, 500 EFI MY 09-10, Diesel MY 11, CREW MY 10-11





- **B. ACCESSORY SWITCH PANEL**
 - Adds 3 additional switch locations to the dash
 - Includes aluminum block-off plate Accessory switch 4011500 sold separately
 - 2877908

XP 800. HD MY 09-13. 6x6 MY 10-13. 500 EFI MY 09-10. Diesel MY 11-13. CREW MY 10-13. Diesel CREW MY 12-13

- C. DASH DEFROST KIT
- High-speed fan with louver helps defrost windows
- Includes mounting hardware, wiring and switch
- Mounts in dash (requires cutting hole)
- 2877491

XP 800, HD MY 09-13, 6x6 MY 10-13, 500 EFI MY 09-10, Diesel MY 11-13, CREW MY 10-13. Diesel CREW MY 12-13

DASH BLOCK OFF KIT (NOT SHOWN)

- Installs under dash
- Prevents outside airflow blowing through steering area
- 2877488 XP 800, HD MY 09-13, 6x6 MY 10-13, 500 EFI MY 09-10, Diesel MY 11-13, CREW, 6x6 MY 10-11

UNDER SEAT SEAL KIT (NOT SHOWN)

2877487 XP 800. HD MY 09-13. 6x6 MY 10-13. 500 EFI MY 09-10. Diesel MY 11-13. CREW. 6x6 MY 10-11

- D. WINDSHIELD WASHER/WIPER KIT (WASHER NOT SHOWN) Wide area if coverage to keep windshield clear
- Automotive-style washer system with nozzle integrated into the wiper



Requires Battery Connection Cable 2879388 with RANGER XP' 900 or prior installation of winch or stereo kit

E. DEFROSTING / COOLING FAN

- Helps defrost windows or cool interior Swivels to point air flow where needed
- Integrates where needed
- 2875391 All RANGER Models MY 05-13

📙 Requires Battery Connection Cable 2879388 with RANGER XP" 900 or prior installation of winch or stereo kit

F. HEATED SEAT KIT

- Enjoy heated seats for extra cold-weather comfort
- Heater units install in stock seat cushions
- Includes all wiring and installation instructions
- 2879271

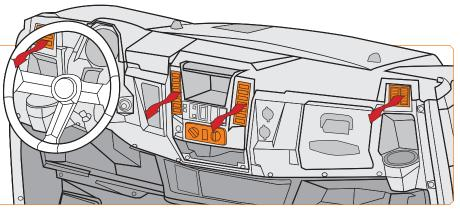
XP 900 MY 13

🚦 Requires Battery Connection Cable 2879388 with RANGER XP' 900 or prior installation of winch or stereo kit

HEATER / DEFROST KITS:

WHAT FITS AND WHAT YOU'LL NEED

When you purchase a heater or defrost kit, be sure to get the correct adapter for proper installation. Using this chart, find where your heater or defrost kit lines up with your RANGER® model and its model year. Note that adapters are also required for installation in selected RANGER® models.



FULL-SIZE H	IEATER KITS	
PART No.		FITMENT
2879213		RANGER XP° 900 MY 13
2878364		RANGER XP* 800, 6x6, CREW, HD MY 11-13
2878363		RANGER XP° 800, 6x6, CREW, HD MY 11-13
2878461		RANGER [®] Diesel
2878137		<i>RANGER</i> * 700/800, XP 800, HD MY 09-10
2877974		500 EFI/700/800, XP 800, HD, MY 09-10, CREW, 6x6 MY 10
2875445C		700 MY 05-08, CREW, 700 MY 08-09, 6x6 MY 05-09

	MID-SIZE	HEATER KITS		
	PART No.		FITMENT	
	2878458		Mid-Size <i>RANGER</i> ° 400, 500, 500 CREW MY 10-13	800 EFI,
	2878491		Mid-Size RANGER® 400, 500,	800 EFI MY 10-13
)				

EV/LSV HEATER KITS PART No. FITMENT 2878193 RANGER® EV/LSV







*RANGER XP° 900 Heater Kit 2879213 shown

NOTES

Includes in-dash defrost, requires cutting of plastics.

Includes in-dash defrost, requires cutting of plastics. Does not work with auxillary battery kit. 2858560 Defrost Relocation Kit required with use of bottom-mount windshield wiper.

Works with auxillary battery kit.

Requires longer hoses sourced locally to fit Diesel CREW.

Includes in-dash defrost, requires cutting of plastics. Does not work with auxillary battery kit. 2858560 Defrost Relocation Kit required with use of bottom-mount windshield wiper.

Adaptor Kit required: 500 EFI: 2877463, 700/800: 2877462.

NOTES

Includes in dash defrost - Requires cutting of plastics.

NOTES

Electric heater runs off the 48V battery system, will limit range of vehicle.

Requires Battery Connection Cable 2879388 with RANGER XP' 900 or prior installation of winch or stereo kit

2013

LOCK & RIDE" PRO-FIT" PG. 04-17

FULL-SIZE CAB ENCLOSURE

PRO-STEEL" PG. 18-19 STEEL PG. 20 POLY PG.21 CANVAS PG.22 CREW STEEL PG.23 CREW CANVAS PG. 2

MID-SIZE CAB ENCLOSURE

STEEL PG. 25 POLY PG. 26 CANVAS PG.27 **CREW POLY** PG. 28 CREW CANVAS PG. 29

CAB ACCESS PG. 32-33

WINDSHIELDS PG. 34-38

ROOFS PG. 38-40

REAR PANELS PG. 41-43

WINCHES PG. 44-47

PLOWS PG. 48-53

LIFT + CARRY

STORAGE / HUNTING PG. 54-58

BUMPERS / GUARDS PG. 59-61

LIGHTING PG. 62-64

AUDIO PG.65

COMFORT / ELECTRONICS PG. 66-69

WHEELS & TIRES PG. 70-71

TRACKS PG. 72-73

EV / EV LSV

FIRE + RESCUE



WINDSHIELDS

WINDSHIELDS

What looks best to you? Maybe a flip-up windshield style suits your needs, or a half windshield. Pick the windshield that's best for your ride and your style.

NEW

A. LOCK & RIDE[®] PRO-FIT[®] **TIP-OUT GLASS WINDSHIELD**

- 3-position adjustability lets riders control volume of airflow into the cab
- Protective, laminate safety glass
- Provides the highest level of scratch resistance
- Easy bolt-on design: Windshields includes all hinges, strikers and shock mounts
- Accessory windshield wiper/washer 2879249 can be added (sold separately)
- Automotive-style curved glass for premium fit and finish

1

- Seals into place with 360° gaskets
- No exterior framework, so riders enjoy greater field of vision 2878836

XP 900 MY13

WINDSHIELD WASHER/WIPER KIT

- Wide area if coverage to keep windshield clear
- Automotive-style washer system with nozzle integrated into the wiper 2879249

XP 900 MY 13

📙 Requires Battery Connection Cable 2879388 with RANGER XP" 900 or prior installation of winch or stereo kit



B. LOCK & RIDE[®] PRO-FIT[®] FIXED GLASS WINDSHIELD

- Accessory windshield wiper/washer 2879249 can be added (sold separately)
- Protective, laminate safety glass
- Provides the highest level of scratch resistance
- Easy 4-bolt installation with designated mounting locations in cab frame • Automotive-style curved glass for premium fit and finish
- Seals into place with 360° gasket
- No exterior framework, so riders enjoy greater field of vision

2879269

XP 900 MY13

WINDSHIELD WASHER/WIPER KIT

- Wide area if coverage to keep windshield clear
- Automotive-style washer system with nozzle integrated into the wiper

2879249

XP 900 MY 13

Requires Battery Connection Cable 2879388 with RANGER XP' 900 or prior installation of winch or stereo kit



D. LOCK & RIDE[®] PRO-FIT[®] POLY WINDSHIELD

- Scratch-resistant hard coating provides additional protection
- Durable optical-grade polycarbonate
- Strong, .236"-thick polycarbonate provides the ultimate in impact resistance
- Install or remove in seconds with easy Lock & Ride[®] PRO-FIT[®] quarter-turn handles
- Seals into place with 360° gaskets
- No exterior framework, so riders enjoy full greater field of vision

HARD COAT

Adds hard coat for extra abrasion resistance

2879127 XP 900 MY13

GENERAL PURPOSE

Optical-grade polycarbonate, general-purpose windshield

2879126 XP 900 MY 13



C. LOCK & RIDE[®] PRO-FIT[®] GLASS WINDSHIELD

- Install or remove in seconds with easy Lock & Ride" PRO-FIT" quarter-turn handles
- Protective, laminate safety glass
- Provides the highest level of scratch resistance
- Automotive-style curved glass for premium fit and finish
- Seals into place with 360° gasket
- No exterior framework, so riders enjoy full, uncompromised visibility

2878854 **XP 900** MY 13



CAB ACCESSORIES PG. 32-33

CANVAS PG.27

PG. 29

CREW POLY PG. 28 CREW CANVAS

WINDSHIELDS PG. 34-38

ROOFS PG. 38-40

REAR PANELS PG. 41-43

WINCHES PG. 44-47

PLOWS PG. 48-53

LIFT + CARRY PG 53

STORAGE / HUNTING PG. 54-58

BUMPERS / GUARDS PG. 59-61

LIGHTING PG. 62-64

AUDIO PG.65

COMFORT / Electronics PG. 66-69

WHEELS & TIRES PG. 70-71

TRACKS PG. 72-73

XP 900

EV / EV LSV PG. 74

FIRE + RESCUE PG. 75

נ Ш **N** 4 ſ



E. LOCK & RIDE[®] PRO-FIT[®] HALF WINDSHIELD

- Provides protection while allowing complete airflow to occupants
- Excellent for high dust/temperature conditions
- Strong, durable, optical-grade .177" thick polycarbonate provides the ultimate in impact resistance
- Install or remove in seconds with easy Lock & Ride[®] quarter-turn handles

2879135 XP 900 MY13

XP 900

35

WINDSHIELDS

A. PRO-STEEL" TIP OUT GLASS WINDSHIELD

3-position adjustability lets riders control volume of airflow into the cab

FULL

- Riders can enjoy airflow or sealed protection
- Protective laminate safety glass
- Provides the highest level of scratch resistance
- Molded dash seal for excellent fit and seal against bodywork

2878214

XP 800, HD MY 09-13, 6x6 MY 10-13, 500 EFI MY 09-10, Diesel MY 11-13

B. PRO-STEEL" FIXED GLASS WINDSHIELD

- Protective, laminate safety glass
- Provides the highest level of scratch resistance
- Upper vents provide adjustable airflow into cab
- Molded dash seal for excellent fit and seal against bodywork
- Minimal framework provides increased visibility

2878213 XP 800. HD MY 09-13. 6x6 MY 10-13. 500 EFI MY 09-10. Diesel MY 11-13

C. ECONOMY FIXED GLASS WINDSHIELD'

Protective laminate safety glass

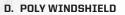
Provides the highest level of scratch resistance

2877392-067 | XP 800, HD MY 09-13, 6x6 MY 10-13, 500 EFI MY 09-10, Diesel MY 11-13, CREW MY 10-13, Diesel CREW MY 12-13

*Works with poly cab, but not other cab systems







HARD COAT

- Scratch-resistant hard coat provides additional protection
- Durable, impact-resistant, optical-grade polycarbonate provides clear visibility
- Minimal framework provides increased visibility

2876959

XP 800, HD MY 09-13, 6x6 MY 10-13, 500 EFI MY 09-10, Diesel MY 11-13, CREW MY 10-13, Diesel CREW MY 12-13

GENERAL PURPOSE

- Durable, impact-resistant, optical-grade polycarbonate provides clear visibility
- Minimal framework provides increased visibility

2876958

XP 800, HD MY 09-13, 6x6 MY 10-13, 500 EFI MY 09-10, Diesel MY 11-13, CREW MY 10-13, Diesel CREW MY 12-13 2876192

2x4, 4x4, XP MY 05-08, 6x6 MY 05-09, CREW MY 08-09



- E. HALF WINDSHIELD (GENERAL PURPOSE)
 Provides protection from the elements while providing
- maximum ventilation
- Excellent for high heat and dusty conditionsImpact-resistant polycarbonate

2876672

2x4, 4x4, XP MY 05-08 6x6 MY 05-09, CREW MY 08-09

G. TIP-OUT POLY WINDSHIELD

3-position adjustability lets riders control volume of airflow into the cab

- Riders can enjoy airflow or sealed protection
- Impact-resistant polycarbonate
- Will not fit with Canvas Cab

2878419

800 EFI MY 13, 400, EV MY 10-13, 500, 500 CREW, LSV MY 11-13



H. POLY WINDSHIELD

- Scratch-resistant hard coat provides additional protection
- Durable, impact-resistant, optical-grade polycarbonate provides clear visibility
- Minimal framework provides increased visibility

HARD COAT

Scratch resistant material

2877708 800 EFI MY 13, 400, EV MY 10-13, 500, 500 CREW, LSV MY 11-13

GENERAL PURPOSE

2877707 | 800 EFI MY 13, 400, EV MY 10-13, 500, 500 CREW, LSV MY 11-13



MID MID CREW

MID MID CREW



F. LOCK & RIDE[®] HALF WINDSHIELD

- Lock & Ride[®]: Installs quickly and easily without tools
- Provides protection from the elements while providing maximum ventilation
- Excellent for high heat and dusty conditions
- Impact-resistant polycarbonate

2878756

XP 800, HD MY 09-13, 6x6 MY 10-13, 500 EFI MY 09-10, Diesel MY 11-13, CREW MY 10-13, Diesel CREW MY 12-13





I. LOCK & RIDE[®] HALF WINDSHIELD

- Lock & Ride": Installs quickly and easily without tools
- Provides maximum visibility, protection from wind and debris
- Polycarbonate construction, with top lip to deflect air flow

2878757

800 EFI MY 13, 400, EV MY 10-13, 500, 500 CREW, LSV MY 11-13



LOCK & RIDE" PRO-FIT" PG. 04-17

2013

FULL-SIZE CAB ENCLOSURES

PRO-STEEL" PG. 18-19 STEEL PG. 20 POLY PG. 21 CANVAS PG. 22 CREW STEEL PG. 23 CREW CANVAS PG. 24

MID-SIZE CAB ENCLOSURES

STEEL PG. 25 **POLY** PG. 26 **CANVAS** PG. 27 **CREW POLY** PG. 28 **CREW CANVAS** PG. 29

FULL FULL CREW

> CAB ACCESSORIES PG. 32-33

WINDSHIELDS PG. 34-38

ROOFS PG. 38-40

REAR PANELS PG. 41-43

WINCHES PG. 44-47

PLOWS PG. 48-53

LIFT + CARRY PG. 53

STORAGE / HUNTING PG. 54-58

BUMPERS / GUARDS PG. 59-61

LIGHTING PG. 62-64

AUDIO Pg.65

COMFORT / ELECTRONICS PG. 66-69

WHEELS & TIRES PG. 70-71

TRACKS PG. 72-73

ev / ev lsv Pg. 74

FIRE + RESCUE PG. 75

RANGER



ROOFS

ROOFS

Top your RANGER® off with a roof that provides riders with shade, sound insulation and reliable overhead protection from rain and off-road hazards. Choose the roof style and material that best suits your riding needs.

XP 900

NE

(>LEE

A. LOCK & RIDE[®] PRO-FIT[®] STEEL ROOF

R Black

- Thick 12-gauge steel construction for unmatched strength and durability
- FOPS-certified roof for maximum protection
- Durable powder-coated finish for scratch and corrosion resistance
- Sound-dampening headliner for reduced interior noise
- Installs easily in mounting locations integrated in cab frame for gap-free, sealed cab environment
- Roof extends over the tops of all other cab components for optimized sealed installation
- Sound-absorbing liner for reduced interior noise level: up to 60% quieter at idle and 40% quieter at 20 mph with full cab installed

2878850 XP 900 MY13

B. LOCK & RIDE" PRO-FIT" PREMIUM ROOF

- Sound-dampening headliner for improved comfort and optimal finish ■ Interior noise levels are up to 60% quieter at idle and 40% quieter at 20 mph with full cab installed
- Durable injection-molded polyethylene, structured to eliminate distortion in high heat conditions

XP 900

xp 900

×P 900

- Integrated water channels drain water away from the cab
- Styled to match the lines of the *RANGER* XP[®] 900 and provide a superior fit and finish
- Lock & Ride[®]: Quick and easy snap-on installation and removal with no tools
- Includes roof sealing kit 2879289
- Installs in designated mounting points in cab frame for gap-free, sealed cab environment Roof extends over the tops of all other cab components for optimized sealed installation 2878851

XP 900 MY 13

C. LOCK & RIDE" PRO-FIT" SPORT ROOF"

- Durable injection-molded polyethylene, structured to eliminate distortion in high heat conditions
- Integrated water channels drain water away from the cab
- Styled to match the lines of the *RANGER* XP[®] 900 and provide superior fit and finish
- Lock & Ride": Quick and easy snap-on installation and removal with no tools
- Requires Roof Sealing Kit (2879289; sold separately) when Sport Roof is being used with complete cab system
- Reduces interior noise level for riders

2878849 **XP 900** MY13

- SEAL KIT
- Seal Kit 2879289 included in Premium Roof and optional for Sport Roof
- Required when Sport Roof is being used with complete cab system

2879289 XP 900 MY13

D. LOCK & RIDE® PRO-FIT® CANVAS ROOF

- Premium, heavy-duty, mold-resistant 23 oz. polyester with UV stabilizers Aluminum roof bow provides constant tension for a finished look and to shed water away from the roof
- Gasketed design with heavy-duty cinch-tight buckles provides a snug, secure fit
- Installs easily using mounting locations integrated in cab frame

2879039 **XP 900** MY13

E. PRO-STEEL[™] ROOF

- Improved sound insulation from thick foam-backed carpet liner
- 16-gauge steel roof
- Integrates with all PRO STEEL components

2878215

IT L

XP 800, HD MY 09-13, 6x6 MY 10-13, 500 EFI MY 09-10, Diesel MY 11-13











MID-SIZE MODELS

MID-SIZE CREW MODELS

ALL ALL RANGER MODELS

LOCK & RIDE[®] PRO-FIT[®] PG. 04-17

2013

FULL-SIZE CAB ENCLOSURES

PRO-STEEL" PG. 18-19 Steel PG. 20 POLY PG. 21 CANVAS PG.22 CREW STEEL PG.23 CREW CANVAS PG. 24

MID-SIZE CAB ENCLOSURES

STEEL PG. 25 POLY PG. 26 CANVAS PG.27 **CREW POLY** PG. 28 CREW CANVAS PG. 29

CAB ACCESSORIES PG. 32-33

WINDSHIELDS PG. 34-38

ROOFS PG. 38-40

REAR PANELS PG. 41-43

WINCHES PG. 44-47

PLOWS PG. 48-53

LIFT + CARRY PG. 53

STORAGE / HUNTING PG. 54-58

BUMPERS / GUARDS PG. 59-61

LIGHTING PG. 62-64

AUDIO PG.65

COMFORT / Electronics PG. 66-69

WHEELS & TIRES PG. 70-71

TRACKS PG. 72-73

EV / EV LSV PG. 74

FIRE + RESCUE

Ш ۵ 2

39

BIMINI SOFT TOP Heavy-duty 600-denier material treated for UV and mildew resistance
Easy on and off with tight-fitting quick-release buckles and Velcro" straps
2876963-067 XP 800, HD MY 09-13, 6x6 MY 10-13, 500 EFI MY 09-10, Diesel MY 11-13
2876763-070 4x4, XP 800 MY 05-08, 6x6 MY 05-11, 2x4 MY 09
2877909-067 CREW MY 10-13
2876869-070 CREW MY 08-09
2877852-067 800 EFI MY 13, 400, EV MY 10-13, 500, LSV MY 11-13
2878418 CREW 500 MY 11-13

B. FULL-SIZE SPORT ROOF

 Rugged yet lightweight polyethylene construction Provides reliable protection from the elements, shade and good value 2877946 | BLACK | XP 800, HD MY 09-13, 6x6 MY 10-13, 500 EFI MY 09-10, Diesel MY 11-13 2876399-070 BLACK 4x4, XP 800 MY 05-08, 6x6 MY 05-09, 2x4 MY 09

FULL









*

REAR PANELS

REAR PANELS

Riders don't see or think much about rear panels, but these important cab components provide outstanding comfort and protection. Plus, a rear panel eliminates wind swirl that can occur if only a windshield is installed.

D. LOCK & RIDE[®] MID-SIZE POLY ROOF

800 EFI MY 13, 400, EV MY 10-13, 500, LSV MY 11-13

Lock & Ride*: Install or remove quickly and easily without tools

C. LOCK & RIDE FULL-SIZE CREW SPORT ROOF

Durable and lightweight polyethylene construction

Lock & Ride*: Install or remove quickly and easily without tools

Provides shade, reliable protection from the elements and good value

- Newly designed channels to direct rain off the roof
- Ideal for hunting and trail riding
- Made of rugged, high-density polyethylene

2879109 800 EFI MY 13, 400 MY 10-13, 500 MY 11-13, EV, LSV

2879112 CREW 500 MY 11-13

2878755

MY 10-13 CREW 2878762

CREW 500 MY 11-13 2878760





- Design eliminates exterior framework to provide greater field of vision
- Install or remove easily in seconds with Lock & Ride® PRO-FIT[®] quarter-turn handles Installs in contours of cab frame with 360° gasketing
- for outstanding protection, comfort and fit and finish
- With windshield installed, rear panel is recommended to reduce dust swirl

2879015 XP 900 MY 13







A. LOCK & RIDE[®] PRO-FIT[®] GLASS REAR PANEL

B. LOCK & RIDE[®] PRO-FIT[®] POLY REAR PANEL

Provides the best impact- and scratch-resistance

comfort and fit and finish

2879134 XP 900 MY 13

Strong, thick polycarbonate provides outstanding impact resistance

Install or remove quickly and easily with Lock & Ride[®] PRO-FIT[®] quarter-turn handles

Installs in contours of cab frame with 360° gasketing for outstanding protection,

Design eliminates need for exterior framework, resulting in full rearward visibility

With windshield installed, rear panel is recommended to reduce dust swirl

- Durable, tempered laminate glass provides high level of scratch resistance
- Install or remove easily in seconds with Lock & Ride* PRO-FIT* quarter-turn handles
- Design eliminates exterior framework to provide greater field of vision
- Installs in contours of cab frame with 360° gasketing for outstanding protection, comfort and fit and finish
- With windshield installed, rear panel is recommended to reduce dust swirl 2879013

XP 900

FULL FULL CREW

В

XP 900 MY13



E. HEADACHE RACK

- Steel mesh construction delivers outstanding protection
- Offers mounting locations for four work lights
- Durable black wrinkle finish
- 2878818 XP 800, HD MY 10-13, 6x6 MY 10-13, 500 EFI MY 10, Diesel, CREW MY 11-13

FULL FULL CREW

FULL FULL CREW

MID MID CREW

F. FULL-SIZE CANVAS REAR PANEL

- Complement your Bimini Top with this canvas rear panel
- Provides protection from the elements
- Easily removed and stored when conditions change
- Durable vinyl window for visibility
- With windshield installed, rear panel is recommended to reduce dust swirl
- 2877394-067
- XP 800, HD MY 09-13, 6x6 MY 10-13, 500 EFI MY 09-10, Diesel MY 11-13, CREW MY 10-13

- C. LOCK & RIDE[®] PRO-FIT[™] CANVAS REAR PANEL
- Premium, heavy-duty, mold-resistant 23 oz. polyester construction with UV stabilizers
- Durable, heat-sealed vinyl window for durability and crack resistance
- Heavy-duty cinch-tight buckles for a snug, secure fit
- Panel installs easily into integrated mounting locations
- Easily removed and stored for greater ventilation
- Installs in contours of cab frame for reliable protection, comfort and fit and finish
- With windshield installed, rear panel is recommended to reduce dust swirl

2879040 XP 900 MY 13



G. LOCK & RIDE[®] POLY REAR PANEL

- Lock & Ride[®]: Installs quickly and easily without tools
- Strong, durable, impact-resistant polycarbonate
- Provides protection from the elements
- No exterior framework, so visibility is uncompromised
- With windshield installed, rear panel is recommended to reduce dust swirl

2878761 800 EFI MY 13. 400. EV MY 10-13. 500. 500 CREW. LSV MY 11-13

Complement your Bimini Top with this canvas rear panel

800 EFI MY 13, 400, EV MY 10-13, 500, 500 CREW, LSV MY 11-13

With windshield installed, rear panel is recommended to reduce dust swirl

D. POLY REAR PANEL

- Provides protection from the elements
- Strong, thick polycarbonate provides outstanding impact resistance
- There's no exterior framework, so riders enjoy full rearward visibility
- With windshield installed, rear panel is recommended to reduce dust swirl

2878165

XP 800, HD MY 09-13, 6x6 MY 10-13, 500 EFI MY 09-10, Diesel MY 11-13, CREW, 6x6 MY 10-13



H. CANVAS REAR PANEL

2877853-067

 Provides protection from the elements Easily removed and stored when conditions change

Durable vinyl window for visibility









MID-SIZE MODELS

CREW MODELS

ALL ALL RANGER MODELS

43

LOCK & RIDE[®] PRO-FIT[®] PG. 04-17

2013

FULL-SIZE CAB ENCLOSURES

PRO-STEEL" PG. 18-19 Steel PG. 20 POLY PG. 21 CANVAS PG.22 CREW STEEL PG.23 CREW CANVAS PG. 24

MID-SIZE CAB ENCLOSURES

STEEL PG. 25 POLY PG. 26 CANVAS PG.27 **CREW POLY** PG. 28 CREW CANVAS PG. 29

CAB ACCESSORIES PG. 32-33

WINDSHIELDS PG. 34-38

ROOFS PG. 38-40

REAR PANELS PG. 41-43

WINCHES PG. 44-47

PLOWS PG. 48-53

LIFT + CARRY PG. 53

STORAGE / HUNTING PG. 54-58

BUMPERS / GUARDS PG. 59-61

LIGHTING PG. 62-64

AUDIO PG.65

COMFORT / Electronics PG. 66-69

WHEELS & TIRES PG. 70-71

TRACKS PG. 72-73

EV / EV LSV PG. 74

FIRE + RESCUE

Ĩ III **NG** 4 ſ

WINCHES

Polaris[®] HD Winches deliver unfailing reliability and unsurpassed performance. For max reliability and max pulling power, count on Polaris[®] HD Winches.

SYNTHETIC ROPE: Superior flexibility, great strength, lightweight

Improves rope life, corrosion-resistant

ALUMINUM FAIRLEAD:

POLARIS PRO --

AUTO-STOP TECHNOLOGY:

Great for plowing; prevents overlifting

WINCHES

TO HEAVY-DUTY PULLING POWER

Stops winch at end of pull, prevents driveline stress

Winch stops when collar on rope contacts fairlead

AUTO-STOP TECHNOLOGY INNOVATION

Hook Collar

Winch stops when fairlead detects hook collar.

ADDING PREMIUM FEATURES

POLARIS **FI** WINCHES

HEAVY-DUTY PULLING POWER

- Cut steel gears for improved durability
- Steel spool can handle extreme loads
- 40% quieter near-silent free spooling
- Sealed motor and drivetrain
- Low-voltage contactor
- Integrated wiring and mount plates ensure perfect fit

FULL-SIZE WINCHES

POLARIS PRO -

- A. POLARIS[®] PRO HD 4500 LB. WINCH Versatility, power and unmatched reliability. This new deluxe winch delivers the same power as the Polaris" HD 4500 LB. Winch with several premium features for added convenience. Proven, reliable 4,500-lb. (2.04 kg) rated pull
- Powerful, reliable 1.5-hp permanent magnet motor Auto-Stop technology stops winch at end of pull/lift to
- prevent stress on driveline components
- Winch stops when Auto-Stop Collar on rope contacts fairlead
- Auto-Stop prevents overlifting of plows, over-retrieving of rope on pulls
- Cut steel gears provide improved driveline durability
- Steel spool handles extreme winch loads
- Near-silent free spool operation 40% quieter
- Polished, corrosion-resistant aluminum hawse fairlead
- High-quality sealed motor and drivetrain Low-voltage contactor for increased range of winch operation
- 50' (15.2 m) of strong synthetic rope with superior flexibility and wear resistance 2879141

XP 900 MY13



B. POLARIS[®] HD 4500 LB. WINCH

This powerful winch is built to handle any heavy-duty task. It's a tough 1.5 HP workhorse with 4,500 lbs. (2,041.2 kg) of pulling power and is wired specifically for Polaris® RANGER® vehicles.

- Proven, reliable 4,500-lb. (2.04 kg) rated pull
- Powerful, reliable 1.5-hp permanent magnet motor
- 50' of high-quality steel 5.5mm cable
- Cut steel gears provide improved driveline durability
- Steel spool handles extreme winch loads
- Near-silent free spool operation 40% quieter
- High-quality sealed motor and drivetrain
- Low voltage contactor for increased range of winch operation
- Integrated wiring and mount plates for perfect fit on Polaris" RANGER"
- Includes wired remote and socket, roller fairlead, hook and strap
- Available in bumper-integrated or multi-mount options

POLARIS[®] HD 4500 LB. WINCH 2879337 **XP 900** MY 13





CREW MY 10-13. Diesel CREW MY 12-13 2005-09 HD INTEGRATED

Mounts behind the stock or accessory bumpers, includes mounting hardware and wiring.

4500 LB. WINCH 2878783 4x4 MY 05-08, XP, CREW MY 08-09, 6x6 MY 05-09, 2x4 MY 09





MULTI-MOUNT:



The convenient Multi-Mount option allows for front or rear receiver mounting. A hand-held remote and aircraft quality cable allow for safe and secure operation. Requires Front Receiver Hitch Kit 2877040 (Shown on pg. 46).

POLARIS[®] HD 4500 LB. WINCH 2879142 **XP 900** MY 13

POLARIS[®] HD 4500 LB. WINCH 2878782

XP 800. HD MY 09-13. 6x6 MY 10-13. 500 EFI MY 09-10, Diesel MY 11-13, CREW MY 10-13. Diesel CREW MY 12-13 *6x6 MY 10-13 & CREW MY 10-13 require 2877978

POLARIS[®] MULTI-MOUNT CREW/ 6X6 CABLE KIT 2877978 6x6 MY 05-09, CREW MY 08-09, CREW, 6x6 MY 10-13

45

EV / EV LSV PG. 74

FIRE + RESCUE PG. 75

ſ

Ш

۵

Z

1

ſ

FULL-SIZE WINCHES



A. WARN[®] PROVANTAGE 4500 WINCH

This reliable winch delivers an impressive 4,500 lb. pulling capacity and offers improved performance and durability with its all-metal driveline, sealed motor and corrosion-resistant finish. 4,500 lb. of pulling power

- Durable black powder-coated finish for improved corrosion resistance
- Corded remote
- 50 ft. of aircraft-quality cable
- Lifetime mechanical and 3-year electrical warranty

INTEGRATED MOUNT:



Mounts behind the stock or accessory bumpers, includes mounting hardware and wiring

B. POLARIS[®] PRO HD WINCH UPGRADE KIT

Corrosion-free, polished aluminum hawse fairlead

2879149

2879148 WINCH FITMENT 4500 lb

WINCH FITMENT 3500 lb.

🚦 Requires use of synthetic winch rope

Requires purchase of 2879187 Synthetic Winch Rope

Winch stops when Auto-Stop Collar on rope contacts fairlead

Auto-Stop prevents overlifting of plows, over-retrieving on pulls

Upgrade your existing Polaris" HD Winch with the premium features of a PRO HD.

Auto-Stop technology stops winch to eliminate stress on driveline components

WARN^{®†} PROVANTAGE 4500 WINCH 2879274 XP 900 MY13

WARN[®] 40 RT WINCH 2877401 **XP 800, HD** MY 09-13, **6x6** MY 10-13, 500 EFI MY 09-10, Diesel MY 11-13, CREW MY 10-13, Diesel CREW MY 12-13

2005-08 WARN[®] 4.0 WINCH 2876667 4x4, XP 800, 6x6 MY 05-08, CREW MY 08-09, 6x6 MY 05-09, 2x4 MY 09

В



The convenient Multi-Mount option allows for front or rear receiver mounting. A handheld remote and aircraft quality cable allow for safe and secure operation. Requires Front Receiver Hitch Kit 2877040.

WARN^{®†} MULTI-MOUNT **PROVANTAGE 4500 WINCH** 2879275 **XP 900** MY13

WARN[®] 40 RT WINCH

2876668 4x4, XP 800, HD MY 09-13, 4x4, XP MY 05-08, CREW 6x6 MY 10-13 *CREW, 6x6 MY 10-13 requires 2877977

C

WARN[®] MULTI-MOUNT CREW/ 6X6 CABLE KIT 2877977 6x6. MY 05-09. CREW MY 08-09. CREW, 6x6 MY 10-13

NEW





F. SYNTHETIC WINCH ROPE ■ 50' (15.2 m) of strong synthetic rope with superior flexibility and wear resistance Maximum strength-to-weight ratio Stronger than wire rope, and it floats Superior flex and wear resistance 2879187

C. POWER CONTROLLER

2879227

Control your winch directly from the shift knob

 Ideal for plowing; puts plow controls in your shifting hand

Can be used with any Polaris[®] winch

WINCH FITMENT 4500 lb.

2875791 WINCH FITMENT 3500 lb

G. POLARIS[®] WINCH CONTACTOR 4013465 WINCH FITMENT 2500 lb., 3500 lb., 4500 lb.

H. POLARIS[®] WINCH 50' STEEL CABLE 2878889 WINCH FITMENT 4500 lb





DOWNLOAD OUR FREE **POLARIS**® ACCESSORIES CATALOG APP. wse for all the latest Polaris" accessories, videos and links.



WINCHES AND PLOWS GO TOGETHER

The muscle to plow. Versatile Polaris® winches can be used to raise and lower plow blades. Choose the winch that meets your pulling and plowing needs. See page 48-53 for plows.

1

FULL-SIZE PLOWS

GLACIER[®] PRO PLOW SYSTEM

For heavy-duty plowing, call in the PRO - the Glacier® PRO Plow System. It is engineered and built to tackle your biggest, most demanding jobs. Its modular design gives you the choice of using a winch or hydraulic blade lift, and a choice of manual or hydraulic blade angling. Polaris®-exclusive Lock & Ride® technology makes it easy to install or remove the heavy-duty 72" steel plow blade, which has an 18" blade lift height.

GLACIER[®] PRO PLOW

- Heavy-duty cast steel frame for maximum durability
- Lock & Ride[®] for easy blade installation and removal
- 72" wide by 20" tall heavy-duty blade
- Low-maintenance, self-contained electric over hydraulic cylinders
- Modular design lets you choose: Hydraulic or Winch Lift
- Choice of blade angle control: Hydraulic or Manual Angle
- Lift and angle adjustments can be made from the driver's seat
- Manual angle with shear pin design protects plow in high-impact contact
- Manual angle adjustment is easily accessible, prevents digging into snow to change angle
- Auto-retracting kick stand folds in as you drive away

GLACIER[®] PRO PLOW SYSTEM, DESIGNED FOR EXTREME SNOW REMOVAL

CONVENIENCE: Control blade lift and angle without leaving the cab.

INSTALL IN ACCESSORIZE IN SECONDS. THE FASTEST IN THE INDUSTRY.

MODULAR DESIGN: Choose from winch or hydraulic lift systems and manual or hydraulic angle systems.

CAPACITY: 72" wide by 20" tall heavy-duty blade for large-scale snow removal.

NEW

18" lift height





SELECT A FRAME

SELECT A MOUNT

1 - SELECT A MOUNT

GLACIER[®] PRO PLOW

MOUNT PLATE

2879106

2879105

Full-Size Only

XP 900 MY 13

CHOOSE BETWEEN WINCH OR HYDRAULIC LIFT METHODS, AND ADD HYDRAULIC ANGLING SYSTEM

I Glacier[®] Pro does not work with Pre-Runner Bumper or Prospector Tracks

DESIGN YOUR PLOW

2 - SELECT A FRAME

GLACIER[®] PRO PLOW PUSH FRAME 2879103

2879220 POLARIS[®] HD PRO

ADD AN ANGLE SYSTEM:

SYSTEM 2879224

Hydraulic Lift and Angle Systems



CONFIGURE YOUR PLOW

CHOOSE A LIFT METHOD: GLACIER[®] PRO PLOW HYDRAULIC LIFT SYSTEM

4500 LB. WINCH See pages 45-47 for additional winch options

GLACIER[®] PRO PLOW HYDRAULIC ANGLE

*Power Controller 2879227 required with



GLACIER[®] PRO PLOW 72" BLADE 2879104



5 - ADD ACCESSORIES

POWER CONTROLLER 2879227

*Power Controller required with Hydraulic Lift 2879220 and Anale Systems 2879224

Ľ Ш **DN**

4

ſ

AUDIO Pg. 65

COMFORT / ELECTRONICS PG. 66-69

WHEELS & TIRES PG. 70-71

TRACKS PG. 72-73

EV / EV LSV PG. 74

FIRE + RESCUE



- 2878835 All RANGER Models MY 05-13
 - 50

LOCK & RIDE[®] PRO-FIT[®] PG. 04-17 FULL-SIZE CAB ENCLOSURE

> PRO-STEEL" PG. 18-19 STEEL PG. 20 POLY PG.21 CANVAS PG.22 CREW STEEL PG.23 CREW CANVAS PG. 2

2013

MID-SIZE CAB ENCLOSURES

STEEL PG. 25 POLY PG. 26 CANVAS PG.27 **CREW POLY** PG. 28 CREW CANVAS PG. 29

CAB ACCESSORIES PG. 32-33

WINDSHIELDS PG. 34-38

ROOFS PG. 38-40

REAR PANELS PG. 41-43

WINCHES PG. 44-47

PLOWS PG. 48-53

LIFT + CARRY PG. 53

STORAGE / HUNTING PG. 54-58

BUMPERS / GUARDS PG. 59-61

LIGHTING PG. 62-64

AUDIO PG. 65

COMFORT / Electronics PG. 66-69

WHEELS & TIRES PG. 70-71

TRACKS PG. 72-73

EV / EV LSV PG. 74

FIRE + RESCUE PG. 75

> NG 1 ſ



DOWNLOAD OUR FREE POLARIS[®] ACCESSORIES CATALOG APP. owse for all the latest Polaris" accessories, videos and links

MID-SIZE PLOWS

GLACIER II[®] PLOW SYSTEM

SELECT A LIFT METHOD

Versatility and ease of operation. This plow system can tackle a wide variety of jobs using any of several available plow blades. Choose the blade that's right for your jobs. Install or remove the blade in seconds - without tools - using Polaris®-exclusive Lock & Ride® technology.

MID

FITMENT 800 EFI MY 13, 400, EV MY 10-13, 500, 500 CREW, LSV MY 11-13

GLACIER II[®] **PLOW**

This Glacier II[®] Plow can be attached or removed in less than a minute using Lock & Ride[®] technology. Attach it quickly and easily - without tools - and start plowing.

Lock & Ride technology: Install or remove the plow blade quickly and easily - without tools

- Reinforced plow frame and pivot box for 40% increased strength
- A versatile plow system with outstanding range of motion
- Mounting plates are engineered specifically for Polaris[®] RANGER[®] models
- Choose from several blades for snow plowing or versatile snow/dirt capabilities

CHOOSE THE RIGHT BLADE Select the plow blade that's right for the way you plow. 66" SNO-GLIDE BLADE 17 BEST FOR NOVING AND PILING LARGE AMOUNTS OF SNOW 60", 52" SNOW BLADES

12' BEST FOR G SNOW FROM LONG DRIVEWAYS TWO-WAY BLADE 18 BEST FOR WING SNOW, DIRT OR GRAVEL TO EITHER SIDE OF A DRIVEWAY

SELECT A FRAME SELECT A MOUNT Plow system does not work with tracks

FRONT SPRING PRE-LOAD ADJUSTERS 2876463 \$79.99 US **400, EV** MY 10-13, **500, 500 CREW, LSV** MY 11-13

DESIGN YOUR PLOW

SELECT A MOUNT

Our mount plates are designed exclusively for RANGER[®] models, not a "generic fit" design like our competitors.

GLACIER II° MID-SIZE PLOW MOUNT Easily installed with 6 bolts

 Includes mounting hardware 2878835

800 EFI MY 13, 400, EV MY 10-13, 500, 500 CREW, LSV MY 11-13

2 - SELECT A FRAME

Lock & Ride[®] - easy on/off.

GLACIER II[®] MID-SIZE PLOW FRAME 2878822 400, EV MY 10-13, 500, 500 CREW, LSV MY 11-13

POLARIS[®] PRO HD 4500 LB. WINCH

Select A LIFT METHOD

SEE PAGE 47 POLARIS' HD 3500 LB. WINCH

WARN" RT 3.0 WINCH SEE PAGE 47

SEE PAGE 47

4 - SELECT A BLADE

Choose a Polaris[®] winch or Polaris[®] Warn[®] winch. Select the plow blade that's right for the way you plow.

> 66" SNO GLIDE BLADE 2878686

60" RAZOR BLADE®

2875370

60" SNOW BLADE 2876626



SNO-GLIDE POLY BLADE **INCREASE PLOWING PERFORMANCE. REDUCE IMPACT.**

This innovative 66" (167.6 cm) snow blade flexes and absorbs impact to minimize stress on the vehicle while plowing. Ideal for residential use where moving and piling large amounts of snow is required, the scooped blade pushes snow forward rather than deflecting it to the side.

- Poly blade flexes and returns to shape as opposed to bending with traditional steel blades
- 66" (167.6 cm) width clears wide pack of snow easily
- Scooped design holds and pushes more snow improving snow removal efficiency
- Flexible design reduces plow blade chatter for quieter operation
- Blade won't rust, scratch or corrode
- For snow plowing only



SNO-GLIDE SERVICE PARTS

	CENTER WEAR BAR	OUTER WEAR BARS
	2204623	(SOLD AS A SET)
\bigcap		2204625
	REAR STEEL SUPPORT	
\smile	2204624	SNO-GLIDE SKID SHOES (SOLD AS A SET)
		2873423

Features our high-gloss corrosion-resistant SmartShield" Paint Finish

> An extra large 3.5 cubic ft., 500 lbs. (226.8 kg)capacity bucket, ensures riders will be able to move all their cargo in one trip

> > UNDEL YEAR 2010 AND PRIOR SHOWN WITHOUT SIDE NETS

To ensure long life, we've constructed this bucket of high strength 4-gauge steel

A. THE BOSS[®] LIFT & CARRY LIFT SYSTEM

- SmartHitch2^{*} Multi-Tool Interface and Vehicle Attachment System provide quick tool change-out
- SmartShield^{**} Paint Finish to protect against corrosion
- High-performance fully enclosed hydraulics package allows the rider to perform all functions from within the cab

2877047 RANGER HD & EPS Models MY 09-13

FULL-SIZE

LIFT & CARR\

*Does not work with accessory brushguards, bumpers or tracks.

B. THE BOSS[®] LIFT & CARRY DUMP BUCKET

- Carries and dumps fill dirt, landscaping rocks, wood, mulch, and debris
- 500 lb. (226.8 kg) lift capacity allows you to move some serious earth
- Corrosion resistant finish keeps it looking new for years to come 2877050

RANGER HD & EPS Models (Requires 2877047 - Lift System) MY 09-13

*Does not work with accessory brushguards, bumpers or tracks.

C. THE BOSS[®] LIFT & CARRY[®] BRUSH GRAPPLE

- Picks up and hauls brush, thatch, logs, fence posts, straw and hay
- Hydraulic system holds grappled material
- Carries up to 500 lbs. (226.8 kg)

2877049

RANGER HD & EPS Models (Requires 2877047 - Lift System) MY 09-13

Double-acting cylinder on

grapple arm provides superior hydraulic grappling power

Grapple made of 3/16" (0.5 cm)

Grade 80 Plate high-strength

steel to ensure long life

*Does not work with accessory brushguards, bumpers or tracks.



UMODEL YEAR 2010 AND PRIOR

SHOWN WITHOUT SIDE NETS





STORAGE / HUNTIN Pg. 54-58

BUMPERS / GUARDS PG. 59-61

LIGHTING PG. 62-64

WHEELS & TIRES

TRACKS PG. 72-73

ev / ev lsv Pg. 74

FIRE + RESCUE PG 75

> Ĩ Ш ۵ Z 1 ſ



LOCK S RIDE" PRO-FIT" PG. 04-11

FULL-SIZE CAB ENCLOSURE

PRO-STEEL" PG. 18-19 STEEL PG. 20 POLY PG. 21 CANVAS PG.22 CREW STEEL PG.23 CREW CANVAS PG. 2

MID-SIZE CAB ENCLOSURES

STEEL PG. 25

POLY PG. 26

PG. 29

CANVAS PG.27

CREW POLY PG. 28 CREW CANVAS

CAB ACCESSORIES PG. 32-33

WINDSHIELDS PG. 34-38

FULL

ROOFS PG. 38-40

REAR PANELS PG. 41-43

WINCHES PG. 44-47

PLOWS PG. 48-53

LIFT + CARRY PG. 53

AUDIO PG. 65

COMFORT / ELECTRONICS PG. 66-69

A. LOCK & RIDE[®] CARGO BOX Keep your tools safe and secure with

FULL FULL MID

- a cargo box Lock & Ride": Install/Remove the box in seconds without tools
- Oversized hinged lid provides full, easy access to cargo
- Durable polyethylene construction
- Sold as single Cargo Box, Full-Size RANGER[®] bed allows for up to four Cargo Boxes
- 2879230

XP 900 MY 13

2877033

All Full-Size RANGER models MY 05-13 800 EFI MY 13, **400, EV** MY 10-13, **500, 500 CREW, LSV** MY 11-13



B. LOCK & RIDE® **BED EXTENDER/DIVIDER**



Versatile use to extend or divide the cargo box

■ Lock & Ride": Install/Remove the box in seconds without tools

- Installs in any location in the box
- Multiple tie-down points available to secure cargo

2879117 All Full-Size RANGER Models MY 05-13



C. LOCK & RIDE[®] HEADACHE RACK WITH TOOL HOLDERS

- Protects riders from cargo shifting in the rear box
- Secures up to 6 hand tools
- Lock & Ride*: Install/Remove the box in seconds without tools
- Mesh construction to allow airflow through the cab

2879121 XP 900 MY 13



XP 900

STORAGE / HUNTING

Got 15 seconds? Several durable, versatile storage containers and racks install that quickly – no tools needed – using Polaris-exclusive Lock & Ride" technology. Install a cargo box, tool rack or gun scabbards and ride.

- - 14

BANGER



STORAGE / Hunting

A. LOCK & RIDE" TOOL RACK" Lock & Ride*: Installs quickly and easily

- without tools Securely holds up to 6 long-handle tools
- Keeps cargo box open for large and bulky cargo
- Durable black wrinkle finish with a rust resistant powder coat

FULL FULL MID MID CREW

2877039 All RANGER Models MY 05-13

* Will not fit with XP 900.



B. LOCK & RIDE[®] TALL MOUNTABLE

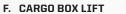
- DRY STORAGE BOX Easy and secure installation in cargo box keeps gear secure and protected
- Tough, durable, injection molded box construction
- Marine-grade gasket for secure, waterproof lid seal
- Keeps valuables and compact electronics safe and dry

ALL

A

- Multiple mounting locations
- 6.94"(w) x 3.28"(h) x 2.49"(d)

2879342 All RANGER Models MY 05-13



- Heavy-duty actuator raises/lowers cargo box
- All mounts are integrated into the chassis, for easy installation
- Dump dirt, sand or mulch at the flip of a switch
- Includes all hardware and a dash-mounted switch
- Box does not work with dual battery kit (2876535) for MY 05-08 RANGER*

2879199

XP 900 MY 13

2877054 2x4. 4x4. XP MY 05-08. 4x4. XP. HD. CREW MY 09-13. Diesel MY 11-13. Diesel CREW MY 12-13, RANGER 400/500 MY 10-13 * Will not work on early build MY 10 Full-size RANGER®, built prior to Feb. 2010

2875184 6x6 MY 05-10

2878266 6X6 RED LITET

6x6 MY 11-13 2878265

800 EFI MY 13, RANGER EV MY 12-13

Requires Battery Connection Cable 2879388 with RANGER XP* 900 or prior stallation of winch or stereo kit

Requires Auxiliary Battery Kit 2879031

G. 2" RECEIVER HITCH Adds capability to pull standard trailers Made of strong, corrosion-resistant steel Includes draw pin

- 2875320 All RANGER Models MY 05-13

F



C. LOCK & RIDE[®] MOUNTABLE DRY STORAGE BOX

- Easy and secure installation; convenient carrying strap
- Tough, durable, injection molded box construction
- Marine-grade gasket for secure, waterproof lid seal Keeps valuables and small electronics safe and dry
- Multiple mounting locations
- 3.41"(w) x 6.00"(h) x 1.19"(d)
- 2879185

All RANGER Models MY 05-13

56



- D. LOCK & RIDE® FULL CHAINSAW MOUNT
- Lock & Ride[®]: Installs quickly and easily without tools

FULL M

- Secures chainsaw to the outside bedwall
- Keeps chainsaw always within reach

Maximizes bed space for other cargo

2875180 All Full-Size RANGER models MY 05-13 800 EFI MY 13.

400, EV MY 10-13, 500, 500 CREW, LSV MY 11-13



CARGO BOX[°]

RANGER

- Lock & Ride": Installs quickly and easily without tools

4x4, XP 800, HD, CREW, 6x6 MY 05-13, CREW MY 08-13, 2x4, 4x4, XP MY 05-08, 6x6 MY 05-09

* Will not fit with XP 900.



H. LOCK & RIDE[®] CARGO BOX DIVIDER

- Lock & Ride: Installs quickly and easily without tools Divides the box into a front chamber and a rear chamber
- for carrying different materials
- Polycarbonate with rugged steel frame ■ Great for securing ballast weights for Lift & Carry

2875057

All Full-Size RANGER models MY 05-13 800 EFI MY 13, 400, EV MY 10-13, 500, 500 CREW, LSV MY 11-13

ALL

VEHICLE FITMENT KEY

XP 900



FULL FULL CREW






- E. LOCK & RIDE®
- Stores and protects cargo from dust, dirt and rain
- Features large, 16 gal. (60.6 L) storage capacity
- Lockable lid has full gasket for a tight seal
- RANGER* bed holds two cargo boxes

2875056







LIFT + CARRY

STORAGE / HUNTING PG. 54-58

BUMPERS / GUARDS PG. 59-61

LIGHTING PG. 62-64

AUDIO PG.65

COMFORT / Electronics PG. 66-69

WHEELS & TIRES PG. 70-71

TRACKS PG. 72-73

EV / EV LSV

FIRE + RESCUE

נ Ш RANG



I. LOCK & RIDE[®] BED WALL EXTENSIONS'

- Lock & Ride: Installs quickly and easily without tools
- Creates higher side walls, increasing box volume
- Keeps large and bulky cargo secure while riding off-road
- Steel construction, with hinged rear door

2877905

4x4, XP, HD, CREW MY 09-13, 2x4, 4x4, XP MY 05-08, CREW, MY 08-09 Diesel MY 11-13, Diesel CREW MY 12-13

FULL FULL-SIZE CREW MODELS

ALL ALL RANGER

FULL FULL CREW

STORAGE / HUNTING

A. LOCK & RIDE DUAL GUN BOOT MOUNT II



- Securely holds two gun boots (sold separately)
- Tubular metal crossbar for strength and durability
- Durable black wrinkle finish with a rust resistant powder coat
- Mounted high to accommodate dog kennels (not included)

2877036

All Full-Size RANGER models MY 05-13



B. LOCK & RIDE DUAL GUN BOOT MOUNT

- Lock & Ride": Installs quickly and easily without tools
- Attaches to top of cargo box
- Durable black wrinkle finish with a rust resistant powder coat

SP FULL FULL CREW

> XP ALL 900

MID CREW

Holds two gun boots (sold separately)
 2876148-458

All Full-Size RANGER models MY 05-13

C



D

Durable matte black finish

BUMPERS / GUARDS

for maximum corrosion and ______

REAR BRUSHGUARD

E. XP 900 BRUSHGUARDS

BUMPERS / GUARDS

- Outstanding strength and protection
- Protects headlights and taillights, front and rear bodywork
- Durable matte black finish, rugged styling
- Integrated mounting holes for easy installation of lights

FRONT BRUSHGUARD

Protects grille with extra-wide vertical bars
2878839
XP 900 MY13

REAR BRUSHGUARD 2878840 XP 900 MY 13



C. KOLPIN[®] GUN BOOT IV Securely protects and holds firearm

- Works with shotgun or rifle
- Padded interior, dust-proof, water-resistant

2872677 BLACK

All RANGER Models

- 2872677-419 MOSSY OAK BREAK-UP All Ranger Models
- D. MID-SIZE LOCK & RIDE[®] GUN BOOT MOUNT
 - Holds two gun scabbards (sold separately)
- Lock & Ride* technology for easy on/off

2877709 400, EV MY 10-13, **500, 500 CREW, LSV MY** 11-13



2013

LOCK & RIDE" PRO-FIT" PG. 04-17

*

FULL-SIZE CAB ENCLOSURES

PRO-STEEL" PG. 18-19 STEEL PG. 20 POLY PG. 21 CANVAS PG. 22 CREW STEEL PG. 23 CREW CANVAS PG. 24

MID-SIZE CAB ENCLOSURES

STEEL PG. 25 **POLY** PG. 26 **CANVAS** PG. 27 **CREW POLY** PG. 28 **CREW CANVAS** PG. 29

CAB ACCESSORIES PG. 32-33

WINDSHIELDS PG. 34-38

ROOFS PG. 38-40

REAR PANELS PG. 41-43

WINCHES PG. 44-47

PLOWS PG. 48-53

LIFT + CARRY PG. 53

STORAGE / HUNTING PG. 54-58

BUMPERS / GUARDS PG. 59-61

> **LIGHTING** PG. 62-64

AUDIO PG.65

COMFORT / ELECTRONICS PG. 66-69

WHEELS & TIRES PG. 70-71

TRACKS PG. 72-73

ev / ev lsv Pg. 74

FIRE + RESCUE PG. 75

RANGER

The best way to protect your *RANGER*° is with super-tough Polaris° bumpers and guards. They're engineered for easy, secure installation and protect lights, bodywork and suspensions.



Mounting points for _____ auxiliary lighting.

Е

FRONT BRUSHGUARD

Integrated into the stock front bumper for seamless styling.

59



B. REAR BRUSHGUARD

- Provides rear of vehicle with reliable protection on the trail
- Formed steel construction to provide superior strength
- Durable black wrinkle powder coat finish for maximum corrosion and scratch resistance

L FULL CREW

Integrated mounting points for easy installation 2877340-521

XP 800, HD MY 09-13, 500 EFI MY 09-10, Diesel MY 11-13, CREW, 6x6 MY 10-13

C. FRONT BRUSHGUARD

- Durable tube steel and plate construction Provides protection to front bodywork and headlights
- Integrates into the stock front bumper for seamless styling
- Durable black wrinkle powder coat finish for maximum corrosion and scratch resistance
- Mounting points for auxiliary lighting
- Integrated mounting points for easy installation
- 2877822-521

XP 800, HD MY 09-13, 500 EFI MY 09-10, Diesel MY 11-13, CREW, 6x6 MY 10-13





н

E. XP 900 NERF BARS

2878843

XP 900 MY13

Durable, stamped plate steel construction

Durable black wrinkle powder-coated finish

Provides additional protection to the side of vehicle

Integrated mounting locations for easy installation

Integrated boot scraper helps keep interior clean





900 FULL FULL CREW

F. NERF BARS

2877341-521

Diesel MY 11-13

2874454-418

2x4, 4x4, XP MY 05-08

300

WINDSHIELDS PG. 34-38

ROOFS PG. 38-40

REAR PANELS PG 41-43

WINCHES PG. 44-47

PLOWS PG. 48-53

LIFT + CARRY PG. 53

STORAGE / HUNTING PG. 54-58

UMPERS / GUARDS G. 59-61

LIGHTING PG. 62-64

CREW

FULL FULL CREW

AUDIO PG. 65

COMFORT / ELECTRONICS PG. 66-69

WHEELS & TIRES PG. 70-71

TRACKS PG. 72-73

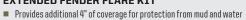
EV / EV LSV PG. 74


FIRE + RESCUE

ANGI ſ



H. EXTENDED FENDER FLARE KIT







2877027-067 XP 800, HD MY09-13, CREW MY10-13, 4x4 MY 05-10, Diesel MY 11-13

I MODEL YEAR 2010 AND PRIOR SHOWN WITHOUT SIDE NETS

*

DOWNLOAD OUR FREE POLARIS[®] ACCESSORIES CATALOG APP. owse for all the latest Polaris" accessories, videos and links



LIGHTING

A. 27" DUAL STACK LED LIGHT BAR

- 48, 5-watt LEDs produce 21,260 lumens
- 12 times more lighting output than stock LED headlights
- Side flood lens provides wider lighting periphery
- Fully adjustable billet mounting hardware
- High quality harness and switches

2879205

All RANGER Models MY 05-13

Requires Battery Connection Cable 2879388 with RANGER XP' 900 or prior installation of winch or stereo kit

B. 27" LED LIGHT BAR

- 21. 3-watt LEDs produce 4.850 lumens
- 3 times more lighting output than stock LED headlights Weather proof connectors with plug-n-play harness and switch
- Extruded 6061 aluminum housing, with stainless steel hardware and two billet clamps
- Includes custom lens spotlight/floodlight combination
- 2878713

All RANGER Models MY 05-13

Requires Battery Connection Cable 2879388 with RANGER XP' 900 or prior installation of winch or stereo kit

C. 12" LED LIGHT BAR

9, 5-watt LED's produce 2,100 lumens



- Provides 1.5 times more light than the stock headlights
- Weather proof connectors with plug-n-play harness
- Extruded 6061 aluminum housing, with stainless steel hardware
- Includes custom lens spotlight/floodlight combination

2878714

All RANGER Models MY 05-13

👖 Requires Battery Connection Cable 2879388 with RANGER XP' 900 or prior installation of winch or stereo kit

D. 4 LIGHT LED BAR



- Has four 5-watt LEDs and stylish durable cast-aluminum housing
- Requires lighting harness (sold separately)

2878202 All RANGER Models MY 05-13

👖 Requires Battery Connection Cable 2879388 with RANGER XP' 900 or prior installation of winch or stereo kit

E. 2" LED LIGHT

- Max output of 900 lumens Weather proof connectors with plug-n-play harness

- 2878715
- All RANGER Models MY 05-13
- 🚦 Requires Battery Connection Cable 2879388 with RANGER XP' 900

DUAL LIGHT HARNESS

- Required for installation of 2" LED light
- Connections for 2 LED Lights

2878770

F. PIAA" 35 WATT LIGHT

- 4" (10.2" cm) lens with 35 W halogen bulb
- Durable black housing, custom PIAA[®] grille
- Sold individually

2876684 All RANGER Models MY 05-13

👖 Requires Battery Connection Cable 2879388 with RANGER XP° 900 or prior installation of winch or stereo kit

G. RALLY LIGHTS

Sold individually



2877335 All RANGER Models MY 05-13 👖 Requires Battery Connection Cable 2879388 with RANGER XP" 900 or prior installation of winch or stereo kit

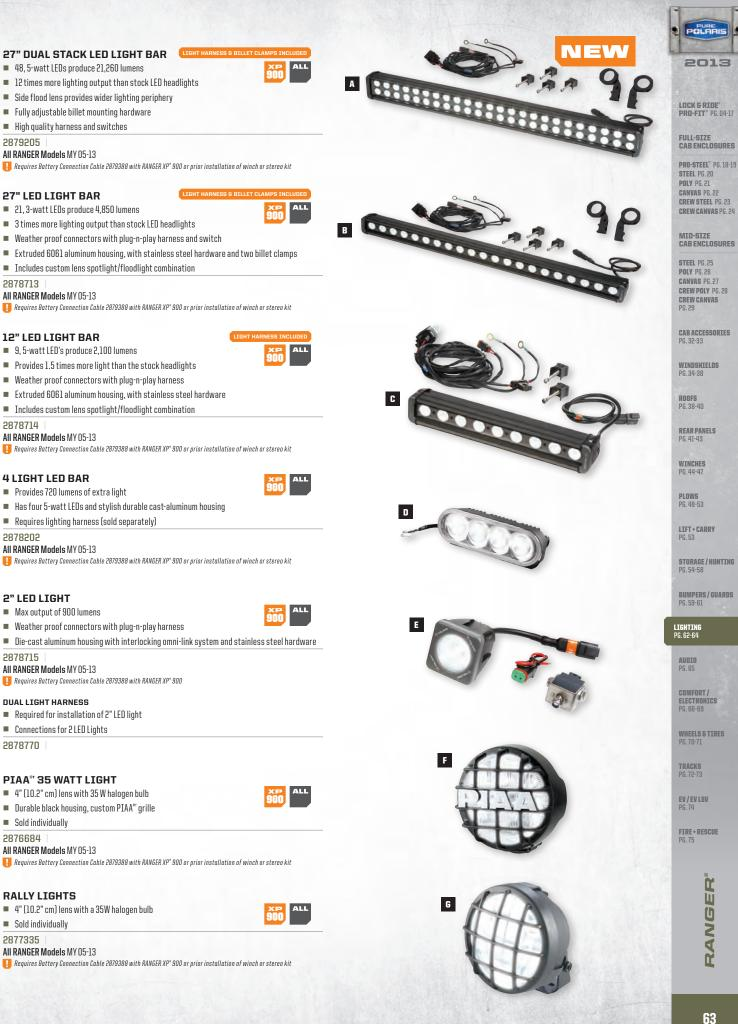
LIGHTING

Easy-to-install auxiliary lighting helps you see the path ahead, provides light for work and adds extra off-road style. Add some safety, style and convenience and light up the night.

LIGHTS: WHERE TO MOUNT THEM AND WHAT YOU'LL NEED

Auxiliary lighting is most commonly installed atop the vehicle frame or on a front brushguard. All Polaris' brushguards come with pre-drilled holes for light installation. Choose your lighting, then choose the right lighting harness for your preferred mounting location.

	27" DUAL STACK LED LIGHT BAR		27" LED L	IGHT BAR	12" LED L	IGHT BAR	4 LIGHT	LED BAR	2" LED	LIGHT	PIAA [®] 35 I	NATT LIGHT	RALLY	'LIGHT	LIGHTED I	WHIP FLAG
MOUNTING LOCATION	Frame	Brushguard	Frame	Brushguard	Frame	Brushguard	Frame	Brushguard	Frame	Brushguard	Frame	Brushguard	Frame	Brushguard	Frame	Brushguard
HARNESS	Included	Included	Included	Included	Included	Included	2877910	2877910	2878770	2878770	2877910	2877910	2877910	2877910	Included	Included
RECOMMENDED CLAMP	Included	Included	Included	Included	2878798	Pre-drilled Holes	2858880	Pre-drilled Holes	2878798	Pre-drilled Holes	2878907	Pre-drilled Holes	2878907	Pre-drilled Holes	2878907	2878906





- 4" (10.2" cm) lens with a 35W halogen bulb





Ĩ

III

DN

1

ſ



	G.	DASH MOUNTED AUDIO KIT
		Create your personal soundtrack for your ride with this Dash-Mounted Audio Kit. It installs easi and securely, has a powerful amp and plays music from a variety of audio sources.
		Integrated, automotive-style mounting of head unit and speaker pods into dash
		 AM-FM tuner with external antenna for reliable reception
		Powerful 45-watt x 4 channel amplifier for premium-quality sound
iii.		 USB input to connect mp3 or other audio sources
114		Bluetooth ^{**} compatible for wireless streaming of music
ALC: NO		 Battery Connection Kit included
32		2879248 XP 900 MY 13
1.0		

H. RANGER[®] SSV[™] OVERHEAD SPEAKER SYSTEM

- Has a water-tight iPod*'/mp3 locker; charges iPod*'/mp3 during operation
- Includes FM radio with external antenna
- Includes two marine-grade speakers
- High output digital amp with low amp draw
- Convenient LED dome light
- Backlight display for easy operation in all conditions
- Oversized buttons for easy operation while wearing gloves
- Durable fiberglass housing for reliable performance
- 2878803

All RANGER models except XP 900

2878902

Fits only PRO-STEEL roof, for use with accessory roof track system

* Does not fit with roofs

* Does not fit with PRO-STEEL storage compartment

I. JENSEN[™] RADIO HEAD UNIT MSR2010

- Premium Jensen®t marine head unit has waterproof faceplate for reliable performance
- 4x40-watt output; Sirius^{®†}-ready
- Controls will operate iPod®† and similar mp3 players (iPod®† cable required; sold separately)
- Requires Radio Mount Kit (sold separately 2876970)
- Requires antenna for AM/FM 2876183 (sold separately)
- 2879382

XP 800, HD MY 09-13, 6x6 MY 10-13, 500 EFI MY 09-10, Diesel, CREW MY 11-13, 4x4, XP MY 05-08



J. JL AUDIO" MX650 6.5" SPEAKERS

- Marine-grade 6.5" (16.5 cm) woofers with 3/4" (15.2 cm) tweeter
- Synthetic fiber spider with progressive roll design
- DMA-optimized long-excursion design for enhanced output, bass extension and power
- UV-resistant polymer baskets
- Sold as pair
- 2878145

All RANGER full-size models



SP 900

- BILLET CLAMPS
- Sold as pairs
- 2878798





- Premium look and secure, reliable performance







XP ALL

- Sold individually
- 2858880
- ALL RANGER MODELS except XP 900

D. BILLET CLAMPS

Sold individually

2878907

2878906

Premium look and secure, reliable performance

1.75" ROLL CAGE BILLET CLAMP

ALL RANGER MODELS except XP 900

ALL RANGER MODELS except XP 900

1.5" BRUSHGUARD BILLET CLAMP







K. UNIVERSAL STEREO INSTALLATION KIT (NOT SHOWN) Under-dash mount kit for RANGER*

- Works with standard automotive receivers
- Includes wiring / hardware for easy installation

```
2876970
```

XP 900

XP 800, HD MY 09-13, 6x6 MY 10-13, 500 EFI MY 09-10, Diesel, CREW MY 11-13

L. KICK PANEL SPEAKER ENCLOSURES (NOT SHOWN) 2876971 XP 800. HD MY 09-13. 6x6 MY 10-13. 500 EFI MY 09-10. Diesel. CREW MY 11-13

M. AM/FM ANTENNA (NOT SHOWN) 2876183

POLARIS

LOCK & RIDE[®] PRO-FIT[®] PG. 04-17

FULL-SIZE CAB ENCLOSURES

PRO-STEEL" PG. 18-19 STEEL PG. 20 POLY PG. 21 CANVAS PG.22 CREW STEEL PG.23 CREW CANVAS PG. 2

MID-SIZE CAB ENCLOSURES

STEEL PG. 25 POLY PG. 26 CANVAS PG.27 **CREW POLY** PG. 28 CREW CANVAS PG. 29

CAB ACCESSORIES G. 32-33

WINDSHIELDS PG. 34-38

ROOFS PG. 38-40

REAR PANELS PG 41-43

WINCHES PG. 44-47

PLOWS PG. 48-53

LIFT + CARRY

STORAGE / HUNTING PG. 54-58

BUMPERS / GUARDS PG. 59-61

LIGHTING Pg. 62-64

AUDIO PG. 65

COMFORT / ELECTRONICS PG. 66-69

WHEELS & TIRES PG. 70-71

TRACKS PG. 72-73

EV / EV LSV PG. 74

FIRE + RESCUE PG. 75

NO 1 ſ



COMFORT / ELECTRONICS



COMFORT / ELECTRONICS

Make your *RANGER*[®] truly yours with accessories like a Lowrance[®] GPS, Chatterbox communications system or a set of premium shocks. It's your ride. Give it your personal style.



POLARIS[®] EXCLUSIVE HIGHLY DETAILED OFF-ROAD MAPPING

B. CHATTERBOX COMMUNICATION

- Enjoy 2-way, rider-to-rider communication with unlimited number of riders
- Powerful GMRS/FRS radio technology for maximum range of up to 5 miles
 - Hands-free operation voice-activated or push to talk
- Bluetooth[®] sync to phone or audio device for audio streaming or hands-free phone operation
- High capacity Li-ion battery for 8 hours of operation and 20 hours of standby
- Noise suppression microphone with high-fi stereo speakers for premium sound quality
- FM tuner with the capability of preset channels
- Integrates with full-face or open-faced helmets

2879180



IN VEHICLE COMMUNICATION



VEHICLE TO VEHICLE COMMUNICATION



BLUETOOTH[®] ENABLED TO ANSWER Calls or listen to music



- Know where you are with premium GPS
- Fully integrated custom dash mount for a clean look
- Marine grade technology to withstand rigors of harsh off-road environments
- 5" high-definition color display; eliminates sun glare
- Oversized controls for operation with gloves

Requires installation mount (sold separately)
 2879174

XP 900 MY13

LOWRANCE GPS MOUNT

2879176 | **XP 900** MY 13

SOUTHWEST REGION HD MAP CARD (NOT SHOWN) 2879424



NEW

В

1 Slin

A





LOCK & RIDE" PRO-FIT" PG. 04-17

2013

FULL-SIZE CAB ENCLOSURES

PRO-STEEL PG. 18-19 STEEL PG. 20 POLY PG. 21 CANVAS PG. 22 CREW STEEL PG. 23 CREW CANVAS PG. 24

MID-SIZE CAB ENCLOSURES

STEEL PG. 25 POLY PG. 26 CANVAS PG. 27 CREW POLY PG. 28 CREW CANVAS PG. 29

CAB ACCESSORIES PG. 32-33

WINDSHIELDS PG. 34-38

ROOFS PG. 38-40

REAR PANELS PG. 41-43

WINCHES PG. 44-47

PLOWS PG. 48-53

LIFT + CARRY PG. 53

STORAGE / HUNTING PG. 54-58

BUMPERS / GUARDS PG. 59-61

LIGHTING PG. 62-64

AUDIO PG.65

COMFORT / Electronics Pg. 66-69

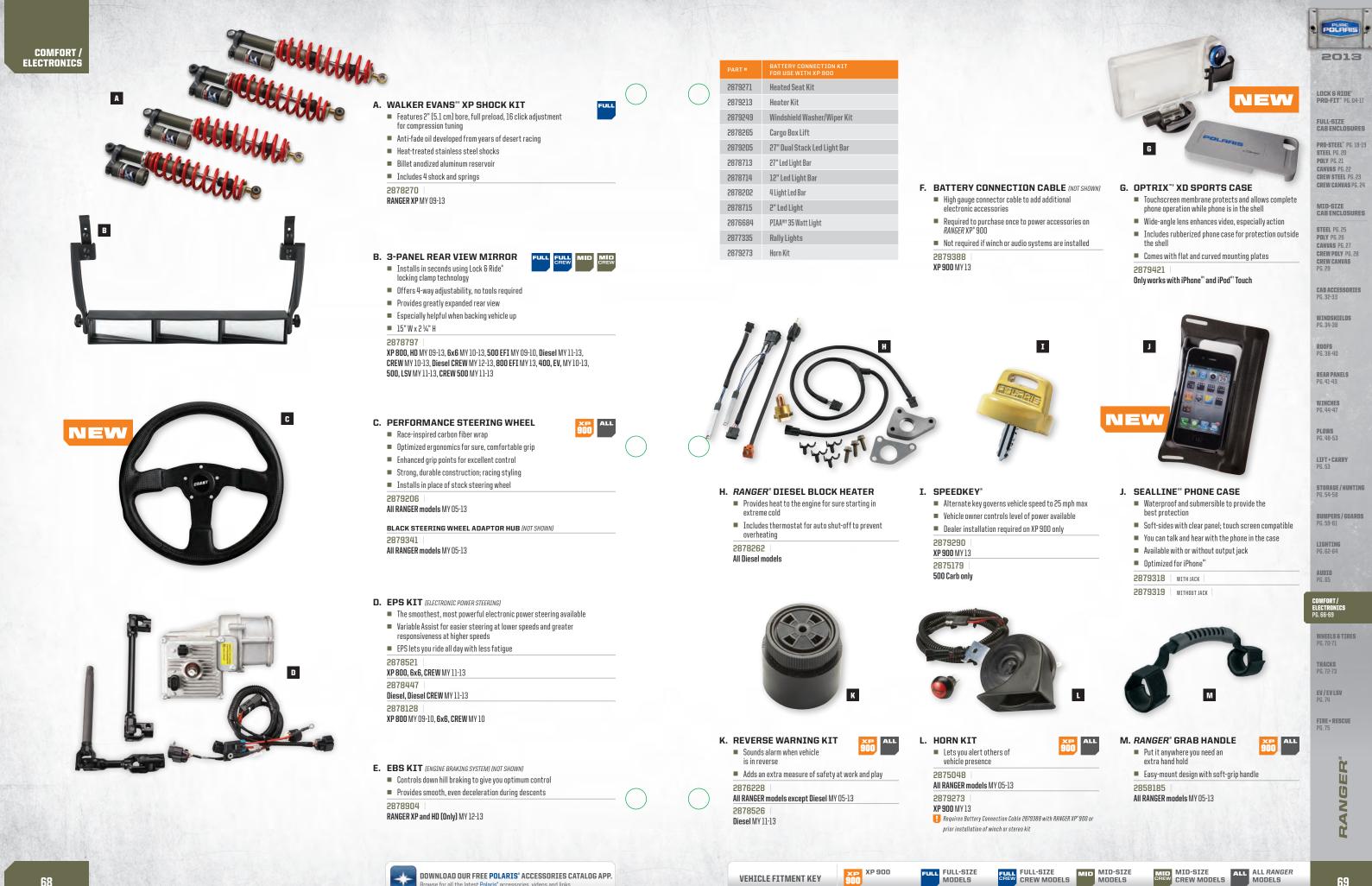
WHEELS & TIRES PG. 70-71

TRACKS PG. 72-73

ev / ev lsv Pg. 74

FIRE + RESCUE PG. 75

RANGER



DOWNLOAD OUR FREE **POLARIS**® ACCESSORIES CATALOG APP. wse for all the latest Polaris[®] accessories, videos and links.

VEHICLE FITMENT KEY

MODELS

CREW MODELS

MODELS

CREW MODELS

MODELS

WHEELS/ TIRES

WHEELS & TIRES

Custom style and peak performance. Mix and match the tires and custom wheels that suit your style. Wheels are available in multiple styles in three different finishes. Tires are available for varied riding styles, including mud and gravel.

CUSTOMIZE YOUR RIDE

WITH A TIRE AND WHEEL KIT



1 - CHOOSE YOUR WHEEL STYLE: Vader, WREC^{®*} or SIXr^{®*}. They're available with a variety of finishes, including the sporty Luster Finish.



2 - CHOO Choose you nee Extrem Maxxis



ORDER THE TIRE AND WHEEL KIT THAT BEST

SUITS YOUR STYLE AND THE WAY YOU RIDE



TIRES (SOLD INDIVIDUALLY)

Choose the tires that deliver the exact performance, durability and style you demand. Choose from the largest selection ever.



PRO COMP[®] EXTREME TRAX 14" SEDONA" RIPSAW 14"

These versatile 6-ply radial tires With its aggressive, 1-1/8" deep treads, this 6-ply radial deliver outstanding traction and handling on several surfaces, tire delivers outstanding including dirt, rocks, gravel and performance on extreme terrain. mud. They deliver great value It delivers excellent traction in with their ultra-strong, durable deep ruts and in mud.

sidewalls.

	construction											WINDSHIELDS
	FRONT	REAR		FRONT	REAR	FRONT	REAR	FRONT	REAR	FRONT	REAR	PG. 34-38
NS	26"x9"x14"	26"x11'		26"x9"x14"	26"x11"x14"	26"x9"x14"	26"x11"x14"	26"x10"x14"	26"x11"x14"	27"x9"x14"	27"x11"x14"	ROOFS PG. 38-40
No.	(66 x 22.7 x 35.6 c) 5414242	<u>mj</u> [66 x 27.9 54142	x 35.6 cm) 43	(66 x 22.7 x 35.6 cm) 5413344	(66 x 27.9 x 35.6 cm) 5413345	(66 x 22.7 x 35.6 cm) 2876905	(66 x 27.9 x 35.6 cm) 2876906	(66 x 25.4x 35.6 cm) 5414127	(66 x 27.9 x 35.6 cm) 5414120	(69 x 22.7 x 35.6 cm) 5414674	(69 x 27.9 x 35.6 cm) 5414675	REAR PANELS PG. 41-43
									/	/		WINCHES PG. 44-47
	TIRE AN	ID WHEEL	. KITS (2	FRONT/ 2 REAR WHEEL	S, 2 FRONT/ 2 REAR TIRI	ES - COME MOUNTED)	1					PLOWS PG. 48-53
							[LIFT + CARRY PG. 53
	2879293	1		2879292		2879294		2878295		2879389		STORAGE / HUNTING PG. 54-58
	2879297	1		2879296		2879298		2879299		2879390		BUMPERS / GUARDS PG. 59-61
	0070001					0070000				0070001		LIGHTING PG. 62-64
	<u>2879301</u>			2879300		2879302		2879303		2879391		AUDIO PG. 65
	2879305	i		2879304		2879306		2879307		2879392		COMFORT / Electronics
												PG. 66-69
	2878881			2878882		2878434		2878432		2879393		WHEELS & TIRES PG. 70-71
												TRACKS PG. 72-73
	<u>2878883</u>	}		<u>2878884</u>		<u>2878030</u>		2878435		<u>2879394</u>	h	EV / EV LSV PG. 74
	2878885	j		2878886		2878032		2878437		2879395		FIRE + RESCUE PG. 75
											maxim d	
1	СН	ROME CENT	TER CAP			FLAT BLACK	CENTER CAP	SA	E° LUG NUTS FOR A	ALUMINUM WHEE		Ľ
0	15	21509-410			() ° ° °	1521509-58	21		76754 SET OF 4			ANGE
	S- /								77409 SET OF 16			Ž
10									MM LUG NUT KITS			4
									79332 SET OF 16 W. 79331 SET OF 4 - NI	A CONTRACT OF A CONTRACT		Ľ
								AT ANY				

WHEELS (SOLD INDIVIDUALLY)

All of these wheels are premium quality for a sturdy precision fit and reliable performance on all types of terrain. Developed and tested by Polaris[®] engineers for proper fitment and to meet your riding style. Available in three finishes:

LUSTER

Bright finish of chrome but with the durability and easy maintenance of a powder-coated wheel.

FLAT

All business and stealthy style with a flat finish that cleans up easily.

MACHINED

A great performance look that is easy to maintain.

FITMENT XP 900 MY 13, XP 800, HD MY 09-13, 6x6 MY 10-13, 500 EFI MY 09-10, CREW MY 10-13, Diesel MY 11-13

v					construction.									
Lug nuts a included v wheels an the lug nu	are NOT vith custom Id tires. Order Its specified	4 RECEIVE YOUR KIT READY TO RIDE: Tires and wheels come pre-mounted together from Polaris [®] ready to ride.		DIMENSIONS PART Nº-	FRONT 26"x9"x14" (66 x 22.7 x 35.6 cm) 5414242	REAR 26"x11"x14" (66x27.9x35.6 cm) 5414243	FRONT 26"x9"x14" (66x22.7x35.6 cm) 5413344	REAR 26"x11"x14" (66x27.9x35.6 cm) 5413345	FRONT 26"x9"x14" (66x22.7x35.6 cm) 2876905	REAR 26"x11"x14" (66x27.9x35.6cm) 2876906	FRONT 26"x10"x14" (66x254x35.6cm) 5414127	REAR 26"x11"x14" (66x27.9x35.6cm) 5414120	FRONT 27"x9"x14" (69x 22.7 x 35.6 cm) 5414674	REAR 27"x11"x14" (69 x 27.9 x 35.6 cm) 5414675
	FRONT	REAR											/	F
DIMENSIONS PART Nº.	14"x7" (35.6 x 17.8 cm) 1521992-410	14"x8" (35.6 x 20.3 cm) 1521993-410	\bigcirc	0	TIRE AND	WHEEL KITS	(2 FRONT/ 2 REAR WHEE	LS, 2 FRONT/ 2 REAR TII	RES - COME MOUNTED)					F F
					2879293		2879292		2879294		2878295		2879389	F
DIMENSIONS	<u>14"x7" (35.6 x 17.8 cm)</u>	14"x8" (35.6 x 20.3 cm)												F
PART NO.	1951995-951	1951992-951			2879297		2879296		2879298		2879299		2879390	E F
	7/00 70	1/// 0/			2070201				1070202		1070202		2070201	L
DIMENSIONS PART N ^{O.}	14"x7" (35.6 x 17.8 cm) 1521994-410	<u>14"x8" (35.6 x 20.3 cm)</u> 1521995-410			2819301		_ 2879300		2879302		2019303		2819391	#
					2879305		2879304		2879306		2879307		2879392	
DIMENSIONS	14"x7" (35.6 x 17.8 cm)	14"x8" (35.6 x 20.3 cm)												
PART N-	102100 1 021				2878881		2878882		2878434		2878432		2879393	PG
DIMENSIONS	14"x7" (35.6 x 17.8 cm)	14"x8" (35.6 x 20.3 cm)			2878883		2878884		2878030		2878435		2879394	F
PART NO.	1521507-410	1521508-410												F
					2878885		2878886		2878032		2878437		2879395	F
DIMENSIONS PART Nº.	14"x7" (35.6 x 17.8 cm) 1521507-521	<u>14"x8" (35.6 x 20.3 cm)</u> 1521508-521												ALL
				0									ALUMINUM WHE	
			\bigcirc											
DIMENSIONS PART NO.	14"x7" (35.6 x 17.8 cm) 1521507-266	<u>14"x8" (35.6 x 20.3 cm)</u> 1521508-266	\bigcirc									120 14 C 18 C 17		
											and the second second		A DEAL STREET	
												17 1 1 1 Y 1		
	Lug nuts a included wheels are the lug nut for your wheels are	Lug nuts are NOT included with custom wheels and tires. Order the lug nuts specified for your wheels. FRONT DIMENSIONS PART NO- 14"X7" (35.6 × 17.8 cm) 1521992-410 DIMENSIONS PART NO- 14"X7" (35.6 × 17.8 cm) 1521992-521 DIMENSIONS PART NO- 14"X7" (35.6 × 17.8 cm) 1521994-410 DIMENSIONS PART NO- 14"X7" (35.6 × 17.8 cm) 1521994-521 DIMENSIONS PART NO- 14"X7" (35.6 × 17.8 cm) 1521994-521 DIMENSIONS PART NO- 14"X7" (35.6 × 17.8 cm) 1521507-410 DIMENSIONS PART NO- 14"X7" (35.6 × 17.8 cm) 1521507-521 DIMENSIONS PART NO- 14"X7" (35.6 × 17.8 cm) 1521507-521 DIMENSIONS 14"X7" (35.6 × 17.8 cm) 1521507-521	Lug nuts are NOT included with custom wheels and tires. Drder the lug nuts specified for your wheels. Tires and wheels come pre-mounted together from Polaris' ready to ride. FRONT REAR DIMENSIONS PART NO. 14"X7" (35.6x17.8 cm) 1521992-410 14"X8" (35.6x20.3 cm) 1521993-410 DIMENSIONS PART NO. 14"X7" (35.6x17.8 cm) 1521992-521 14"X8" (35.6x20.3 cm) 1521993-521 DIMENSIONS PART NO. 14"X7" (35.6x17.8 cm) 1521994-410 14"X8" (35.6x20.3 cm) 1521995-410 DIMENSIONS PART NO. 14"X7" (35.6x17.8 cm) 1521994-521 14"X8" (35.6x20.3 cm) 1521995-410 DIMENSIONS PART NO. 14"X7" (35.6x17.8 cm) 1521994-521 14"X8" (35.6x20.3 cm) 1521995-521 DIMENSIONS PART NO. 14"X7" (35.6x17.8 cm) 1521595-521 14"X8" (35.6x20.3 cm) 1521595-521 DIMENSIONS PART NO. 14"X7" (35.6x17.8 cm) 1521507-410 14"X8" (35.6x20.3 cm) 1521508-410 DIMENSIONS PART NO. 14"X7" (35.6x17.8 cm) 1521508-521 14"X8" (35.6x20.3 cm) 1521508-521 DIMENSIONS PART NO. 14"X7" (35.6x17.8 cm) 1521508-521 14"X8" (35.6x20.3 cm) 1521508-521 DIMENSIONS 14"X7" (35.6x17.8 cm) 1521508-521 14"X8" (35.6x20.3 cm) 1521508-521	Lug nuts are NOT Tires and wheels come pre-mounted together from Polaris' ready to ride. wheels and tires. Order the lug nuts specified for your wheels. REAR DIMENSIONS 14"X1" (35.5x17.8 cm) 14"x8" (35.5x20.3 cm) DIMENSIONS 1521992-410 1521993-410 DIMENSIONS 14"X1" (35.5x17.8 cm) 1521993-410 DIMENSIONS 14"X1" (35.5x17.8 cm) 1521993-521 DIMENSIONS 14"X1" (35.5x17.8 cm) 1521993-521 DIMENSIONS 14"X1" (35.5x17.8 cm) 1521995-410 DIMENSIONS 14"X1" (35.5x17.8 cm) 1521995-410 DIMENSIONS 14"X1" (35.5x17.8 cm) 1521995-410 DIMENSIONS 14"X1" (35.5x17.8 cm) 1521995-521 DIMENSIONS 14"X1" (35.5x17.8 cm) 1521507-521 DIMENSIONS 14"X1" (35.5x17.8 cm) 1521508-521 DIMENSIONS	Lug nuts are NOT included with custom wheels and trins. Urder the lug nuts specified for your wheels. Tires and wheels come pre-mounted together from Polaris' ready to ride. DIMENSIONS PRONT REAR DIMENSIONS 14"XT" (35.5.178 cm) 14"X6" (35.5.20.3 cm) PART NO. 1521992-410 1521993-410 DIMENSIONS 14"XT" (35.5.178 cm) 1521993-410 DIMENSIONS 14"XT" (35.5.178 cm) 14"X6" (35.5.20.3 cm) PART NO. 1521992-521 1521993-521 DIMENSIONS 14"XT" (35.5.178 cm) 14"X6" (35.5.20.3 cm) DIMENSIONS 14"XT" (35.5.178 cm) 1521995-410 DIMENSIONS 14"XT" (35.5.178 cm) 1521995-410 DIMENSIONS 14"XT" (35.5.178 cm) 1521995-521 DIMENSIONS 14"XT" (35.5.178 cm) 1521995-521 DIMENSIONS 14"XT" (35.5.178 cm) 1521995-521 DIMENSIONS 14"XT" (35.5.178 cm) 1521508-410 DIMENSIONS 14"XT" (35.5.178 cm) 1521508-410 DIMENSIONS 14"XT" (35.5.178 cm) 14"X8" (35.5.20.3 cm) DIMENSIONS 14"XT" (55.5.178 cm) 14"X8" (35.5.20.3 cm) DIMENSIONS 14"XT" (55.5.178 cm)	Image: Simple state in the lug nuts are NOT included with custom wheels and wheels come pre-mounted together from Polaris' ready to ride. Dimensions Bis 22.3.53 sm bis 22.2.53 sm bis 22	 	FOOT REAR FOOT REAR FOOT REAR DIMENSIONA 147.87 (25.8.128.cm) 1521992-410 1521992-410 1521992-410 1521992-421 1521992-421 2879292 DIMENSIONA 147.87 (25.8.128.cm) 1521992-521 1521992-521 2879292 2879292 2879292 DIMENSIONA 147.87 (25.8.128.cm) 1521992-521 1521992-521 2879292 2879292 2879292 DIMENSIONA 147.87 (25.8.128.cm) 1521992-521 1521993-521 2879292 2879292 2879293 2879292 DIMENSIONA 147.87 (25.8.128.cm) 1521992-521 1521993-521 2879293 2879293 2879293 2879293 DIMENSIONA 147.87 (25.8.128.cm) 1521993-521 2879293	PRONT REAR PRONT REAR PRONT REAR UNIVENSIONE FRONT REAR BY-37-38.5mm BY-37-38.5mm<	PROVIDURUSE: Understand whele and thes. Out whele and thes. Out fury or wheels. PROVIDURUSE: Understand hele and thes. Out fury or wheels. PROVIDURUSE: Understand hele and thes. Out part web. PROVIDURUSE: Part we	PROMY PECKPE YOUR KIT READY TO REDE Thread wheels come permonted included with this. Inder the liquid set with set with the line wheels come permonted included with the line wheels come permonted includes with the line wheels come permonted included with the line wheels come permonted incline wheels wheels come permonted included with the	Image: Properties of the second properti	Image: All ward willing and Willing	Image: Properties in the second of the se



2013

LOCK & RIDE" PRO-FIT"PBG004417

FULL-SIZE CAB ENCLOSURES

PRO-STEEL" AG 128129 STEEL PG. 20 POLY PG. 21 CANVAS PG.22 CREW STEEL PG.23

CREW CANVAS PG. 24

MID-SIZE CAB ENCLOSURES

STEEL PG. 25 POLY PG. 26

CANVAS PG.27

CREW CANVAS PG. 29

CREW POLY PG. 28

CAB ACCESSORIES PG. 32-33



MAXXIS" BIGHORN" 14"

The tread pattern and wide footprint give this 6-ply radial outstanding traction and its shoulder lugs help protect the



ITP" BAJA CROSS 14'

8-ply, extended-life rubber compound and innovative overlapping tread pattern provide a smooth, predictable ride and slow wear characteristics.

XP 900 MY13



ITP" MUD LITE XTR

Aggressive tread design features 1-1/8" deep, angled grooves for superior traction in trail or mud situations. 6-ply radial construction offers a tire with a smooth ride and long life.

xp 900

TRACKS

PROSPECTOR PRO-SR[®] TRACK SYSTEM

The Prospector Pro-SR" is the ultimate RANGER" track system in all snow conditions. This track system features gearing to optimize traction and protect the driveline/engine, and it has an extra wide footprint for the best traction and flotation. Specifically designed for a perfect fit on your RANGER[®].



FITMENT XP 900 MY13, 4x4, XP 800 MY 05-13, 800 EFI MY 10-13, 400 MY 10-13, 500 MY 11-13

Features large-diameter corner wheels to increase the approach angle and easily clear obstacles

- Go-anywhere capability superior traction and floatation to get to your job or destination
- Optimized gearing for maximum traction and operating RPM and to protect your driveline
- Large-diameter wheels deliver improved approach angle to handle the toughest obstacles
- Spring-loaded anti-rotation system keeps tracks in constant contact with the ground
- Optimized contact patch and track design for reduced steering effort

NOTE:

- Always operate vehicle in AWD when using track systems
- 500-lb. max cargo load with tracks installed
- Not for use with CREW/Diesel and EV models

14" (35.6 cm) wide rear track 🗕 with rugged and durable tread pattern

Outside view Prospector Pro SR Tracks



6 0

SIP





75% more wheels in contact with the ground at all time providing increased support and track durability.



Optimized gearing for superior low-end performance and true AWD

DESIGN YOUR TRACKS

4x4, XP 800 MY 05-08, 400 MY 10-13, 500 MY 11-13

2 - SELECT A KIT

PROSPECTOR PRO-SR[®] TRACK KIT

- Fine-tuned gear ratio to optimize track spin
- Wide rear footprint for superior flotation

2879216 XP 900 MY 13 2878074

All RANGERS with correct mount fitment

2013

LOCK & RIDE" PRO-FIT" PG. 04-17

FULL-SIZE CAB ENCLOSURE

PRO-STEEL" PG. 18-19 Steel PG. 20 Poly Pg. 21 CANVAS PG.22 CREW STEEL PG.23 CREW CANVAS PG. 2

MID-SIZE CAB ENCLOSURE

STEEL PG.25 Poly PG.26 CANVAS PG.27 CREW POLY PG.28 CREW CANVAS PG.29

CAB ACCESSORIES PG. 32-33

WINDSHIELDS PG. 34-38

ROOFS PG. 38-40

REAR PANELS PG. 41-43

WINCHES PG. 44-47

PLOWS PG. 48-53

LIFT + CARRY PG. 53

STORAGE / HUNTING PG. 54-58

BUMPERS / GUARDS PG. 59-61

LIGHTING PG. 62-64

AUDIO Pg. 65

COMFORT / Electronics PG. 66-69

WHEELS & TIRES PG. 70-71

TRACKS PG. 72-73

ev / ev lsv Pg. 74

FIRE + RESCUE PG. 75

RANGER

EV / EV LSV EV / EV LSV

Go green - and go in style. Add rugged, stylish protection in the form of brushguards or nerf bars to a Mid-Size EV. Or add the convenience of a cargo box lift kit and a quick charge kit. And enjoy all-weather comfort with an EV Heater Kit.



RANGER[®] LSV



RANGER° EV LSV



D. RANGER[®] MID-SIZE (GENERAL PURPOSE) (NOT SHOWN) 2877708 EV MY 10-13. LSV MY 11-13

2877707

2877765-458 EV MY 10-13, LSV MY 11-13

2877703-458

EV MY 10-11, LSV MY 11-13

EV MY 10-13, LSV MY 11-13

2878271 EV MY 10-13, LSV MY 11-13 *Recommended only for use with Steel Windshield

RANGER® EV WIPER KIT - (NOT SHOWN)

C. RANGER[®] MID-SIZE POLY WINDSHIELD (GENERAL PURPOSE)

A. MID-SIZE FRONT BRUSHGUARD

B. MID-SIZE STEP NERF BARS

RANGER® EV MOTOR COOLING KIT - (NOT SHOWN)

2204419 EV MY 10-13. LSV MY 11-13 *Recommended for warm climate riding

E. EV CARGO BOX LIFT KIT

- Heavy-duty actuator raises/lowers cargo box
- All mounts are integrated into the chassis, for easy installation
- Dump dirt, sand or mulch at the flip of a switch
- Includes all hardware and a dash-mounted switch

2878265 EV MY 12-13, LSV MY 12-13

F. EV OUICK CHARGE KIT

Cuts RANGER* EV charge times by 40%

Requires 220 volt or 30 amp household connection for correct performance 2878054 EV MY 10-13. LSV MY 11-13

G. EV HEATER KIT

- Heater mounts easily under dash
- Provides heat or extra air movement from 2-speed fan with heat off

2878193 EV MY 10-13. LSV MY 11-13

into a firefighting unit or a search and rescue vehicle. These are

premium-quality, purpose-built accessories that deliver rugged,

FIRE + RESCUE

H. RKO° FAST ATTACK UTILITY VEHICLE FIRE UNITS

- 70 (265 L) gallon Copolymer tank w/5 gallon (18.9 L) integral foam cell
- RKO[®] Quick Quench foam system

FIRE + RESCUE

reliable performance in all conditions.

- Darley*/Davey* high-performance fire pump system
- RKO[®] stainless steel piping with lifetime warranty
- Hannay[®] hose reel with 70' (21.3 m) of ¾" (1.9 cm) Red Booster hose and 1" (2.5 cm) forestrv nozzle
- Discharge pressure gauge
- 1½' (3.8 cm) Discharge / 1" (2.5 cm) Discharge / 1" Recirc-Fill / 1" to Hose Reel Capable of drafting to 18' (5.5 m)

2859973 WITH HONDA' 5.5HP

All RANGER 6x6 models MY 05-13

2859974 WITH BRIGGS" 9HP

All RANGER 6x6 models MY 05-13

2859975 | WITH HONDAT SHP All RANGER 6x6 models MY 05-13



- J. RKO° RESCUE SKID SLIP IN UNIT
 - Made to fit Polaris[®] *RANGER*[®] 4x4 or 6x6
 - Heavy-duty aluminum construction
 - RKO*-Junkin* rescue system
 - Entire unit is removable

WITH ATTENDANT SEAT

2859972 All RANGER 4x4. 6x6 models MY 05-13

WITHOUT ATTENDANT SEAT

2859971 S All RANGER 4x4, 6x6 models MY 05-13



RANGER[®] to the rescue. RKO Enterprises[™] equipment converts a RANGER[®]

I. RKO[®] UTILITY FIRE RESCUE SLIP IN UNITS

- 95 gallon (359.6 L) Copolymer tank w/5 gallon (18.9 L) integral foam cell
- RKO[®] Quick Quench foam system
- Darley*/Davey* high performance fire pump system
- RKO[®] stainless steel piping with lifetime warranty
- Hannay[®] hose reel with 70 feet (21.3 cm) of ¾" (1.9 cm) Red Booster hose
- 10-30 forestry nozzle
- RKO[®]-Junkin[®] rescue system
- Capable drafting to 18' (5.5 m)
- 1½' (3.8 cm) Discharge / 1" (2.5 cm) Discharge / 1" Recirc-Fill / 1" to Hose Reel

2859976 WITH HONDA" 5.5HP All RANGER 6x6 models MY 05-13

2859977 WITH BRIGGS AND STRATTON" 9HP All RANGER 6x6 models MY 05-13

2859978 WITH HONDA" 9HP All RANGER 6x6 models MY 05-13

K. RKO[®] DELUXE RESCUE SKID SLIP IN UNIT

Available in heavy-duty aluminum construction or corrosion resistant Copolymer skid system

- Low profile design
- Patient Transport System with Junkin[®] JSA200 stokes basket
- Adjustable attendant seat with seat belt
- Storage drawer under patient transport system with door
- O2 bottle holder
- 2 IV bag clips

2859970 All RANGER 6x6 models MY 05-13

LOCK S RIDE" PRO-FIT" P6. 04-17

2013

FULL-SIZE CAB ENCLOSURES

PRO-STEEL" PG. 18-19 Steel PG. 20 POLY PG.21 CANVAS PG.22 CREW STEEL PG.23 CREW CANVAS PG. 24

MID-SIZE CAB ENCLOSURES

STEEL PG. 25 POLY PG. 26 CANVAS PG.27 **CREW POLY** PG. 28 CREW CANVAS PG. 29

CAB ACCESSORIES PG. 32-33

WINDSHIELDS PG. 34-38

ROOFS PG. 38-40

REAR PANELS PG 41-43

WINCHES PG. 44-47

PLOWS PG. 48-53

LIFT + CARRY PG 53

STORAGE / HUNTING PG. 54-58

BUMPERS / GUARDS PG. 59-61

LIGHTING PG. 62-64

AUDIO PG.65

COMFORT / ELECTRONICS PG. 66-69

WHEELS & TIRES PG. 70-71

TRACKS PG. 72-73

EV/EVLSV Pg 74

FIRE + RESCUE PG. 75

Ľ Ш RANG



MAKE IT YOURR RZR POLARIS ACCESSORIES. THE DESIGN IS YOURS.







NEW

DOORS

All-new 4-passenger doors and coordinating graphics.

SEE PAGES 83-85

NEW

LED LIGHT BARS

More ways to light the way.

SEE PAGES 102-104

NEW

ELECTRONICS

Introducing Chatterbox 2-way, rider-to-rider communication and Polaris" XTR GPS by Lowrance".

SEE PAGES 105-107

NEW

PERFORMANCE SEATS

Adding style and comfort to your high-performance ride.

SEE PAGE 106

NEW

STI VORTEX V-ROLL TIRES

Performance sand tires for the dunes.

SEE PAGE 95



DOWNLOAD OUR FREE POLARIS[®] Accessories catalog App.

Browse for all the latest **Polaris**® accessories, videos and links.

Available on the App Store

Scan this code or go to www.polaris.com/catalogs to download the app



LOCK2RIDE



WINDSHIELDS

See it your way. A windshield on your *RZR* doesn't need to block airflow. There's a wide variety of sizes and styles, including full, tip-out, half or dual windshields that allow ample airflow. Choose the one that best suits your style.

disch.

A. LOCK & RIDE[®] HALF WINDSHIELD

- Provides protection and delivers optimum airflow into the cab
- Ideal for high heat/dust conditions

- Strong, durable, impact-resistant polycarbonate
- Unique shape directs airflow and dust away from the occupants
- Lock & Ride": Installs quickly and easily without tools
- Fully sealed lower section of windshield to hood
- 2879288 ALL RZR MODELS



B. GLASS WINDSHIELD

- Laminate safety glass for excellent scratch resistance
- Durable powder-coated steel frame
- Seals fully on cab frame and hood for optimized protection
- Can be equipped with accessory wiper 2876854 (sold separately)
 Offers maximum protection and durability from wind, rain and off-road hazards
- 2877420 | ALL RZR MODELS

C. TIP-OUT WINDSHIELD

- Thick, durable, polycarbonate for maximum impact resistance
- 3-position ventilation adjustability to control airflow into cab to suit conditions
- Gas spring supports keep the windshield securely in place

2878348 ALL RZR MODELS

D. LOCK & RIDE[®] WINDSHIELD

- Lock & Ride[®]: Installs quickly and easily with no tools
- Durable, optical-grade polycarbonate for maximum impact resistance, with no frame for maximum visibility
- Seals fully on cab frame and hood for optimized protection
- Integrates with all cab components

2876524 ALL RZR MODELS

E. DUAL WINDSHIELD

- Innovative styling provides protection while still allowing airflow in the seating area
- Individual windshield panels provide protection, deflecting wind and the elements away from each rider
- Durable polycarbonate construction with tinted finish for protection against sun and enhanced style
- Sold in pairs

2878349 ALL RZR MODEIS



F. REPLACEMENT LOCK & RIDE[®] CLAMP ■ Lock & Ride[®]: Can be installed and removed in seconds

- without tools

 These clamps mount accessories securely to frame tubes and bars
- Strong, durable and designed specifically for Polaris[®]
- Includes all hardware
- Sold individually

2878747 ALL RZR MODELS









REPLACEMENT CLAMP FOR:

Lock & Ride [®] Half Windshield	2879288
Lock & Ride* Sport Roof	2878748
RZR 4 Lock & Ride* Tinted Roof	2878749
RZR 4 Lock & Ride* Poly Roof	2878903
RZR Rear Panel	2878752
RZR 4 Rear Panel	2878753
RZR XP Rear Panel	2878754
RZR XP 4 Rear Panel	2878809

WINDSHIELDS PG. 78-79

2013

ROOFS PG. 80-81

REAR PANELS

DOORS PG. 83-85

CAB ENCLOSURES

STEEL PG.86 Poly Pg.86 Canvas Pg.87

WINCHES PG. 88-89

BUMPERS / GUARDS PG. 90-93

WHEELS & TIRES PG. 94-95

TRACKS PG. 96-97

STORAGE PG. 98-101

LIGHTING PG. 102-104

COMFORT PG. 105-109

AUDIO PG. 110-111

PLOWS PG.112-113

PERFORMANCE PG. 114

YOUTH / RZR 170 PG. 115

RZR

ROOFS

ROOFS

You've got options when it comes to picking the roof for your ride. Aluminum, poly, canvas. Sporty, soft, hard or even tinted. Many of these options offer easy installation and removal. The shade is welcome on hot, sunny days, and the overhead protection pays off.

A. ALUMINUM ROOF

- Lightweight, durable aluminum construction
- Stylish brushed aluminum finish, looks great and reduces heat absorption

Provides solid mounting location for accessory lighting 2878347

RZR 570 MY 12-13, RZR 800 MY 08-13, RZR S MY 09-13, RZR XP MY 11-13

B. LOCK & RIDE[®] SPORT ROOF

- Lock & Ride": Installs quickly and easily with no tools
- Rigid injection-molded design to eliminate warping in high heat conditions
- Rugged textured polyethylene construction for impact and abrasion performance
- Integrated LED mounting locations
- Aggressive styling to match the *RZR*[®] design

2878748

RZR 570 MY 12-13, RZR 800 MY 08-13, RZR S MY 09-13, RZR XP MY 11-13



Roof design allows for optimal placement of LED light bars. For ighting options see page 102-104

C. SOFT TOP

- High-quality 600 denier polyester for UV protection and mildew resistance
- Quick and easy installation using straps
- Lightweight and compact for easy removal and storage on vehicle

2876703 RZR 570 MY 12-13, RZR 800 MY 08-13, RZR 5 09-13, RZR XP MY 11-13







D

Integrated channels to direct rain Е off the side of the roof









D. RZR[®] 4 ALUMINUM ROOF

- Lightweight, durable aluminum construction
- Stylish brushed aluminum finish, looks great and reduces heat absorption
- Solid mounting location for accessory lighting

2878649 RZR 4 MY 10-13, RZR XP 4 MY 12-13

E. RZR[®] 4 LOCK & RIDE[®] TINTED ROOF

- Lock & Ride*: Installs quickly and easily without tools
- Tinted translucent material allows light in and keeps elements out
- Increased overhead visibility enhances riding experience
- Two panel design with seal to prevent leaking
- Roof design promotes efficient rain drainage
- Sporty styling complements RZR[®] design

2878749

RZR 4 MY 10-13, RZR XP 4 MY 12-13

F. RZR[®] 4 LOCK & RIDE[®] POLY ROOF

- Lock & Ride*: Installs quickly and easily without tools
- Made of rugged, scratch-resistant, high-density polyethylene
- Two panel design with seal to prevent leaking
- Sporty styling complements RZR[®] design
- Roof design promotes efficient rain drainage

2878903 RZR 4 MY 10-13, RZR XP 4 MY 12-13

G. RZR[®] 4 CANVAS ROOF

- High-quality 600 denier polyester for UV protection and mildew resistance
- Quick and easy installation using straps
- Lightweight and compact for easy removal and storage on vehicle

2878102

RZR 4 MY 10-13, RZR XP 4 MY 12-13



2013

WINDSHIELDS PG. 78-79

REAR PANELS

DOORS PG. 83-85

WINCHES PG. 88-89

BUMPERS / GUARDS PG. 90-93

WHEELS & TIRES PG. 94-95

TRACKS PG. 96-97

STORAGE PG. 98-101

LIGHTING PG. 102-104

COMFORT PG. 105-109

AUDIO PG. 110-111

PLOWS PG. 112-113

PERFORMANCE PG. 114

YOUTH / RZR 170 PG. 115

CAB ENCLOSURES STEEL PG. 86 POLY PG. 86 Canvas Pg. 87

ROOFS PG. 80-81

*

REAR PANELS



A. LOCK & RIDE[®] REAR PANEL

- Lock & Ride[®]: Installs quickly and easily with no tools
- Durable, impact-resistant polycarbonate Recommended to reduce dust swirl in cab 2878752 RZR 570 MY 12-13, RZR 800 MY 08-13, RZR S MY 11-13

2878753

RZR 4 MY 10-13

2878754 RZR XP MY 11-13

2878809

RZR XP 4 MY 12-13



B. HEADACHE NET

Provides protection from your cargo while providing maximum airflow through the cab

- Cool, off-road racing-inspired styling
- Recommended for use with half or dual windshield

2877577

RZR 570 MY 12-13, RZR 800 MY 08-13, RZR S MY 09-13, RZR XP MY 11-13



C. CANVAS REAR PANEL

- High-quality 600 denier polyester for UV protection and mildew resistance
- Oversized vinyl rear window for maximum visibility
- Compact, lightweight design; can be rolled up easily for on-vehicle storage as conditions change

2877411

RZR 570 MY 12-13, RZR 800 MY 08-13, RZR S MY 09-13, RZR XP MY 11-13

DOOR

DOOR

de as hard as you like on the trail, the rocks or the dunes, and these doors will fend off off-road debris Plus, they are like blank canvases, just waiting for your choice of graphic wraps.





LOCK&RID

ACCESSORIZE IN SECONDS. THE FASTEST IN THE INDUSTRY.

REAR PANELS

A rear panel does a great job protecting you and managing airflow. You can go for a solid panel or add the mesh Headache Net and you'll be well protected. If you have a windshield, a rear panel prevents wind swirl from the rear.



WINDSHIELDS PG. 78-79

ROOFS PG. 80-81

REAR PANELS Pg. 82

doors Pg. 83-85

CAB ENCLOSURES

STEEL PG. 86 POLY PG. 86 Canvas Pg. 87

WINCHES PG. 88-89

BUMPERS / GUARDS PG. 90-93

WHEELS & TIRES PG. 94-95

TRACKS PG. 96-97

STORAGE PG. 98-101

LIGHTING PG. 102-104

COMFORT PG. 105-109

AUDIO PG. 110-111

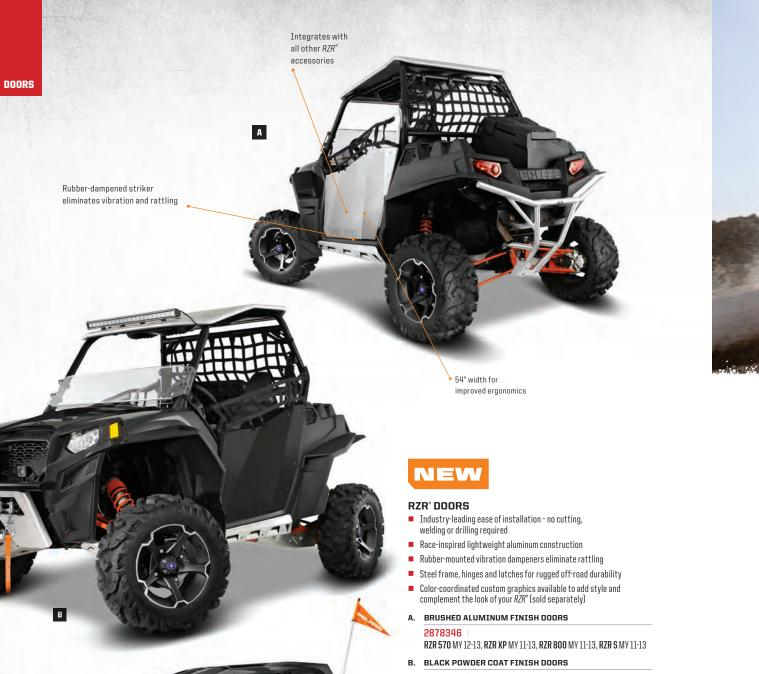
PLOWS PG. 112-113

PERFORMANCE

YOUTH / RZR 170 PG. 115

83

Ĩ



wse for all the latest Polaris" accessories, videos and links.





2 DOOR GRAPHICS

-



ORANGE MADNESS





RED/BLACK RACING

4 DOOR GRAPHICS





RED RACING





STEALTH BLACK/GREEN

WHITE/BLACK RACING



BLUE FIRE

NEW

DOOR GRAPHICS

- Customize your RZR[®] doors with exclusive graphics packages that compliment your RZR[®]
- Clear, durable laminate coating keeps your graphics looking new
- Easy to install: Adhesive-backed graphics provide smooth, wrinkle-free installation

2 DOOR GRAPHICS

2879309	Orange Madness
2879310	Stealth Black/Green
2879311	Blue Fire
2879056	Red/Black Racing
2879057 RZR 570 MY 12-1 RZR 5 MY 11-13	White/Black Racing 3, RZR XP MY 11-13, RZR 800 MY 11-13,
4 DOOR GRAP	HICS
2879312	Red Racing

5818315	Red Racing
2879313	Blue Fire
RZR 4 MY 10-13	RZR XP 4 MY 12-13

TRACKS PG. 96-97

STORAGE PG. 98-101

LIGHTING PG. 102-104

COMFORT PG. 105-109

AUDIO PG. 110-111

PLOWS PG. 112-113

PERFORMANCE PG. 114

YOUTH / RZR 170 PG. 115



CAB ENCLOSURES STEEL CAB

A Polaris[®] Steel Cab delivers the greatest protection from the elements, off-road hazards and more. The cab's strong steel construction and sure fit creates a comfortable cab interior. For hard work and heavy duty off-roading, a Steel Cab is the right choice.

FITMENT RZR 800 MY 08-13, RZR S MY 09-13



the door, easy to open and close, and keep the doors securely latched when riding over rough terrain.

DESIGN YOUR CAB

1- SELECT A CAB

A. STEEL CAB (INCLUDES: WINDSHIELD, ROOF & REAR PANEL) 2877963 RZR 800 MY 08-13, RZR S MY 09-13

2- SELECT A DOOR KIT

B. STEEL CAB DOOR KIT 2878274

RZR 800 MY 08-13, RZR S MY 09-13 MY 08 RZR[®] must order 2859966 Side Bar Update Kit

SELECT CAB ACCESSORIES

C. STEEL CAB WIPER KIT 2877965

RZR 800 MY 08-13. RZR S MY 09-13

POLARIS[®] AUXILIARY SWITCH 4011500

CANVAS CAB

A Canvas Cab from Polaris[®] provides the greatest value and versatility as components are easy to install, remove and store as conditions and the need for protection change.



Zip-out windows in doors provide outstanding airflow: doors remove easily



POLY CAB

A Polaris[®] Poly Cab provides RZR[®] riders with protection and a comfortable cab interior, and it represents the best value in hard cabs. A Poly Cab retains the vehicle's sporty look while offering protection from rough weather and off-road hazards.

FITMENT RZR 570 MY 12-13, RZR 800 MY 08-13, RZR S MY 09-13, RZR XP MY 11-13



DESIGN YOUR CAB

1- SELECT A CAB

for long lasting beauty

A. POLY CAB (INCLUDES: WINDSHIELD, ROOF & REAR PANEL) 2878804

RZR 570 MY 12-13, RZR 800 MY 12-13, RZR S MY 12-13

2878777 RZR XP MY 11-13

MY 08 RZR[®] must order 2859966 Side Bar Update Kit

2- SELECT A WINDSHIELD

B. LOCK & RIDE[®] WINDSHIELD 2876524 ALL RZR MODELS

GLASS WINDSHIELD

2877420 ALL RZR MODELS

SELECT CAB ACCESSORIES

C. GLASS WINDSHIELD WIPER 2876854

ALL RZR MODELS

SELECT A WINDSHIELD

2876524

2877420

ALL RZR MODELS

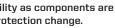
ALL RZR MODELS

A. CANVAS CAB (INCLUDES: ROOF, DOORS & REAR PANEL) 2877872 RZR 800 MY 08-10. RZR S MY 09-10 2878273 RZR 570 MY 12-13, RZR 800 MY 11-13, RZR S MY 11-13, RZR XP MY 11-13 2879016

RZR 4 MY 10-13, RZR XP 4 MY 12-13

SELECT A CAB

🧜 Adding a windshield to any open air vehicle causes a low pressure area behind the windshield that attracts dust to this area. To minimize this effect, use the Polaris" rear panel any time a windshield is installed. Polaris" does not recommend combining other components from other cabs



Lightweight durable 600-denier, solution-dyed polyester construction



Features fully-framed doors, tubular-framed soft top

DESIGN YOUR CAB

B. LOCK & RIDE[®] WINDSHIELD

GLASS WINDSHIELD

3- SELECT CAB ACCESSORIES

C. GLASS WINDSHIELD WIPER 2876854 ALL RZR MODELS

2013

WINDSHIELDS PG. 78-79

ROOFS PG. 80-81

REAR PANELS

DOORS PG. 83-85

CAB ENCLOSURES

STEEL PG.86 POLY PG.86 CANVAS PG 8

WINCHES PG. 88-89

BUMPERS / GUARDS PG. 90-93

WHEELS & TIRES PG. 94-95

TRACKS PG. 96-97

STORAGE PG. 98-101

LIGHTING PG. 102-104

COMFORT PG. 105-109

AUDIO PG. 110-111

PLOWS PG. 112-113

PERFORMANCE PG. 114

YOUTH / RZR 170

Ĩ

WINCHES

WINCHES

ADDING PREMIUM FEATURES TO HEAVY-DUTY PULLING POWER

AUTO-STOP TECHNOLOGY:

Stops winch at end of pull, prevents driveline stress Great for plowing; prevents overlifting Winch stops when collar on rope contacts fairlead

AUTO-STOP TECHNOLOGY INNOVATION



- ALUMINUM FAIRLEAD: Improves rope life, corrosion-resistant
- SYNTHETIC ROPE: Superior flexibility, great strength, lightweight

POLARIS ---WINCHES

HEAVY-DUTY PULLING POWER

- Cut steel gears for improved durability
- Steel spool can handle extreme loads
- 40% quieter near-silent free spooling

- Sealed motor and drivetrain
- Low-voltage contactor

POLARIS' PRO ---

Integrated wiring and mount plates ensure perfect fit

POLARIS ---

B. POLARIS® HD 3500 LB. WINCH

- 40% quieter with free-spool operation when cam action disengages 50' (15.2 m) of cable
- Includes remote switch, roller fairlead, hook and strap
- Sealed motor and gear train allow for flawless operation in extreme conditions
- Pre-wired for Polaris[®] vehicles for easy installation
- Permanent magnet motor provides heavy duty torque for increased pulling power
- Mechanical and dynamic brake offers increased control and prevents rollback

2879334

RZR 570 MY 12-13, RZR 800 MY 08-13, RZR S MY 09-13, RZR 4 MY 10-13 2879335 RZR XP MY 11-13 RZR XP 4 MY 12-13

C. WARN[®] 3.0 RT WINCH

- Features Polaris" exclusive mount plate
- Delivers an incredible 3,000 lb. (1,360.8 kg) rated pull
- Convenient handheld remote
- Includes roller fairlead, hook, and strap
- Integrates with all Polaris[®] brushguard systems

2876446 RZR 570 MY 12-13. RZR 800 MY 08-13. RZR 5 MY 09-13. RZR 4 MY 10-13

2878451 RZR XP MY 11-13



A. POLARIS[®] PRO HD 4500 LB. WINCH

WINCHES

Versatility, power and unmatched reliability. This new deluxe winch delivers the same power as the Polaris HD 4500 LB. Winch with several premium features for added convenience.

Add a winch and you add incredible pulling power you'll end up using in ways you

can't imagine. Your RZR is designed to accept a winch, so it installs well,

operation is safe and easy, and the results are impressive

- Proven, reliable 4,500-lb. (2.04 kg) rated pull
- Powerful, reliable 1.5 HP permanent magnet motor Auto-Stop technology stops winch at end of pull/lift to
- prevent stress on driveline components
- Winch stops when Auto-Stop Collar on rope contacts fairlead
- Auto-Stop prevents overlifting of plows, over-retrieving of rope on pulls
- Cut steel gears provide improved driveline durability
- Steel spool handles extreme winch loads
- Near-silent free spool operation 40% quieter
- Polished, corrosion-resistant aluminum hawse fairlead
- High-quality sealed motor and drivetrain
- Low-voltage contactor for increased range of winch operation
- **5**0' (15.2 m) of strong synthetic rope with superior flexibility and wear resistance

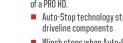
2879144

RZR 570 MY 12-13, RZR 800 MY 08-13, RZR S MY 09-13, RZR 4 MY 10-13

2879186 RZR XP MY 11-13, RZR XP 4 MY 12-13







- Winch stops when Auto-Stop Collar on rope contacts fairlead
- Auto-Stop prevents overlifting of plows, over-retrieving
- Corrosion-free, polished aluminum hawse fairlead ■ 50' (15.2 m) of premium-strength 6mm synthetic rope

POLARIS 3500 LB WINCH

D. POLARIS[®] PRO HD WINCH UPGRADE KIT

- Upgrade your existing Polaris" HD Winch with the premium features
- Auto-Stop technology stops winch to eliminate stress on
- Requires use of synthetic rope 2875791

E. POWER CONTROLLER

- Great for plowing
- Integrates winch switch into the shift knob
- Can be used with any Polaris[®] or Warn[®] winch

2877874

F. WINCH ROPE

- 50' (15.2 m) of strong synthetic rope with superior flexibility and wear resistance
- Maximum strength-to-weight ratio
- Stronger than cable, and it floats
- Superior flex and wear resistance

2879187	4500 LB WINCH
2875791	3500 LB WINCH



BUMPERS/GUARDS

Add a bumper or brushguard and you can ride your *RZR*^{*} it as hard as you want. These tough, durable guards will withstand the impact and protect your *RZR*^{*} so you can keep enjoying the ride.

A. LOW PROFILE FRONT BUMPER

- Robust chassis mounting to withstand off-road bumper demands
- Durable tubular steel and aluminum design
- Optimized approach angle prevents bumper from digging in
- Full brushed aluminum mash plate provides *RZR*[®] with extra protection

ALL RZR MODELS

- Integrated mounting points for accessory lighting
- Custom laser-etched RZR[®] logo
- 2878567
- 🧾 Does not fit with Glacier II Plow



LIGHT 'EM UP.

Polaris" bumpers and brushguards come with pre-drilled mounting locations to easily add lights.

FOR LIGHTING OPTIONS SEE PAGE 102-104



Secondary mash plate included for winch use

А

B. ALUMINUM BRUSHGUARD

- Provides protection for the front and rear of the vehicle
- Premium 1.5" (3.8 cm) diameter aluminum tube construction
- with a stylish brushed finish
- Installs easily in pre-drilled mounting locations
- Integrates with any winch or plow system
- Light mounting tabs on front
- Sporty, high-performance, racing-inspired styling
- Lightweight for maximum vehicle performance

ALUMINUM FRONT BRUSHGUARD

2878278 | All RZR MODELS

ALUMINUM REAR BRUSHGUARD

2877309 | **RZR 800** MY 08-13, **RZR S** MY 09-13, **RZR 4** MY 10-13

2878557

RZR XP MY 11-13, RZR XP 4 MY 12-13

C. DELUXE BRUSHGUARD

Ideal for trail riding

- Provides maximum headlight and taillight protection
- High-performance design complements the vehicle's sporty styling
- Strong 1.25" (3.2 cm) diameter steel tube construction with a black powder-coat finish
- Installs easily in pre-drilled mounting locations
- Integrates with any winch or plow system
- Light mounting tabs on front

DELUXE FRONT BRUSHGUARD

2878284 | All *RZR* Models

DELUXE REAR BRUSHGUARD

2878285 | **RZR 800** MY 08-13, **RZR S** MY 09-13, **RZR 4** MY 10-13

D. PRE-RUNNER BRUSHGUARD

- Provides protection for the front and rear of the vehicle
- High-performance design complements the vehicle's sporty styling
- Strong 1.5" (3.8 cm) diameter steel tube construction with a black powder-coat finish
- Installs easily in pre-drilled mounting locations
- Integrates with any winch or plow system
- Light mounting tabs on front
- Ideal for trail riding; protects against unseen hazards
- PRE-RUNNER FRONT BRUSHGUARD

2878282

 2678282

 ALL RZR MODELS

 PRE-RUNNER REAR BRUSHGUARD

 2878697

 RZR 570 MY 12-13

 2878283

RZR 800 MY 08-13, RZR S MY 09-13, RZR 4 MY 10-13

2878279 | RZR XP MY 11-13, RZR XP 4 MY 12-13



90



A. CAB FRAME EXTENSION KIT

- Provides extra protection to rear of vehicle
- Strong 1.75" diameter steel tube with black powder coat finish
- Versatile: Provides additional cargo tie-down options
- Sporty, Baja-inspired tubular design
- Integrated mounting location for Spare Tire Holder and Gun Boots (sold separately)

2878694

RZR 570 MY 12-13

2878287 RZR 800 MY 08-13, RZR S MY 11-13

2878535

RZR XP MY 11-13

2878808 RZR XP 4 MY 12-13

B. ALUMINUM ROCK SLIDERS

- Provides side of vehicle with additional protection from trail obstacles
- Easy installation with integrated mounting locations
- Durable brushed aluminum construction for long-lasting finish
- Low-profile design hugs bodywork to slide over obstacles
- Protection from rocks and stumps, ideal for trails

2878280 RZR XP MY 11-13 2878401

RZR 4 MY 10-13

2878817 RZR XP 4 MY 12-13

C. ALUMINUM ROCK SLIDERS

- Provides side of vehicle with additional protection from trail obstacles
- Easy installation with integrated mounting locations
- Durable brushed aluminum construction for long-lasting finish
- Durable aluminum tube and plate design

2877389

RZR 570 MY 12-13, RZR 800 MY 08-13, RZR S MY 09-13

D. RZR[®] XP STEEL ROCK SLIDERS

- Provides side of vehicle with additional protection from trail obstacles
- Easy installation with integrated mounting locations
- Durable plate steel construction
- Black wrinkle powder-coated finish; corrosion and scratch-resistant
- Low-profile design hugs bodywork to slide over obstacle without reducing ground clearance

2879178

RZR XP MY 11-13

E. STEEL ROCK SLIDERS

- Smart styling complements the sporty look of the vehicle
- Protects the sides and bottom of the vehicle from rocks, stumps and other off-road hazards
- Durable tube construction with a rust-resistant powder-coat finish
- Easy installation with pre-drilled mounting locations
- Excellent protection from rock and stumps, ideal for trails

Max ground clearance and max protection

2878286

RZR 570 MY 12-13. RZR 800 MY 08-13. RZR S MY 09-13

F. RZR[®] 4 STEP BARS

- Provides rear-seat passengers with a convenient place to step while entering and exiting the vehicle
- Strong, durable steel tube construction with a black finish that matches the cage
- Sold in pairs

2878093

RZR 4 MY 10-13





FENDER FLARE KIT SHOWN ON MY 10 RZR*

















G. FENDER FLARE KIT

- Additional 4" of coverage to provide protection from mud/water
- Ideal for vehicles running accessory wheels with wider offsets
- Provides your RZR® with a custom look

2877314 RZR 800 MY 08-13

H. UNDERBODY SKID PLATE

- Aluminum components replace stock plastic skid plate
- Ideal for serious trail and desert riders
- .125" (.3 cm) aluminum sides and front two-thirds bottom; .1875" (.5 cm) rear one-third bottom
- Includes all mounting hardware

2878806

RZR 570 MY 12-13

2876736

RZR 800 MY 08-13, RZR S MY 09-13

2878815

RZR 4 MY 11-13 (Does not include side plates for full underbody protection) 2878465

RZR XP MY 11-13 (Does not include side plates for full underbody protection) 2878816

RZR XP4 MY 12-13 (Does not include side plates for full underbody protection)

I. A-ARM GUARDS

- Provides additional protection to shafts and A-arms
- Strong, durable stamped aluminum construction
- Easy bolt-on design

FRONT A-ARM GUARDS 2876734 RZR 570 MY 12-13, RZR 800 MY 08-13 2877322 RZR S MY 09-13, RZR 4 MY 10-13 2878467 RZR XP MY 11-13, RZR XP4 MY 12-13

REAR A-ARM GUARDS

2878698 RZR 570 MY 12-13 2876735 RZR 800 MY 08-13 2877323 RZR S MY 09-13, RZR 4 MY 10-13

REAR TRAILING ARM

2878558 RZR XP MY 11-13, RZR XP4 MY 12-13

J. REAR DIFFERENTIAL SKID PLATE

Strong, lightweight .125" (.3 cm) aluminum

- Adds protection from boulders and stumps
- Ideal for serious trail and desert riders

2877728

RZR 800 MY 08-13, RZR S MY 09-13, RZR 4 MY 10-13

2013

WINDSHIELDS PG. 78-79

ROOFS PG. 80-81

REAR PANELS PG 82

DOORS PG. 83-85

CAB ENCLOSURES

STEEL PG. 86 POLY PG. 86 Canvas Pg. 87

WINCHES PG. 88-89

BUMPERS / GUARDS PG. 90-93

WHEELS & TIRES PG. 94-95

TRACKS PG. 96-97

STORAGE PG. 98-101

LIGHTING PG. 102-104

COMFORT PG. 105-109

AUDIO PG.110-111

PLOWS PG. 112-113

PERFORMANCE PG. 114

YOUTH / RZR 170



93



WHEELS & TIRES

PROCOMP EXTREME TRAX 14"

2 - CHOOSE YOUR TIRES:

Choose tires that deliver the traction and performance you

need from among these premium tires: Pro Comp^{®*} Extreme

Trax, Sedona[®] Ripsaw, Maxxis[®] Bighorn[®], ITP[®] Baja Cross,

ITP^{®®} Mud Lite XTR and STI Vortex V-Roll.

ORDER THE TIRE AND WHEEL KIT THAT BEST

SUITS YOUR STYLE AND THE WAY YOU RIDE

3 - ADD YOUR LUGS:

Lug nuts are NOT

for your wheels.

included with custom

wheels and tires. Order

the lug nuts specified

CUSTOMIZE YOUR RIDE

WITH A TIRE AND WHEEL KIT

ANER 14" EL A1

TIRES (SOLD INDIVIDUALLY)

Choose the tires that deliver the exact performance, durability and style you demand. Choose from the largest selection ever.





PRO COMP® EXTREME TRAX 14"

SEDONA" RTPSAW 14" MAXXTS" RTGHORN" 14'

These versatile 6-ply radial tires deliver outstanding traction and handling on several surfaces, including dirt, rocks, gravel and mud. They deliver great value with their ultra-strong, durable construction.

DIMENSION

With its aggressive, 1-1/8" deep treads, this 6-ply radial tire delivers outstanding performance on extreme terrain. It delivers excellent traction in deep ruts and in mud.

The tread pattern and wide footprint give this 6-ply radial outstanding traction and its shoulder lugs help protect the sidewalls.

	FRONT	REAR	FRONT	REAR	FRONT	REAR
MENSIONS PART N ^{D.}	26"x9"x14" (66 x 22.7 x 35.6 cm) 5414242	26"x11"x14" (66 x 27.9 x 35.6 cm) 5414243	26"x9"x14" (66 x 22.7 x 35.6 cm) 5413344	26"x11"x14" (66 x 27.9 x 35.6 cm) 5413345	26"x9"x14" (66 x 22.7 x 35.6 cm) 2876905	26"x11"x14 (66 x 27.9 x 35.6 cm 2876906

WHEELS (SOLD INDIVIDUALLY)

Luster Finish.

1 -- CHOOSE YOUR WHEEL STYLE:

Vader, WREC or SIXr. They're available with

a variety of finishes, including the sporty

All of these wheels are premium quality for a sturdy precision fit and reliable performance on all types of terrain. Developed and tested by Polaris" engineers for proper fitment and to meet your riding style. Available in three finishes:

LUSTER

Bright finish of chrome, but with the durability and easy maintenance of a powder-coated rim.

FLAT

All business and stealthy style with a flat finish that cleans up easily.

MACHINED

A great performance look that is easy to maintain.

FITMENT ALL RZR MODELS

			FRONT	REAR			
(CZ)	VADER 14" LUSTER	DIMENSIONS PART Nº-	14"x7" (35.6 x 17.8 cm) 1521992-410	14"x8" (35.6 x 20.3 cm) 1521732-410	TIRE & RIM KITS (2 FI	RONT/ 2 REAR WHEELS, 2 FRONT/ 2 REAR	- COME MOUNTED)
					2878861	2878862	2878864
	VADER 14" BLACK	DIMENSIONS PART N ^{O.}	<u>14"x7" (35.6 x 17.8 cm)</u> 1521731-521	14"x8" (35.6 x 20.3 cm) 1521732-521	2878865	2878866	2878868
().	WREC" 14" LUSTER	DIMENSIONS PART N ^{o.}	14"x7" (35.6 x 17.8 cm) 1521617-410	14"x8" [35.6 x 20.3 cm] 1521618-410	2878877	2878878	2878428
	WREC" 14" BLACK	DIMENSIONS PART Nº.	<u>14"x7" (35.6 x 17.8 cm)</u> 1521617-521	14"x8" (35.6 x 20.3 cm) 1521618-521	2878879	2878880	2878431
	SIXR" 14" LUSTER	DIMENSIONS PART N ^{o.}	14"x7" (35.6 x 17.8 cm) 1521507-410	14"x8" [35.6 x 20.3 cm] 1521508-410	2878881 2878883	<u>2878882</u> 2878882 2878884	<u>2878434</u> <u>2878030</u>
	SIXR" 14" BLACK	DIMENSIONS PART Nº.	14"x7" (35.6 x 17.8 cm) <mark>1521507-521</mark>	14"x8" (35.6 x 20.3 cm) 1521508-521	2878885	2878886	2878032
	SIXR" 14" MACHINED	DIMENSIONS PART Nº-	<u>14"x7" (35.6 x 17.8 cm)</u> 1521507-266	14"x8" (35.6 x 20.3 cm) 1521508-266			

4 - RECEIVE YOUR KIT READY TO RIDE:

Tires and wheels come pre-mounted

together from Polaris® ready to ride.







94



ITP" RAIA CROSS 14'

8-ply, extended-life rubber compound and innovative overlapping tread pattern provide a smooth, predictable ride and slow wear characteristics

REAR

26"x11"x14"

5414120

FRONT

26"x10"x14"

5414127

2878863

2878867

2878426

2878429

2878432

2878435

2878437



ITP" MUD LITE XTR

Aggressive tread design features deep 1-1/8" angled grooves for superior traction in trail or mud situations. 6-ply radial construction offers a tire with a smooth ride and long life.

REAR

27"x11"x14"

5414675

ITP" MUD LITE TIRES can not be run on a 50" RZR

27.9 x 35.6 cr

FRONT

27"x11"x14"

5414674

2879389

2879390

2879391

2879392

2879393

2879394

2879395





STI VORTEX V-ROLL 14"

Lightweight 4-ply construction and super wide profile provides added flotation to keep you on top of the sand. Low profile sidewall and 8 paddle configuration keep you moving and keeps your vehicle stable.

REAR

27"x14"x14"

(69 x 35.6 x 35.6 cr

5414677

FRONT

27"x11"x14"

5414676

2879398

2879399

2879400

2879401

2879402

2879403

2879404

WINDSHIELDS PG. 78-79 **ROOFS** PG. 80-81 **REAR PANELS** PG. 82

2013

DOORS PG. 83-85

CAB ENCLOSURES

STEEL PG. 86 POLY PG. 86 Canvas Pg. 87

WINCHES PG. 88-89

BUMPERS / GUARDS PG. 90-93

WHEELS & TIRES PG. 94-95

TRACKS PG. 96-97

STORAGE PG. 98-101

LIGHTING PG. 102-104

COMFORT PG. 105-109

AUDIO PG. 110-111

PLOWS PG. 112-113

PERFORMANCE PG. 114

YOUTH / RZR 170 PG. 115

FLAT BLACK CENTER CAP

n think the AAAA

SAE LUG NUTS FOR ALUMINUM WHEELS 2876754 SET OF 4 2877409 SET OF 16

95

TRACKS **PROSPECTOR[®] PRO-SR TRACK SYSTEM**

Prospector[®] Pro Track Systems from Polaris[®] deliver outstanding traction and mobility for a RZR[®] in winter. These tracks provide outstanding flotation and maneuverability on snow, and they fully utilize the vehicle's On-Demand True All Wheel Drive for optimized winter mobility.





- Go-anywhere capability superior traction and floatation to get to your job or destination
- Optimized gearing for maximum traction and operating RPM and to protect your driveline
- Large-diameter wheels deliver improved approach angle to handle the toughest obstacles
- Spring-loaded anti-rotation system keeps tracks in constant contact with the ground
- Optimized contact patch and track design for reduced steering effort

NOTE:

- Always operate vehicle in AWD when using track systems
- 500-lb. max cargo load with tracks installed

DESIGN YOUR TRACKS



- PROSPECTOR[®] PRO TRACK MOUNTS Install in place of vehicle's wheels
- Mounting point for track kit
- Engineered for RZR[®] models



SELECT A MOUNT

2878084

RZR S MY 09-13, RZR 4 MY 10-13

2 SELECT A KIT

2877539

PROSPECTOR[®] PRO-SR TRACK KIT

Experience easy steering in snow, for longer rides with less fatigue

Optimized gearing 🖕

true AWD

for superior low-end performance and

RZR 800 MY 08-13 2879216

RZR S MY 09-13, RZR 4 MY 10-13

Features large-diameter corner wheels to increase the approach angle and easily clear obstacles

룉밑민





75% more wheels in contact with the ground at all time providing increased support and track durability



DOWNLOAD OUR FREE POLARIS[®] ACCESSORIES CATALOG APP. Browse for all the latest Polaris[®] accessories, videos and links.



Ľ

WINDSHIELDS PG. 78-79

2013

ROOFS PG. 80-81

REAR PANELS PG. 82

DOORS PG. 83-85

CAB ENCLOSURES

STEEL PG. 86 POLY PG.86 Canvas Pg.87

WINCHES PG. 88-89

BUMPERS / GUARDS PG. 90-93

WHEELS & TIRES PG. 94-95

tracks Pg. 96-97

STORAGE PG. 98-101

LIGHTING PG. 102-104

COMFORT PG. 105-109

AUDIO PG. 110-111

PLOWS PG. 112-113

PERFORMANCE PG. 114

YOUTH / RZR 170 PG. 115

STORAGE

STORAGE

For cargo big or small, there's a handy storage box. Most of these boxes install in seconds without tools using Lock & Ride" so add a secure cargo box, pack it and roll. New dry storage boxes are perfect for small valuables and electronics.

A PARA CA



A. LOCK & RIDE[®] SEAT REPLACEMENT STORAGE BOX

- Replace *RZR*[®] front or rear passenger seats with additional cargo capacity
- Durable poly construction with 2.5 cubic feet of dry/dust proof storage
- Lock & Ride[®] installation into existing seat location in front or back seat
- Holds larger items, riding gear, boots, helmet

2879058 ALL RZR MODELS









- D. LOCK & RIDE[®] MOUNTABLE DRY STORAGE BOX Easy and secure installation; convenient
 - carrying strap
- Tough, durable, injection molded box construction
- Marine-grade gasket for secure, waterproof lid seal
- Securely holds keys, cell phone, small camera
- Multiple mounting locations
- 3.41"(w) x 6.00"(h) x 1.19"(d) 2879185

ALL RZR MODELS



- DRY STORAGE BOX Easy and secure installation in cargo box keeps gear
- secure and protected Tough, durable, injection molded box construction
- Marine-grade gasket for secure, waterproof lid seal
- Multiple mounting locations
- 6.94"(w) x 3.28"(h) x 2.49"(d)

2879342

ALL RZR MODELS

B. LOCK & RIDE[®] XP CARGO BOX

- Lock & Ride*: Installs quickly and easily without tools
- Keeps gear secure and protected
- Rubber gasket seals out dirt and moisture
- Durable, reliable, heavy-duty hinges
- Durable poly construction ideal for riding gear, tools, etc.

2878805

RZR XP MY 11-13. **RZR XP 4** MY 12-13

C. LOCK & RIDE[®] CARGO BOX

- Lock & Ride": Installs quickly and easily without tools
- Protects your gear while riding
- Rubber gasket keeps out dirt and moisture
- Lockable latches, heavy-duty hinges, side handles
- Durable poly construction ideal for riding gear, tools, etc.

2876439-070 RZR 570 MY 12-13, RZR 800 MY 08-13, RZR S MY 09-13, RZR 4 MY 10-13

E. LOCK & RIDE[®] TALL MOUNTABLE

- Securely holds GPS, sunglasses, gloves, caps, cell phone



F. LOCK & RIDE[®] UNDER HOOD DRY STORAGE BOX

- Easy and secure installation; convenient carrying handle
- Tough, durable, injection molded box construction
- Marine-grade gasket for secure, waterproof lid seal
- Customizable protective foam insert
- Provides maximum protection for valuables
- 9.84"(w) x 7.08"(h) x 3.14"(d)

2879287 RZR 570 MY 12-13. RZR 800 MY 08-13. RZR S MY 09-13. RZR 4 MY 10-13

ROOFS PG. 80-81

WINDSHIELDS PG. 78-79

REAR PANELS PG. 82

DOORS PG. 83-85

CAB ENCLOSURES

STEEL PG. 86 POLY PG. 86 Canvas Pg. 87

WINCHES PG. 88-89

BUMPERS / GUARD PG. 90-93

WHEELS & TIRES PG. 94-95

TRACKS PG. 96-97

STORAGE PG. 98-101

LIGHTING PG. 102-104

COMFORT PG. 105-109

AUDIO PG. 110-111

PLOWS PG. 112-113

PERFORMANCE PG. 114

YOUTH / RZR 170 PG. 115

2 N Ľ





A. BED BOX EXTENDER KIT

- Rugged, durable plastic matches the plastic of the stock cargo box for protection and an integrated look
- Adds over 5" (12.7 cm) to the vertical walls of the cargo box
- Offers additional tie-down points for securing cargo, and has grommets to accept bungee cord hooks

2878272 RZR 800 MY 08-11, **RZR S** MY 09-13, **RZR 4** MY 10-13



B. LOCKABLE GLOVE BOX

- Fits under right-side dash
- 552 cu. in. (1,402.1 cu. cm) storage volume
- Door opening: 7"x 3" (17.8 x 7.6 cm)
- 2877310

E. OVERHEAD MAP BAG

2878351

RZR XP MY 11-13

100

Storage bag for maps, GPS, other small items

RZR 570 MY 12-13, RZR 800 MY 08-13, RZR S MY 09-13,

Attaches to cab frame with Velcro[®] straps

Easy to install, remove and take along

RZR 800 MY 08-13, RZR S MY 09-13, RZR XP MY 11-13, RZR 4 MY 10-13 RZR XP 4 12-13





D. SHOULDER STORAGE BAG

- Fits between seats, attaches with clips
- Interior mesh pockets store small items
- Easy to install, remove and take along

2878352

 Perfect for storing your GPS, gloves, cell phone and more while not in use

C. UNDER DASH PASSENGER BAG

Mounts under right-side dash with Velcro[®]

Easy to install or remove and take with you

Perfect for an extra set of dry gloves or goggles

Stores and protects personal items

2878353

ALL RZR MODELS

F. RZR[®] 4 SEAT REAR BAG


Clips to rear of front seat

RZR 4 MY 10-13, RZR XP 4 MY 12-13

2878354

Holds maps, cell phones or an extra set of gloves

Multiple storage pockets with easy zipper access



G. CAB FRAME CARGO BAG

- Attaches easily to the cab frame
- Multiple storage pockets with easy zipper access
 - Keeps items conveniently close
 - Perfect for storing and extra jacket or two
 - 2878415 All RZR Models



- I. RZR[®] GUN BOOT MOUNT
 - Carry 1 or 2 gun boots securely
 - Frees up space in the cargo box
 - Easy to install and remove
 - Mounts on Cab Frame Extension (see page 92)

2877320-458

- RZR 570 MY 12-13, RZR 800 MY 08-13, RZR S MY 09-13
- ! Requires Cab Frame Extension Kit see page 92 for fitment
- Under the second state of the second state of



H. SPARE TIRE HOLDER

- Mounts spare tire outside cargo box
- Keeps box open for other cargo
- Lets you always have a spare on hand
- Mounts on Cab Frame Extension Kit (see page 92)

2878563

Ι

RZR 570 MY 12-13, RZR XP MY 11-13

2877319-458

RZR 800 MY 08-13, RZR S MY 09-13, RZR XP 4 12-13

Requires Cab Frame Extension Kit (not required for RZR S MY 09-10) see page 92 for fitment,

2013

WINDSHIELDS PG. 78-79

ROOFS PG. 80-81

REAR PANELS PG. 82

DOORS PG. 83-85

CAB ENCLOSURES

STEEL PG. 86 Poly Pg. 86 Canvas Pg. 87

WINCHES PG. 88-89

BUMPERS / GUARDS PG. 90-93

WHEELS & TIRES PG. 94-95

TRACKS PG. 96-97

STORAGE PG. 98-101

LIGHTING PG. 102-104

COMFORT PG. 105-109

AUDIO PG. 110-111

PLOWS PG. 112-113

PERFORMANCE PG. 114

YOUTH / RZR 170 PG. 115

J. KOLPIN[®] GUN BOOT

- Securely protects and holds firearm
- Works with shotgun or rifle
- Padded interior, dust-proof, water-resistant

MOSSY OAK" BREAK-UP" GUN BOOT

2872677-419 All *RZR* MODELS

BLACK GUN BOOT

2872677 | All RZR MODELS

K. BED D-RING

- Creates additional tie-down points in box
- Makes securing cargo quick and easy
- Kit includes 4 D-rings and hardware

2877460 | All RZR MODELS

L. LOCK & RIDE° FLAG MOUNT

- Expansion anchor allows easy on/off
- Holds whip flag, required in some areas

2877502 All RZR Models



A. 27" DUAL STACK LED LIGHT BAR LIGHT HARNESS AND BILLET CLAMPS INCL 48, 5-watt LEDs produce 21,260 lumens

- 48, 5-watt LEDS produce 21,260 lumens
- 12 times more lighting output than stock LED headlights
- Side flood lens provides wider lighting periphery
- Fully adjustable billet mounting hardware
- High quality harness and switches
- 2879205 ALL RZR MODELS

B. 27" LED LIGHT BAR (LIGHT HARNESS AND BILLET CLAMPS INCLUDED 21, 3-watt LEDs produce 4,850 lumens 3 times more lighting output than stock LED headlights Weather proof connectors with plug-n-play harness and switch Extruded 6061 aluminum housing, with stainless steel hardware and two billet clamps Includes custom lens spotlight/floodlight combination 2878713 | ALL RZR MODELS

C. 12" LED LIGHT BAR

- 9, 5-watt LED's produce 2,100 lumens
- Provides 1.5 times more light than the stock headlights
- Weather proof connectors with plug-n-play harness
- Extruded 6061 aluminum housing, with stainless steel hardware
- Includes custom lens spotlight/floodlight combination

2878714 | ALL RZR MODELS

D. 4 LIGHT LED BAR

- Provides 720 lumens of extra light
- Has four 5-watt LEDs and stylish durable cast-aluminum housing
- Requires lighting harness (sold separately)

2878202 ALL RZR MODELS

E. 2" LED LIGHT

- Max output of 900 lumens
- Weather proof connectors with plug-n-play harness
- Die-cast aluminum housing with interlocking omni-link system and stainless steel hardware

2878715 ALL RZR MODELS

DUAL LIGHT HARNESS

- Required for installation of 2" LED light
- Connections for two LED Lights

2878770 ALL RZR MODELS

F. PIAA°† 35 WATT LIGHT

- 4" (10.2" cm) lens with 35-watt halogen bulb
- Durable black housing, custom PIAA[®] grille
- Sold individually

2876684All RZR MODELS

IJ Requires brushguard wiring harness 2877910

G. RALLY LIGHTS

4" (10.2" cm) lens with a 35-watt halogen bulb
 Sold individually
 2877335
 ALL RZR MODELS
 Requires brushguard wiring harness 2877910

LIGHTING

Shine a light. Whatever your reason - safety, style, workin' at night - auxiliary lighting on your RZR® makes sense. Use it when you need it. Use it when you want to flash some extra style. LED light bars deliver awesome big light in small packages. And look really cool.

LIGHTS: WHERE TO MOUNT THEM AND WHAT YOU'LL NEED

Auxiliary lighting is most commonly installed atop the vehicle frame or on a front brushguard. All Polaris' brushguards come with pre-drilled holes for light installation. Choose your lighting, then choose the right lighting harness for your preferred mounting location.

	27" DUA LED LIG		27" LED L	IGHT BAR	12" LED L	IGHT BAR	4 LIGHT	LED BAR	2" LEL) LIGHT	PIAA® 35	WATT LIGHT	RALLY	LIGHT	LIGHTED I	WHIP FLAG
MOUNTING LOCATION	Frame	Brushguard	Frame	Brushguard	Frame	Brushguard	Frame	Brushguard	Frame	Brushguard	Frame	Brushguard	Frame	Brushguard	Frame	Brushguard
HARNESS	Included	Included	Included	Included	Included	Included	2877910	2877910	2878770	2878770	2877910	2877910	2877910	2877910	Included	Included
RECOMMENDED CLAMP	Included	Included	Included	Included	2878798	Pre-drilled Holes	2858880	Pre-drilled Holes	2878798	Pre-drilled Holes	2878907	Pre-drilled Holes	2878907	Pre-drilled Holes	2878907	2878906

<>











F

G





WINDSHIELDS PG. 78-79

ROOFS PG. 80-81

REAR PANELS PG. 82

DOORS PG. 83-85

CAB ENCLOSURES

STEEL PG. 86 Poly Pg. 86 Canvas Pg. 87

WINCHES PG. 88-89

BUMPERS / GUARDS PG. 90-93

WHEELS & TIRES PG. 94-95

TRACKS PG. 96-97

STORAGE PG. 98-101

LIGHTING Pg. 102-104

> **COMFORT** PG. 105-109

> **AUDIO** PG. 110-111

> **PLOWS** PG. 112-113

PERFORMANCE PG. 114

YOUTH / RZR 170 PG. 115

RZH

Α.	HIGH MOUNT REAR BRAKE LIGHT Billet aluminum mounting bracket
	 Plugs directly into stock harness
	Increase visibility in dusty conditions
	 Mounts directly to cab frame or roof
	2879182 ALL RZR MODELS
в.	LED HEADLIGHT KIT
	Upgrade stock headlights to more-powerful LEDs
	 Easy-to-install, integrated way to increase lighting
	LED Headlights High and Low settings: 875/660 lumens per light
	 Kit includes both left and right light
	2878275 RZR 570 MY 12-13, RZR 800 MY 09-13, RZR 5 MY 09-13, RZR 4 MY 10-13
	LED HEADLIGHT HARNESS (REQUIRED ON LISTED MODELS)

RZR 800 MY 09-10, RZR S MY 09-10, RZR 4 MY 10 2878533

C. BRUSHGUARD WIRE HARNESS (NOT SHOWN)

Kit for mounting lights to brushguard

Includes 2 connectors, auxiliary switch

2877910	ALL RZR MODELS
---------	----------------

D. BILLET CLAMPS

- Premium look and secure, reliable performance
- Sold individually

1.75" FRAME BILLET CLAMP 2878907 ALL RZR MODELS 1.5" BRUSHGUARD BILLET CLAMP

ALL RZR MODELS 2878906

E. ADJUSTABLE ALUMINUM BILLET CLAMPS

Adjustable to fit either 1.5" or 1.75" tubing

Premium look and secure, reliable performance

Sold as pairs

2878798 ALL RZR MODELS

F. FAST CLAMP

- Attaches to rollcage for easy light mounting
- Sold individually
- ALL RZR MODELS 2858880

G. LIGHTED WHIP FLAG

- Enhances visibility; ideal for hills and dunes
- Includes wiring harness and switch
- May require 2878907 or 2878906 based on mounting location

ALL RZR MODELS

2878772







D







COMFORT/ ELECTRONICS

COMFORT/ELECTRONICS

Stay informed and stay in touch with premium electronics like the Lowrance[®] GPS that includes Polaris -exclusive off-road mapping. And connect with your riding buddies using a Chatterbox communications system.

(A) PELAM



POLARIS[®] EXCLUSIVE HIGHLY DETAILED OFF-ROAD MAPPING





WINDSHIELDS PG. 78-79

ROOFS PG. 80-81

REAR PANELS

DOORS PG. 83-85

CAB ENCLOSURES

STEEL PG. 86 POLY PG. 86 Canvas Pg. 87

WINCHES PG. 88-89

BUMPERS / GUARDS PG. 90-93

WHEELS & TIRES PG. 94-95

TRACKS PG. 96-97

STORAGE PG. 98-101

LIGHTING PG. 102-104

COMFORT PG. 105-109

AUDIO PG. 110-111

PLOWS PG. 112-113

PERFORMANCE PG. 114

YOUTH / RZR 170 PG. 115

POLARIS' XTR GPS BY LOWRANCE

- Know where you are with premium GPS
- Fully integrated custom dash mount for a clean look
- Marine grade technology to withstand rigors of harsh off-road environments
- 5" high-definition color display; eliminates sun glare
- Oversized controls for operation with gloves
- Requires installation mount (sold separately)

2879174 ALL RZR MODELS

GPS MOUNT Integrated custom mount shown above

2879175

ALL RZR MODELS

SOUTHWEST REGION HD MAP CARD (NOT SHOWN)

2879424







105

Ľ

N

Ľ

COMFORT/ ELECTRONICS

A. PERFORMANCE SEAT

- High-performance suspension seat for improved ride comfort
- Increased side bolstering to securely hold you in place
- Waxed seam construction to reduce water absorption
- Accepts stock seatbelts or aftermarket 4-and 5-point harnesses

2879177 BLACK/RED

2879333 | BLACK/WHITE

ALL RZR MODELS



POLARIS

NEW

B. TRAILERING COVER

POLARIS

A

- Made of UV stable material to protect from fading
- Ratchet strap system on the bottom to secure the cover
- Designed with pockets to work with all bumper systems, roofs and box accessories excluding the spare tire holder and gun boot

POLA

Forward trailering only

2876526

RZR 570 MY 12-13, RZR 800 MY 08-13

2877321

RZR S MY 09-13

2878540 RZR XP MY 11-13

C. PAINTABLE PLASTIC (TPO)

Kit includes rear fenders, hood, access panel and hood scoop

Panels are ready to be painted

2878359

RZR 800 MY 08-13, RZR S MY 09-13, RZR 4 MY12-13

2878547 RZR XP MY 11-13, RZR XP 4 12-13



D. CHATTERBOX

- Enjoy 2-way, Rider-to-Rider communication within a group of unlimited number of riders
- Powerful GMRS/FRS radio technology provides maximum range of up to 5 miles
- Hands-free operation voice-activated or push to talk
- Bluetooth sync to phone or audio device for audio streaming or hands-free phone operation
- High capacity Li-ion battery for 8 hours of operation and 20 hours of standby
- Noise suppression microphone with hi-fi stereo speakers for premium sound quality
- FM tuner with the capability of preset channels
- Integrates with full-face or open-faced helmets

2879180



IN-VEHICLE COMMUNICATION

VEHICLE TO VEHICLE COMMUNICATION



BLUETOOTH[®] ENABLED TO ANSWER CALL OR LISTEN TO MUSIC

E. PERFORMANCE STEERING WHEEL

- Racing-inspired design with carbon fiber wrap
- Adds a sporty look, provides sure, comfortable grip
- Requires Steering Wheel Adapter Hub (2879341; sold separately)

PERFORMANCE STEERING WHEEL

2879206 | All RZR MODELS

STEERING WHEEL ADAPTOR HUB (NOT SHOWN)

2879341 All RZR Models

F. SEAT ADJUSTMENT KIT

- Allows easy adjustment of seat location to accommodate multiple drivers
- Works with stock or Polaris* Performance Seats
- Easy 4-bolt installation

2877390 ALL RZR MODELS







DOWNLOAD OUR FREE POLARIS[®] ACCESSORIES CATALOG APP. Browse for all the latest Polaris[®] accessories, videos and links.

107

NC

COMFORT/ ELECTRONICS

A. HEATER KIT

- Increased cab comfort in cold operating conditions
- Heater unit draws heat from engine coolant to provide heat into the cab
- Coolant flow shut-off switch for fan-only operation to circulate fresh air in the cab
- Does not fit EPS models
- Heater connects to the vehicle's power supply (2878135 does not fit EPS models)

2878135	RZR 800 MY 08-10, RZR S MY 09-10, RZR 4 MY 11
2878366	RZR 800 MY 11-13, RZR S MY 11-13, RZR 4 MY 11-13

2878366	RZR 800 MY 11-13, RZR S MY 11-13, RZR 4 MY 1

B. UNDERDASH BLOCKOFF KIT

- Blocks gap between floor and under the dash
- Reduces air flow, prevents gravel and water from entering

ALL RZR MODELS 2876900

C. DEFROST KIT Directs flow of warm at the windshield to help keep it clear 2878134 ALL RZR MODELS

D. GLASS WINDSHIELD WIPER

•	Cleans windshield for improved of	f-road visibility
---	-----------------------------------	-------------------

Kit includes wiring and hardware

ALL RZR MODELS 2876854

IJ Works with Glass Windshield 2877420 page 79

E. SEALLINE[®] ELECTRONICS CASE

- Waterproof and submersible to provide the best protection
- Soft-sides with clear panel; touch screen compatible
- You can talk and hear with the phone in the case
- Available with or without output jack

Optimized for iPhone*'

2879318 WITH JACK All RZR Models

2879319 WITHOUT JACK

All RZR Models

F. OPTRIX[™] XD SPORT CASE

- Touchscreen membrane protects and allows complete phone operation while phone is in the shell
- Wide-angle lens enhances video, especially action
- Includes rubberized phone case for protection outside the shell
- Comes with flat and curved mounting plates
- Only works with iPhone[®] and iPod Touch[®]

2879421 ALL RZR MODELS



A















- clamp technology

2878797

J. HORN KIT

2877788

L. WHIP FLAG

2878799

- Integrates with Polaris[®] poly windshields

Durable billet aluminum construction with black

Fully adjustable housing to accommodate

Sold in pairs

Custom, laser-etched Polaris[®] logo

- 2879179 ALL RZR MODELS
- I. REAR VIEW MIRROR Convex design delivers wide rear view Works with all roofs, soft tops and windshields
 - 2877945 ALL RZR MODELS

K. FLOOR MATS

G. SIDE MIRRORS

powder-coated finish

different riders

- Durable, protective, thick rubber construction
- Drainage holes keep water from pooling
- Underside fasteners keep mats securely in place
- Sold in pairs
- 2877996





STORAGE PG. 98-101

LIGHTING PG. 102-104

COMFORT PG. 105-109

AUDIO PG. 110-111

PLOWS PG. 112-113

PERFORMANCE PG. 114

YOUTH / RZR 170 Pg. 115



Н

H. 3-PANEL REAR VIEW MIRROR Installs in seconds using Lock & Ride[®] locking

 Offers 4-way adjustability, no tools required Provides greatly expanded rear view Especially helpful when backing vehicle up

ALL RZR MODELS

 Complete kit, connects to electrical system Includes dash-mounted button, wiring harness

ALL RZR MODELS

 Maximizes visibility on hilly terrain Two-piece kit: 8' whip and bright flag

ALL RZR MODELS

Mount with Billet Clamps 2878907 or 2878906 page 104







Screws together for easy assembly and storage

109

AUDIO

What's on the soundtrack for your riding? It's easy to take your tunes with you using these premium audio components, all of which are designed to perform in your favorite off-road environments.

A. SSV WORKS" OVERHEAD SPEAKER SYSTEM

- Has a water-tight iPod[®]/mp3 locker; charges iPod[®]/mp3 during operation
- Includes FM radio with external antenna
- Includes two marine-grade speakers
- High output digital amp with low amp draw
- Convenient LED dome light

and a start

- Backlight display for easy operation in all conditions
- Oversized buttons for easy operation while wearing gloves

Durable fiberglass housing for reliable performance

2879231 2 SPEAKER RZR 570 MY 12-13, RZR 800 MY 08-13, RZR S MY 09-13, RZR XP MY 11-13

2879232 **4 SPEAKER**

RZR 4 MY 10-13, RZR XP 4 MY 12-13

- B. SSV WORKS[®] OVERHEAD TWO SPEAKER ADD-ON
- Double the speakers of the SSV Works[®] Overhead Speaker System (sold separately) by adding this plug and play Overhead Two-Speaker Add-On
- Includes a wiring harness to connect to either the SSV Works" Overhead Speaker System or another in-vehicle audio system
- Marine-grade speakers provide outstanding audio and durability
- 2878909

RZR 570 MY 12-13, RZR 800 MY 08-13, RZR S MY 09-13, RZR XP MY 11-13

C. PLUG AND PLAY SUB

- Produces powerful, premium-quality bass you can feel
- Marine-grade subwoofer installs in 5 minutes
- Mounts under dash, connects to SSV overhead speakers
- Durable fiberglass housing for optimal audio acoustics
- Requires SSV Works[®] Overhead Speaker System 2879231 or 2879232

2878771 ALL RZR MODELS





D. KICK PANEL SPEAKER ENCLOSURES

- Install these enclosures to hold the speakers
- Enclosures mount under dash

2878355 ALL RZR MODELS

E. JL AUDIO" MX650 6.5" SPEAKERS

- Marine-grade 6.5" (16.5 cm) woofers with .75" (1.9 cm) tweeters
- Synthetic fiber spider with progressive roll design
- DMA-optimized long-excursion design for enhanced output, bass extension and power
- UV-resistant polymer baskets
- Sold as pair

2878145 ALL R7R MODELS

F. JL AUDIO[®] RZR[®] SLAMPACK

- Includes 500-watt marine-grade amplifier, 10" (25.4 cm) marine-grade woofer and 6.5" (16.5 cm) marine-grade coaxial speakers
- Housing features 100% fiberglass construction
- Includes the iPod^{**} Kit (4013204) and mp3 jack
- Installs in the cargo box using Polaris® Lock & Ride® fixtures
- Speaker locations are optimized for maximum bass impact and sound quality

2878469

RZR 800 MY 08-13, RZR S MY 09-13, RZR 4 MY 10-13

G. JENSEN[™] RADIO HEAD UNIT MSR2010

- Premium Jensen[®] marine head unit has waterproof faceplate for reliable performance
- 4x40-watt output: Sirius^{®1}-ready
- Controls will operate iPod" and similar mp3 players (iPod" cable required; sold separately)
- Requires Radio Mount Kit (sold separately 2876897)
- Requires antenna for am/fm 2876183 (sold separately)

2879382 ALL RZR MODELS

H. RZR RADIO MOUNT KIT (NOT SHOWN)

■ Includes mounting bracket and all necessary hardware to install the Jensen[™] Unit

2876897 ALL RZR MODELS (except EPS models)

I. AUXILIARY BATTERY KIT

- Lets you install a second battery to help supply power for accessories such as lights, audio systems and winches
- Includes an isolator to keep the two batteries separate
- Mounts under driver seat
- Battery sold separately 4010630

2876696

RZR 800 MY 08-10

2878414 RZR 570 MY 12-13, RZR 800 MY 11-13, RZR S MY 11-13, RZR XP MY 11-13

2878206


RZR 4 MY 10-13. RZR XP 4 MY 12-13

- J. IPOD^{®*} CABLE (NOT SHOWN)
 - Plugs into front of Jensen[®] Head Unit
 - Works with Jensen[®] AM/FM/Radio Head Unit 2879382

2879381 ALL RZR MODELS

K. AM/FM ANTENNA (NOT SHOWN)

2876183







2013

WINDSHIELDS PG. 78-79

ROOFS PG. 80-81

REAR PANELS PG 82

DOORS PG. 83-85

CAB ENCLOSURES

STEEL PG. 86 POLY PG. 86 Canvas Pg. 87

WINCHES PG. 88-89

BUMPERS / GUARDS PG. 90-93

WHEELS & TIRES PG. 94-95

TRACKS PG. 96-97

STORAGE PG. 98-101

LIGHTING PG. 102-104

COMFORT PG. 105-109

AUDIO PG. 110-111

PLOWS PG. 112-113

PERFORMANCE PG. 114

YOUTH / RZR 170





Does not work with Low Profile Front Bumper 2878567

*

DOWNLOAD OUR FREE **POLARIS**" ACCESSORIES CATALOG APP. se for all the latest **Polaris*** accessories, videos and links

GLACIER II[®] PLOW

The Glacier II® Plow is engineered and built specifically for use on a RZR®, unlike competitors who offer ATV plows for use on utility vehicles. This plow system is strong, durable and reliable to deliver excellent performance and withstand the greater rigors of plowing using a utility vehicle such as the RZR".

- Lock & Ride[®] installation: Easy, no-tools installation/removal of plow blade
- Reinforced frame to handle the greater demands of a utility vehicle
- Designed specifically for the RZR[®]; not a generic size like most aftermarket kits
- Choose from several available blades for the most efficient plowing



3 - SELECT A LIFT METHOD	4 - SELECT A BLADE	TRACKS PG. 96-97
POLARIS [®] 4500 LB. HD PRO WINCH	66" SNO GLIDE BLADE	STORAGE
See Page 88	2878686	— PG. 98-101
POLARIS [®] 3500 LB. WINCH	60" RAZOR TWO-WAY BLADE	LIGHTING PG. 102-104
See Page 89	2875370	1. S
WARN [®] 3.0 RT WINCH	60" SNOW BLADE	COMFORT PG. 105-109
See Page 89	2876626	AUDIO
PLOW WINCH ROPE	52" SNOW BLADE	PG. 110-111
 Replaces your winch rope or cable for plowing 	2876627	PLOWS PG.112-113
 Stands up to repeated, sharp angled pulls used to lift plow blades 		P6. 112-113
 8' (243.8 cm) of .25" (.6 cm) braided rope 		PERFORMANCE PG. 114
2878483		YOUTH / RZR 170 PG. 115

SNO-GLIDE POLY BLADE INCREASE PLOWING PERFORMANCE. REDUCE IMPACT.

This innovative 66" (167.6 cm) snow blade flexes and absorbs impact to minimize stress on the vehicle while plowing. Ideal for residential use where moving and piling large amounts of snow is required, the scooped blade pushes snow forward rather than deflecting it to the side.

- Poly blade flexes and returns to shape as opposed to bending with traditional steel blades
- 66" (167.6 cm) width clears wide pack of snow easily
- Scooped design holds and pushes more snow improving snow removal efficiency
- Flexible design reduces plow blade chatter for quieter operation
- Blade won't rust, scratch or corrode
- For snow plowing only

SNO-GLIDE SKID SHOE (SOLD AS A SET)

2873423

SNO-GLIDE SERVICE PARTS

CENTER WEAR BAR

2204623

REAR STEEL SUPPORT 2204624

OUTER WEAR BARS (SOLD AS A SET)

2204625

Ĩ

PERFORMANCE

PERFORMANCE

Trophy time. Give your ride winning performance with premium suspension kits from the ride masters at v^{er} and Walker Evans^{er}. Or install a power steering kit for smooth, easy steering. Enjoy the view from the front of the pack.

Α.	EPS KIT	A
	 Electric Power Steering (EPS) delivers smooth, easy steering 	
	 Variable Assist for easier steering at lower speeds and greater responsiveness at higher speeds 	Ť
	EPS lets you ride all day with less fatigue	_
	2878905 RZR 570 MY 11-13, RZR 800 MY 11-13, RZR 5 MY 11, RZR 4 MY 12-13	
	2878204 RZR 800 MY 09-10, RZR S MY 09-10	_
	2878522 RZR XP MY 11-13, RZR XP 4 MY 12-13	
в.	LONG TRAVEL KIT	1 14 1 K
	 Transforms your RZR[®] into a RZR[®] S 	
	 Adds extra suspension travel for sport riding 	
	 Includes upper/lower control arms, half-shafts, rear torsion bar, front steering rack, brake lines, all hardware 	в
	 Dealer install only, Polaris[®] recommends use only with 12" (30.5 cm) wheels 	
	2877312	
	RZR 800 MY 09-13	
	U Requires additional shocks 2877313 or (2877835 & 2877789)	
с.	FOX [®] PODIUM X SHOCKS	
	 Piggyback reservoir 	
	Preload and compression adjustable	
	Set of 4 per kit, fully assembled with springs	
	Ready to bolt on	
	2877313 RZR 800 with Long Travel Kit MY 09-13	
).	 WALKER EVANS[™] SHOCKS Features 2" (5.1 cm) bore, full preload, 16 click adjustment for compression tuning 	
	Anti-fade oil developed from years of desert racing	
	 Heat-treated stainless steel shocks 	
	 Billet anodized aluminum reservoir 	_
	Shocks sold separately, springs included	C
	FRONT SHOCKS	
	2876898 RZR 800 MY 08-13	
	2877835 RZR S MY 09-13	
	REAR SHOCKS	S.
	2876899 RZR 800 MY 08-13	E.
	2877789 RZR S MY 09-13	
	RZR [®] XP EXHAUST BY YOSHIMURA [®]	-
	 Optimal power and exhaust note with minimal sound increase 	
	Made of high-strength stainless steel	
	 Uses stock heat shield for maximum reliability 	
	Includes USFS certified spark arrestor	
	2878802	

RZR XP MY 11-13, RZR XP 4 MY 12-13









170 YOUTH YOUTH

Big fun for little riders. Give a *RZR*[®] 170 go-anywhere protection with a windshield, brushguard or skid plate. Or peg the fun meter for riders 14 and up with a Big Wheel Kit. It's how the cool kids roll.





A. RZR[°] 170 BIG WHEEL KIT

- Front 22"x7"x10" (55.9 x 17.8 x 25.4 cm) Duro Blackhawk Tires
- Rear 22"x10"x10" (55.9 x 25.4 x 25.4) Duro Blackhawk Tires
- Two 10"x5" (25.4 x 12.7 cm) Spun Aluminum Wheels
- Two 10"x8" (25.4 x 20.3 cm) Spun Aluminum Wheels
- Full Underbody Skid Plate (2878343) included
- 15 T and 36 T Sprockets with a 520 O-ring Chain
- Y12 usage (No riders under 12 years old with this kit)

2878331 RZR 170 MY 09-13



C. RZR[®] 170 HALF WINDSHIELD

- Provides protection from rain, debris, branches
- Installs easily and securely
- Retains open-air riding environment
- Adds sporty style
- 2877684

RZR 170 MY 09-13



- - - - Easy bolt-on installation

2877813 RZR 170 MY 09-13





WINDSHIELDS PG. 78-79

ROOFS PG. 80-81

REAR PANELS PG. 82

DOORS PG. 83-85

CAB ENCLOSURES

STEEL PG. 86 POLY PG.86 Canvas Pg.87

WINCHES PG. 88-89

BUMPERS / GUARDS PG. 90-93

WHEELS & TIRES PG. 94-95

TRACKS PG. 96-97

STORAGE PG. 98-101

LIGHTING PG. 102-104

COMFORT PG. 105-109


AUDIO PG. 110-111

PLOWS PG. 112-113

PERFORMANCE PG. 114

YOUTH / RZR 170 Pg. 115

D. RZR[®] 170 FRONT BRUSHGUARD Strong, tough and protective Protects front end of vehicle from impacts Styling and finish complement vehicle's sporty styling



E. RZR[®] 170 SOFT TOP

B. RZR[®] 170 SKID PLATE

2878343 RZR 170 MY 09-13

3-piece construction for full coverage

Extends full length of undercarriage Tough, durable .200-thick polypropylene

- Adds sporty styling and offers protection
- Provides shade for riders
- Protects against rain and overhead branches, etc.
- Easy installation

2877685 RZR 170 MY 09-13



115

ľ

N

Ľ

MAKE IT YOURS POLARIS ACCESSORIES. THE DESIGN IS YOURS.



2013 FEATURED ACCESSORIES

POLARIS HID

POLARIS[®] HD 3500 LB. WINCH

Heavy-duty pulling power.

SEE PAGES 118-119

GLACIER® III PLOW SYSTEM

The Ultimate Sportsman® Plow System.

SEE PAGE 121

NEW

ITP^{®†} MUD LITE XTR TIRES

Superior traction in all trail and mud situations.

SEE PAGES 130-131



All-New Scrambler® with all-new accessories.

SEE PAGES 146-147



DOWNLOAD OUR FREE POLARIS[®] Accessories catalog APP.

Browse for all the latest **Polaris**® accessories, videos and links.

Available on the App Store

Scan this code or go to www.polaris.com/catalogs to download the app



WINCHES

Power where you need it. Anywhere. These are the most durable, most dependable winches. They'll serve up stump-pulling, buddy-rescuing power when and where you need it, season after season. S. Martines and





A. POLARIS[®] HD 3500 LB.WINCH

Delivers industry-leading quality, durability and performance for the most reliable pulling and lifting in all conditions.

- Cut steel gears provide improved driveline durability
- Steel spool handles extreme winch loads
- 50' (15.2 m) of .1875" (.5 cm) synthetic rope
- Near-silent free spool operation 40% quieter
- High-quality sealed motor and drivetrain
- Low-voltage contactor for increased range of winch operation
- Includes everything needed for installation

2878789

Sportsman XP 550/850 MY 09-13. Sportsman Touring MY 10-13. Sportsman X2 500/850 MY 10-13, Sportsman 400/500/800 MY 11-13, Sportsman Touring 500 MY 11-13, Sportsman Big Boss MY 11-13, Scrambler XP 850 MY13

2878791

Sportsman 500/600/700/800 MY 05-10, Sportsman Big Boss MY 05-10, Sportsman X2 500/800 MY 06-09, Sportsman Touring 500/800 MY 08-10

■ Scrambler XP[®] 850 requires winch wiring kit 2879387



B. POLARIS[®] HD 2500 LB. WINCH

- Reduced noise with industry leading free spool operation
- Delivers 2,500 lb. [1,134 kg] rated line pull
- 50' [15.2 m] of cable
- Includes handlebar switch, roller fairlead, hook and strap
- Sealed motor and gear train allow for flawless operation in extreme conditions
- Pre-wired for Polaris* vehicles means easy installation
- Permanent magnet motor provides heavy-duty torque for increased pulling power
- Cam action disengages gear system for near silent free-spooling
- Mechanical and dynamic brake offers increased control and prevents rollback

2878790

Sportsman XP 550/850 MY 09-13, Sportsman Touring 550/850 MY 10-13, Sportsman X2 550/850 MY10-13, Sportsman 400/500/800 MY11-13, Sportsman Touring 500 MY 11-13, Sportsman Big Boss MY 11-13, Scrambler XP 850 MY 13

2878792

Sportsman 500/600/700/800 MY 05-10, Sportsman Big Boss MY 05-10, Sportsman X2 500/800 MY 06-09, Sportsman Touring 500/800 MY 08-10

Scrambler XP[®] 850 requires winch wiring kit 2879387



C. POLARIS[®] 1500 LB. WINCH

- A compact winch that fits our mid-size Sportsmans*
- Hard-working 1,500 lb. (680 kg) rated pull
- 45' (13.7 m) of cable

C

- Handlebar-mounted rocker switch
- Uses roller fairlead for smooth operation

2876639

Sportsman 300/400, Hawkeye MY 09-10

2877976

Scrambler, Trail Blazer MY 10-13



- D. WARN[®] 3.0 RT WINCH
- Designed exclusively for the Polaris[®] Sportsman[®]
- Delivers an incredible 3,000 lb. (1,360.8 kg) rated pull
- 50' (15.2 m) of cable
- Includes handle bar switch, roller fairlead, hook and strap

2878396

Sportsman XP 550/850 MY 09-13, Sportsman Touring 550/850 MY 10-13, Sportsman X2 550/850 MY 10-13, Sportsman Big Boss MY 11-13, Sportsman 400/500/800 MY 11-13, Scrambler XP 850 MY13

2876819

Sportsman 500/600/700/800 MY 05-10, Sportsman Big Boss MY 09-10, Sportsman X2 500/800 MY 06-09, Sportsman Touring 500/800 MY 08-10

🤨 Scrambler XP" 850 requires winch wiring kit 2879387

D





F

E. POLARIS[®] PRO HD WINCH UPGRADE KIT

- Auto-Stop technology stops winch to eliminate stress on driveline components
- Winch stops when Auto-Stop Collar on rope contacts fairlead
- Auto-Stop prevents overlifting of plows, over-retrieving on pulls
- Corrosion-free, polished aluminum hawse fairlead

2879149 Polaris HD 2500 & 3500 lb. Winches

URequires use of synthetic rope

F. POLARIS[®] WIRELESS WINCH REMOTE

- Operates winch wirelessly within 50' (15.2 m) of ATV
- Plugs directly into Polaris[®] Winch wire harness
- Red LED light indicates remote is transmitting
- Includes remote holster with belt clip

2877221

Polaris or Polaris Warn ATV Winch Kits











H. WINCH ROPE

- 50' (15.2 m) of strong synthetic rope with superior flexibility and wear resistance
- Maximum strength-to-weight ratio
- Stronger than cable, and it floats
- Superior flex and wear resistance

2875791

Polaris HD 2500 & 3500 lb. Winches

50 FT STEEL WINCH CABLE

2878890

Polaris HD 2500 & 3500 lb. Winches

PLOW WINCH ROPE

- Replaces your winch rope or cable for plowing
- Stands up to repeated, sharp angled pulls used to lift plow blades
- 8' (243.8 cm) of .25" (.6 cm) braided rope

2878483

Polaris HD 2500 & 3500 lb. Winches

- K. POLARIS[®] WINCH CONTACTOR 4013465
- L. SCRAMBLER[®] 850 WINCH WIRING KIT (NOT SHOWN) 2879387

WINCHES PG. 118-119

PLOWS PG. 120-123

BUMPERS/GUARD

LIGHTING PG. 128-129

WHEELS & TIRES PG. 130-131

TRACKS PG. 132-133

WINDSHIELDS PG. 134-135

RACKS PG. 136-137

STORAGE PG. 138-142

HUNTING Pg. 143

COMFORT/ ELECTRONICS PG. 144-145

SCRAMBLER XP 850 PG. 146-147

SPORT PG. 148-149





*After plow mount has been installed.

- contact with the ground first for efficient plowing



SELECT A MOUNT

SELECT A MOUNT PLATE

2- SELECT

GLACIER[®] III PLOW MOUNT

GLACIER[®] III PLOW FRAME 2878228

All Sportsman models

2878229 Sportsman XP 550/850 MY 09-13, Sportsman Touring 550/850 MY 10-13, Sportsman X2 550/850 MY 10-12, Scrambler 850 MY 13

2878386

Sportsman 400/500/800 MY 11-13, Sportsman Touring 500/800 MY 08-13, Sportsman Big Boss MY 11-13, Sportsman X2 500/800 MY 07-09, Sportsman 450/500 MY 05-10 2878591

Sportsman 600/700/800 MY 05-10, Sportsman Big Boss MY 06-10

HAWSE FAIRLEAD PLOW & LINK 2878487

Sportsman (All) Non-XP Required for MY 05-10

Recommend using Coil Spring Spacers 2872655,sold in pairs.

PLOWS **GLACIER[®] PLOW SYSTEM**

Get pushy. Crush big plowing jobs like a pro. You'll plow like a pro with any of these durable, productive, easy to install plow systems. Installing the blade is easy with Lock & Ride[®]. You'll get to work and polish off the biggest jobs in no time.



GLACIER[®] III PLOW

TWO GLACIER[®] PLOWS RUN DEEP IN FEATURES

GLACIER® III PLOW SYSTEM

- For pushing deep snow in larger areas
- Once plow mount is installed, it's easily attaches with minimal physical effort
- Lock & Ride[®] technology makes it easy to attach the plow blade and frame to the Sportsman" without tools
- Mid-mount design provides increased control and traction when pushing heavy snow
- Strong and durable tube construction ensures dependable performance
- Innovative engineering creates increased ground clearance for plow mount plate, so base of blade consistently makes contact with the ground first for efficient plowing performance

SNO-GLIDE POLY BLADE INCREASE PLOWING PERFORMANCE, REDUCE IMPACT.

This innovative 66" (167.6 cm) snow blade flexes and absorbs impact to minimize stress on the vehicle while plowing. Ideal for residential use where moving and piling large amounts of snow is required, the scooped blade pushes snow forward rather than deflecting it to the side.

- Poly blade flexes and returns to shape as opposed to bending with traditional steel blades
- 66" (167.6 cm) width clears wide pack of snow easily
- Scooped design holds and pushes more snow, improving snow removal efficiency
- Flexible design reduces plow blade chatter for quieter operation
- Blade won't rust, scratch or corrode
- For snow plowing only

Scoop design holds and oushes more snow <u>48</u>"

Lock & Ride® technology: Install or remove the plow blade guickly and easily without tools

Choose from several blades for snow plowing or versatile snow/dirt capabilities

Mounting plates engineered specifically for Polaris[®] Sportsman[®] models

GLACIER® II PLOW

GLACIER® II PLOW SYSTEM

For lift height and compact storage

A versatile plow system with outstanding range of motion

Reinforced plow frame and pivot box for 40% increased strength

Best for applications that require increased lift height of 20"+

DESIGN YOUR PLOW



POLARIS[®] 3500 LB. WINCH SEE PAGE

POLARIS[®] 2500 LB. WINCH SEE PAGE 119

POLARIS[°]1500 LB. WINCH SEE PAGE 119

WARN® 3.0 RT WINCH SEE PAGE 119

PLOW WINCH ROPE 2878483

US-10 Sportsman[®] models require the Auto-Stop Fairlead, synthetic rope or 2878483 Plow Winch Rope. A standard metal cable may not be used.

4- SELECT PLOW BLADE

66" SNO-GLIDE BLADE 2878686

60" RAZOR TWO-WAY BLADE 2875370

56" ONE-WAY BLADE W/ DEFLECTOR 2872684

60" SNOW BLADE 2876626

52" SNOW BLADE 2876627

48" SNOW/DIRT BLADE 2876814

N RTSMA 1

GLACIER® II PLOW

INCREASED POWER. INCREASED PERFORMANCE.

- Front-mount design provides greatest maximum lift height and more compact design accommodates easier storage
- A versatile plow system with outstanding range of motion
- Reinforced plow frame and pivot box for 40% increased strength
- Choose from several blades for snow plowing or versatile snow/dirt capabilities
- Best for applications that require increased lift height of 20"+
- Mounting plates are engineered specifically for Polaris[®] Sportsman[®] models
- **I** Glacier II does not fit with a track system installed





All Sportsman models

SELECT A FRAME



SELECT A MOUNT PLATE

GLACIER[®] II PLOW MOUNT 2876593 Sportsman XP 550/850 MY 09-13, SportsmanTouring 550/850 MY 10-13,

Sportsman X2 550/850 MY 10-13, Scrambler 850 MY 13 2878823

Sportsman 400 MY 11-13, Sportsman 500/600/700/800 MY 05-13,

Sportsman Touring 500/800 MY 08-13, Sportsman Big Boss MY 09-13, Sportsman X2 500/800 MY 07-09

HAWSE FAIRLEAD PLOW & LINK

2878487 Sportsman 500/600/700/800

Recommend using Coil Spring Spacers 2872655, sold in pairs.

SELECT A FRAME	3- SELECT A LIFT METHO
GLACIER® II PLOW FRAME	POLARIS [®] 3500 LB. WINCH
2878821	SEE PAGE 118

DESIGN YOUR PLOW

RIS' 3500 LB. WINCH AGE 118 POLARIS[®] 2500 LB. WINCH

SEE PAGE 119 POLARIS[®] 1500 LB. WINCH SEE PAGE 119

WARN" 3.0 RT WINCH SEE PAGE 119

PLOW WINCH ROPE 2878483

סכ	4- SELECT PLOW BLADE
I	66" SNO GLIDE BLADE
	2878686
ı	60" RAZOR TWO-WAY BLADE
	2875370
	56" ONE-WAY BLADE W/ DEFLECTOR
	2872684
	60" SNOW BLADE
	2876626
	52" SNOW BLADE
	2876627

CHOOSE THE RIGHT BLADE Select the plow blade that's right for the way you plow.

BEST FOR MOVING AND PILING LARGE AMOUNTS OF SNOW

BEST FOR THROWING SNOW TO ONE SIDE OF A DRIVEWAY

🚦 Save the wear on your winch cable or rope with 2878483 Plow Winch Rope

CLEARING SNOW FROM LONG DRIVEWAYS

PLOWING SNOW OR GRAVEL TO EITHER SIDE OF A DRIVEWAY

66" SNO-GLIDE BLADE

60", 52", 48" SNOW BLADES

17

12'

BEST FOR

TWO-WAY BLADE

18

BEST FOR

18

ONE-WAY BLADE

48" SNOW/DIRT BLADE 2876814



A. 60" PLOW BLADE SNOW DEFLECTOR

- Designed for easy on and off

2871808

- **B. SIDE PANEL DEFLECTORS**
- Helps confine snow, boosting plow capacity
- Designed for easy on and off
- Fits 48" (121.9 cm), 52" (132.1 cm), 60" (152.4 cm) blades
- Sold as a pair

2872061

C. STANDARD WEAR BARS Replaces stock wear bar for snow blades

60" STANDARD WEAR BAR

2871806

52" STANDARD WEAR BAR 2877210

48" STANDARD WEAR BAR

2871805

V-PLOW STANDARD WEAR BAR 2871980

- D. SUPER HEAVY-DUTY WEAR BARS Made of hardened steel for serious plowing
- Lasts longer than standard wear bars

60" HEAVY-DUTY WEAR BAR

2873426

48" HEAVY-DUTY WEAR BAR 2873425

CENTER WEAR BAR 2204623

2204624



G

Е

Helps confine snow, boosting plow capacity

2873423

F. HEAVY-DUTY FRONT SUSPENSION SPRINGS

2876153

All Sportsman models MY 05-13

G. COIL SPRING SPACER

 Weight of plow compresses front suspension Spacer reduces compression, increases leverage Use in single or multiple pairs for greater lift

2872655

REAR STEEL SUPPORT







E. SUPER HEAVY-DUTY SKID SHOES

 Helps prevent blade wear Hardened steel for industrial strength More durable than stock skid shoes

Stiffer springs replace stock springs Ideal for carrying heavier loads Increases lift while snow plowing



Ι

H. FRONT SPRING PRE-LOAD ADJUSTERS

- Everything you need to adjust spring pre-load
- Helps you match suspension to load

2876463

Sportsman 500, 600, 700, 800 MY 05-13

J. REAR TIRE CHAINS

I. PLOW MARKER

 Helps driver monitor plow blade position Sold as a pair

2872726

Size C, for 25" (63.5 cm) or 26" (66 cm) tires 2877952

WINCHES PG. 118-119

PLOWS PG. 120-123

BUMPERS/GUARDS PG. 124-127

2013

LIGHTING PG. 128-129

WHEELS & TIRES G. 130-131

TRACKS PG. 132-133

WINDSHIELDS PG. 134-135

RACKS PG. 136-137

STORAGE PG. 138-142

HUNTING PG. 143

COMFORT/ Electronics PG. 144-145

SCRAMBLER XP 850 PG. 146-147

SPORT PG. 148-149

SNO-GLIDE SERVICE PARTS

OUTER WEAR BARS (SOLD AS A SET) 2204625

SKTD SHOFS 2204701



IJ

L L

1



BUMPERS/GUARDS

Tougher than nails? Nope, tougher. Add the protection of a bumper or brushguard and your ATV will withstand anything the off-road world can dish out. Rugged good looks and nail-bending toughness.



A. SPORTSMAN XP° DELUXE BRUSHGUARDS

- Provides your Sportsman" with additional protection from trail hazards
- Distinctive off-road styling helps you customize your ride
- Durable black wrinkle powder-coating for long-lasting, scratch-resistant finish
- Front bumpers have integrated mounting locations for accessory lighting
- Integrated mounting locations for easy installation
- Integrates with all Polaris[®] plow systems and winches

FRONT BRUSHGUARD

2876595 | Black Wrinkle | Sportsman XP 550/850 MY 09-13, Sportsman Touring 550/850 MY 10-13, Sportsman X2 550/850 MY 10-13

REAR BRUSHGUARD

2876597 | Black Wrinkle | **Sportsman XP 550/850** MY 09-13

B. SPORTSMAN XP® EXTREME BRUSHGUARDS

- Provides your Sportsman[®] with additional protection from trail hazards
- Distinctive off-road styling helps you customize your ride
- Durable black wrinkle powder-coating for long-lasting, scratch-resistant finish
- Front bumpers have integrated mounting locations for accessory lighting
- Integrated mounting locations for easy installation
- Integrates with all Polaris[®] plow systems and winches

2876596 | Black Wrinkle

Sportsman XP 550/850 MY 09-13, Sportsman Touring 550/850 MY 10-13, Sportsman X2 550/850 MY 10-13

REAR BRUSHGUARD

2876607 | Black Wrinkle | Sportsman XP 550/850 MY 09-13

C. DELUXE BRUSHGUARDS

- Provides your Sportsman" with additional protection from trail hazards
- Distinctive off-road styling helps you customize your ride
- Durable black wrinkle powder-coating for long-lasting, scratch-resistant finish
- Front bumpers have integrated mounting locations for accessory lighting
- Integrated mounting locations for easy installation
- Integrates with all Polaris[®] plow systems and winches

FRONT BRUSHGUARD

2878669 | Black Wrinkle | Sportsman 400/500/800 MY 11-13, Sportsman Touring 500 MY 11-13, Sportsman Big Boss MY 11-13

REAR BRUSHGUARD

2878670 | Black Wrinkle | Sportsman 400/500/800 MY 11-13



BUMPERS/ GUARDS



A. SPORTSMAN[®] TOURING REAR BRUSHGUARD

- Designed specifically for the Sportsman Touring*
- Adds heavy-duty rear protection and a custom look

2878324 | Black Wrinkle | Sportsman Touring 550/850 MY 10-13



- B. SPORTSMAN X2° REAR BUMPER
- Designed specifically for the Sportsman X2[®]
- Adds style and rear protection

2877686 | Black Wrinkle Sportsman X2 MY 06-13



C. DELUXE FRONT BRUSHGUARD

- Gives the grill and headlights added protection
- Creates a custom look that sets your Sportsman" apart
- Integrates with any winch or plow system

 2876102-418
 Black Wrinkle

 Sportsman 500/600/700/800 MY 05-10, Sportsman X2 500/800 MY 05-10,

 Sportsman Touring 500/800 MY 05-10, Sportsman 6x6 MY 09-10





DOUBLE TUBE FRONT BRUSHGUARD
 Double 2" (5.1 cm) diameter tubes make for one tough brushguard

Unique styling says "get out of the way"

2878043 Black Wrinkle

Sportsman 500/600/700/800 MY 05-10, Sportsman X2 500/800 MY 05-10, Sportsman Touring 500/800 MY 05-10, Sportsman 6x6 MY 09-10

E. REAR BRUSHGUARD

A great addition in both form and function

Tough, 2" (5.1 cm) diameter tubing

2878046 Black Wrinkle

Sportsman 500/600/700/800 ${\rm MY\,05\text{-}13},$ Sportsman 400 ${\rm MY\,11\text{-}13}$



- F. BODY GUARD
 - Provides outstanding protection for front and rear fenders
 - Strong and durable 16-gauge, 1.5" (3.8 cm) tube construction

2878341 | Black Wrinkle | Sportsman XP 550/850 MY 09-13

! Does not fit with Sportsman XP[®] Fender Flare Kit 2878687



H. HANDGUARDS

- Protects your hands from branches and cold air
- Made of strong, injection-molded plastic

Includes mounting hardware

2875709-177

Sportsman (including 300/400) MY 07-13, Sportsman XP MY 09-13, All Sportsman X2 MY 07-13, All Sportsman Touring MY 08-13, Scrambler XP 850 MY 13 2874871-177

Sportsman except 6x6 and Sportsman 300/ 400 MY 01-06



2013

WINCHES PG. 118-119

PLOWS PG. 120-123

BUMPERS/GUARDS PG. 124-127

LIGHTING PG. 128-129

WHEELS & TIRES PG. 130-131

TRACKS PG. 132-133

WINDSHIELDS PG. 134-135

RACKS PG. 136-137

STORAGE PG. 138-142

HUNTING Pg. 143

COMFORT/ ELECTRONICS PG. 144-145

SCRAMBLER XP 850 PG. 146-147

SPORT PG. 148-149

G. FENDER FLARE KIT

- Provides an additional 3" of coverage for extra protection from mud and water
- Ideal for ATVs running accessory wheels with wider offsets
- Provides a custom look to your Sportsman XP*

2878687

Sportsman XP 550/850 MY 09-13



I. ALUMINUM A-ARM GUARD

- Provides additional protection for shafts and A-arms
- Strong, durable stamped aluminum construction
- Easy bolt-on design

FRONT A-ARM GUARD

2877681 Sportsman XP 550/850 MY 09-13, Sportsman Touring 550/850 MY 10-13, Sportsman X2 550/850 MY 10-13, Scrambler XP 850 MY 13

REAR A-ARM GUARD

2877682 Sportsman XP 550/850 MY 09-13, Sportsman Touring 550/850 MY 10-13, Sportsman X2 550/850 MY 10-13, Scrambler XP 850 MY 13



LIGHTING

Install auxiliary lighting and you'll find countless ways to put it to good use. Light up the trail, the job, the campsite, the party. Easy installation and outstanding illumination.

ALL'AN TONION YE. D.

A. 12" LED LIGHT BAR

- 9, 5-watt LED's produce 2,100 lumens
- Provides 1.5 times more light than the stock headlights
- Weather proof connectors with plug-n-play harness
- Extruded 6061 aluminum housing, with stainless steel hardware
- Includes custom lens spotlight/floodlight combination

2878714 **Polaris Front Brushguards**

B. 4 LIGHT LED BAR

- Provides 720 lumens of extra light
- Has four 5-watt LEDs and stylish durable cast-aluminum housing

Requires lighting harness (sold separately)

2878202

Polaris Front Brushquards

C. 2" LED LIGHT

- Max output of 900 lumens
- Weather proof connectors with plug-n-play harness
- Die-cast aluminum housing with interlocking omni-link system and stainless steel hardware

2878715 Polaris Front Brushquards

DUAL LIGHT HARNESS

2878770

- Required for installation of 2" LED light
- Connections for 2 LED Lights





В



D. PIAA°+ 35 WATT LIGHT

- 4" (10.2" cm) lens with 35-watt halogen bulb
- Durable black housing, custom PIAA^{**} grille
- Sold individually
- 2876684

Polaris Front Brushguards

E. RALLY LIGHT

- 4" (10.2" cm) lens with a 35-watt halogen bulb
- Sold individually

2877335

Polaris Front Brushguards

F. FRONT BUMPER WIRE HARNESS (NOT SHOWN)

2877910 All Sportsman/Sportsman XP models

G. LIGHTED WHIP FLAG

- Enhances visibility: ideal for hills and dunes
- Includes wiring harness and switch
- May require 2878907 or 2878906 based on mounting location

2878772

All Sportsman/Sportsman XP mode

H. LED HEADLIGHT KIT

- Upgrade stock headlights to more powerful LEDs
- Easy-to-install, integrated way to increase lighting
- LED Headlights High and Low settings: 875/660 lumens per light
- Kit includes both left and right light

2878542

Sportsman 400/500/800 MY 11-13, Sportsman XP MY 09-13

LED HEADLIGHT HARNESS

2878624

Sportsman 400/500/800 MY 11, Sportsman XP MY 09-11

MODEL	HARNESS KIT REQUIRED
Sportsman XP MY 09-13	2878624
Sportsman 400/500/800 MY 11-13	2878624

I. BILLET CLAMP

- Premium look and secure, reliable performance
- Sold individually

2878906

All Sportsman/Sportsman XP models

J. ADJUSTABLE ALUMINUM BILLET CLAMPS

- Adjustable to fit either 1.5" or 1.75" tubing
- Premium look and secure, reliable performance

Sold as pairs

2878798

All Sportsman/Sportsman XP models

K. FAST CLAMP

Attaches securely for easy light mounting

Sold individually

2858880

All Sportsman/Sportsman XP models

LIGHTS: WHERE TO MOUNT THEM AND WHAT YOU'LL NEED

Auxiliary lighting is most commonly installed on top of the vehicle frame or on a front brushguard. All Polaris® brushguards come with pre-drilled holes for light installation. Choose your lighting, then choose the right lighting harness for your preferred mounting location.

	12" LED LIGHT BAR	4 LIGHT LED BAR	2" LED LIGHT	PIAA° 35 WATT LIGHT	RALLY LIGHT
MOUNTING LOCATION	Brushguard	Brushguard	Brushguard	Brushguard	Brushguard
HARNESS	Included	2877910	2878770	2877910	2877910
RECOMMENDED CLAMP	-	-	-	-	-









J



K

G

LIGHTED WHIP FLAG Brushguard Included 2878906

2013 WINCHES PG. 118-119

PLOWS PG. 120-123

BUMPERS/GUARDS PG. 124-127

LIGHTING PG. 128-129

WHEELS & TIRES PG. 130-131

TRACKS PG. 132-133

WINDSHIELDS PG. 134-135

RACKS PG. 136-137

STORAGE PG. 138-142

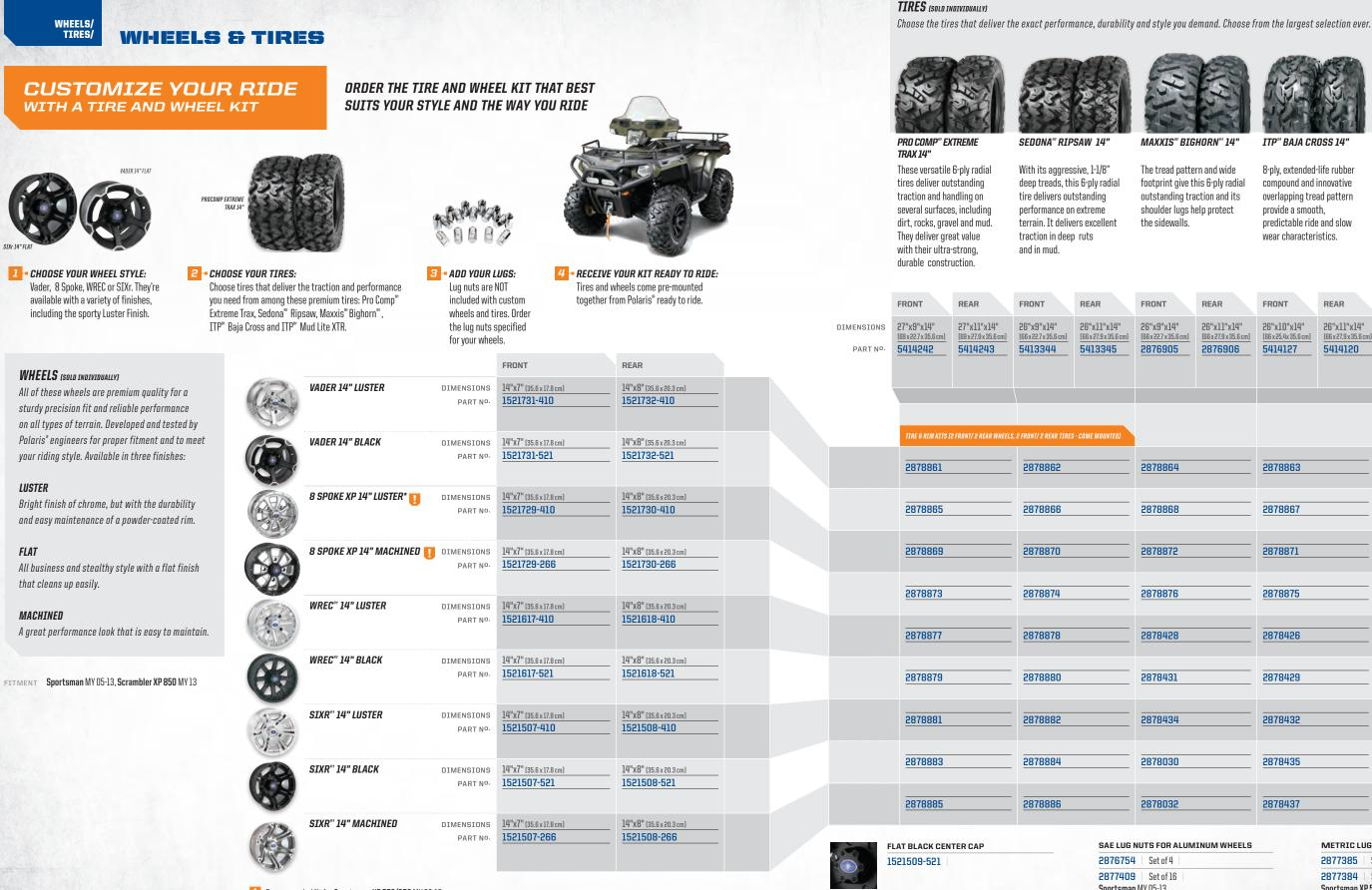
HUNTING PG. 143

COMFORT/ Electronics Pg. 144-145

SCRAMBLER XP 850 PG. 146-147

SPORT PG. 148-149

1 2 U



Recommended fit for **Sportsman XP 550/850** MY 09-13, Sportsman Touring 550/850 MY 10-13, Sportsman X2 550/850 MY 10-13, Scrambler XP 850 MY 13



MAXXIS" BIGHORN" 14"

The tread pattern and wide footprint give this 6-ply radial outstanding traction and its shoulder lugs help protect the sidewalls.

F



ITP" BAJA CROSS 14"

8-ply, extended-life rubber compound and innovative overlapping tread pattern provide a smooth, predictable ride and slow wear characteristics.





ITP[®] MUD LITE XTR

Aggressive tread design features 1-1/8" deep, angled grooves for superior traction in all trail or mud situations. 6-ply radial construction offers a tire with a smooth ride and long life.

RONT	REAR	FRONT	REAR	FRONT	REAR
6"x9"x14" 6x22.7x35.6cm) 876905	26"x11"x14" (66x27.9x35.6cm) 2876906	26"x10"x14" (66x25.4x35.6cm) 5414127	26"x11"x14" (66x27.9x35.6cm) 5414120	27"x9"x14" (69x22.7x35.6cm) 5414674	27"x11"x14" (69x27.9x35.6 cm) 5414675
				Not Recommended fo	or Sportsman XP
878864		2878863		2879389	
878868		2878867		2879390	
878872		2878871		N/A	
878876		2878875		N/A	
878428		2878426		2879391	
878431		2878429		2879392	
878434		2878432		2879393	
878030		2878435		2879394	
878032		2878437		2879395	

SAE LUG NUTS FOR ALUMINUM WHEELS

2876754 Set of 4 2877409 | Set of 16 Sportsman MY 05-13

CHROME CENTER CAP

1521509-410

METRIC LUG NUTS FOR ALUMINUM WHEELS 2877385 Set of 4 2877384 Set of 16 Sportsman XP 550/850 MY 09-13, Sportsman Touring 550/850 MY 10-13, Sportsman X2 550/850 MY 10-13, Scrambler XP 850 MY 13

LIGHTING PG. 128-129

WINCHES PG. 118-119

PLOWS PG. 120-123

BUMPERS/GUARDS PG. 124-127

2013

WHEELS STIRES PG. 130-131

TRACKS PG. 132-133

WINDSHIELDS PG. 134-135

RACKS PG. 136-137

STORAGE PG. 138-142

HUNTING PG. 143

COMFORT/ Electronics Pg. 144-145

SCRAMBLER XP 850 PG. 146-147

SPORT PG. 148-149

RTSM In

TRACKS **PROSPECTOR' PRO TRACK SYSTEM**

The Prospector® Pro is the ultimate ATV track system in all snow conditions. This track system features gearing to optimize traction and protect the driveline/engine, and it has an extra wide footprint for optimized traction and flotation. Specifically designed for a perfect fit on your ATV.

- Go-anywhere capability superior traction and floatation to get to your job or destination
- Optimized gearing for maximum traction and operating RPM and to protect your driveline
- Large-diameter wheels deliver improved approach angle to handle the toughest obstacles
- Spring-loaded anti-rotation system keeps tracks in constant contact with the ground
- Optimized contact patch and track design for reduced steering effort

NOTE:

Always operate vehicle in AWD when using track systems

Optimized gearing for superior low-end performance and true AWD

> Features large-diameter corner wheels to increase the approach angle and easily clear obstacles

DESIGN YOUR TRACKS

Sportsman XP 550/850 MY 09-13, Sportsman Touring

Sportsman X2 550/850 MY 10-13, Scrambler 850 MY 13

Sportsman X2 500/800 MY 08-13, Sportsman Touring

SELECT A MOUNT

550/850 MY 10-13,

2878059

2876880

2876659

2876881 Sportsman X2 MY 06-07

500/800 MY 08-13

PROSPECTOR[®] TRACK MOUNTS

Sportsman 500/600/700/800 MY 05-13



<mark>2</mark>- SELECT A KIT

- PROSPECTOR[®] PRO-S TRACK KIT
- Fine-tuned gear ratio to optimize track spin
- Long rear footprint for superior flotation
- Requires Mount Kit

2877539

Sportsman (except Sportsman 300/400) MY 05-13, Scrambler 850 MY 13

Does not fit Glacier III or Glacier II Plows

PROSPECTOR[®] PRO-S UPDATE KIT

- Allows updating a Prospector® Pro to a Pro-S
- Improved gear ratio and longer rear footprint

2877540

All Prospector Pro Track Kits

PROSPECTOR[®] PRO 6x6 TRACK KIT

- This track kit provides the ultimate in traction and floatation on snow
- Front tracks easily clear obstacles, steer easily
- Extended rear tracks deliver outstanding flotation
- Optimized gearing ensures full true AWD performance
- Includes mounts and tracks

2878421 Sportsman Big Boss MY 09-13

Does not fit Glacier III or Glacier II Plows



Spring loaded anti-rotation, incredible traction and flotation, longer wear and less maintenance



WINCHES PG. 118-119

PLOWS PG. 120-123

BUMPERS/GUARD PG. 124-127

LIGHTING PG. 128-129

WHEELS & TIRES PG. 130-131

TRACKS PG. 132-133

WINDSHIELDS PG. 134-135

RACKS PG. 136-137

STORAGE PG. 138-142

HUNTING PG. 143

COMFORT/ ELECTRONICS PG. 144-145

SCRAMBLER XP 850 PG. 146-147

SPORT PG. 148-149

Experience easy steering in snow, for longer rides with less fatigue



1 TSM



LOCK & RIDE[®] WINDSHIELDS

- Windshield goes on and off in seconds without tools with Lock & Ride[®] technology
- Lock & Ride[®] mounts allow a rider to adjust the height and angle of the windshield
- Available in heights from 19.25" (48.9 cm) to 9.5" (24.1 cm) measured from top of the pod to the peak of the windshield
- Choose between clear, solid colored, or Polaris[®] Pursuit[®] camo windshields
- Made of polycarbonate for ultimate durability
- Provides protection against wind, bad weather and off-road hazards

LOCK & RIDE' SPORTSMAN XP' WINDSHIELDS

2878392	Tall 19.25" (48.9 cm) Clear	
2878392-070	Tall 19.25" (48.9 cm) Black	
2878392-498	Tall 19.25" (48.9 cm) Green	
2878392-587	Tall 19.25" (48.9 cm) Pursuit Camo	
2878391	Mid 15.5" (39.4 cm) Smoke	
2878391-070	Mid 15.5" (39.4 cm) Black	
2878391-498	Mid 15.5" (39.4 cm) Green	
2878391-587	Mid 15.5" (39.4 cm) Pursuit Camo	
2878390	Low 9.5" (24.1 cm) Black	
Sportsman XP 550/850 MY 09-13, Sportsman Touring 550/850 MY 10-13, Sportsman X2 550/850 MY 10-13		

LOCK & RIDE' SPORTSMAN' WINDSHIELDS

2878389	Tall 19.25" (48.9 cm) Clear		
2878389-070	Tall 19.25" (48.9 cm) Black		
2878389-498	Tall 19.25" (48.9 cm) Green		
2878389-587	Tall 19.25" (48.9 cm) Pursuit Camo		
2878388	Mid 15.5"(39.4 cm) Smoke		
2878388-070	Mid 15.5"(39.4 cm) Black		
2878388-498	Mid 15.5"(39.4 cm) Green		
2878388-587	Mid 15.5"(39.4 cm) Pursuit Camo		
2878387	Low 9.5" (24.1 cm) Black		

Sportsman 400/500/800 MY 05-13, Sportsman 6x6 MY 09-13, Sportsman X2 MY 10-13, Sportsman Touring 500/800 MY 08-13



Tall 19.25" (48.9 cm)

Clear



Black



Tall 19.25" (48.9 cm) Pursuit Camo







Mid 15.5" (39.4 cm) Green



WINDSHIELDS

With Lock & Ride®, you can install a windshield in seconds and greatly reduce your mud intake. These durable windshields block wind, rain, branches and trail debris. Choose your style, lock it on and eat less mud.

LOCK&RIDE



Tall 19.25" (48.9 cm)



Mid 15.5" (39.4 cm)


Mid 15.5" (39.4 cm) Pursuit Camo



Tall 19.25" (48.9 cm) Green



Mid 15.5" (39.4 cm) Black



Low 9.5" (24.1 cm) Black

A. LOCK & RIDE[®] ACCESSORY **BAR MOUNT**

Mount attaches to the windshield and has a 1" (2.4 cm) tube for a near-endless array of accessory mounting options

2878403

All Sportsman Models

B. WS AMPS MOUNT

- Portable devices such as a GPS or PDA can be attached or removed in seconds using Lock & Ride®
- Requires Lock & Ride[®] Windshield Accessory Bar Mount 2878403 (sold separately)

2878404 All Sportsman Models

C. CUP HOLDER

- Conveniently hold a cup, can or thermal mug on the inside of the windshield
- Requires Lock & Ride[®] Windshield Accessory Bar Mount 2878403 (sold separately)

2878402

All Sportsman Models



WINCHES PG. 118-119

PLOWS PG. 120-123

BUMPERS/GUARDS PG. 124-127

LIGHTING PG. 128-129

WHEELS & TIRES PG. 130-131

TRACKS PG. 132-133

WINDSHIELDS PG. 134-135

RACKS PG. 136-137

STORAGE PG. 138-142

HUNTING PG.143

COMFORT/ Electronics PG. 144-145

SCRAMBLER XP 850 PG. 146-147

SPORT PG. 148-149

RTSMAN 0 SP



FRONT RACK EXTENDER



A. SPORTSMAN XP° COMPOSITE RACK EXTENDERS

- 4.5" tall to provide additional cargo hauling support
- Tough, rugged glass-filled nylon construction
- Multiple integrated tie-down points to secure cargo
- Integrates with Polaris[®] Lock & Ride[®] cargo boxes and gun Boots

FRONT RACK EXTENDER

2876598

Sportsman XP 550/850 MY 09-13, Sportsman X2 550/850 MY 10-13

REAR RACK EXTENDER

2876599 Sportsman XP 550/850 MY 09-13



REAR RACK Extender V



B. SPORTSMAN XP[®] STEEL RACK EXTENDERS

- 4.5" tall to provide additional cargo hauling support
- Tough, rugged tubular steel construction
- Durable, black wrinkle powder-coated finish
- Multiple integrated tie-down points to secure cargo
- Integrates with Polaris[®]
- Lock & Ride[®] cargo boxes and gun boots

FRONT RACK EXTENDER

2877573 | Sportsman XP 550/850 MY 09-13, Sportsman X2 550/850 MY 10-13

REAR RACK EXTENDER

2877574 Sportsman XP 550/850 MY 09-13

C. SPORTSMAN® RACK EXTENDERS

- Strong tubular construction provides rigid protection and a secure place to attach tie-down straps or cargo nets
- Installs easily onto the front cargo rack
- Black finish coordinates with cargo rack and the overall styling of the Sportsman* for an integrated look
- Works with Sportsman[®] cargo box and Gun Boot Mount

FRONT RACK EXTENDER

2878671 | Sportsman 400/500/800 MY11-13, Sportsman Big Boss MY11-13, Sportsman Touring 500 MY11-13

REAR RACK EXTENDER

2878672 | Sportsman 400/500/800 MY 11-13

D. SPORTSMAN[®] RACK EXTENDERS

- Perfect for securing gear bags while you ride
- Made of powder-coated steel, 4.5" (11.4 cm) tall
- Works with Sportsman[®] Cargo Box and Gun Boot Mount

FRONT RACK EXTENDER

2878044 Sportsman MY 05-10

REAR RACK EXTENDER

2878045 | Sportsman MY 05-10

E. TOURING REAR RACK EXTENDER

- Designed specifically for the Sportsman Touring*
- Adds extra tie-down points for cargo
- Works with Gun Boot Mount

2876486-418

Sportsman Touring 500/800 MY 08-13 2878385

Sportsman Touring 550/850 MY 10-13













WINCHES PG. 118-119

PLOWS PG. 120-123

BUMPERS/GUARDS PG. 124-127

LIGHTING PG. 128-129

WHEELS & TIRES PG. 130-131

TRACKS PG. 132-133

WINDSHIELDS PG. 134-135

RACKS Pg. 136-137

STORAGE PG. 138-142

HUNTING PG.143

COMFORT/ ELECTRONICS PG. 144-145

SCRAMBLER XP 850 PG. 146-147

SPORT PG. 148-149

SPORTSMAN



DOWNLOAD OUR FREE POLARIS[®] ACCESSORIES CATALOG APP. Browse for all the latest Polaris[®] accessories, videos and links. STORAGE

STORAGE

Your gear rides secure and protected in these amazing cargo boxes - which install in seconds using Lock & Ride[®]. Pack everything. Even the kitchen sink.

Inck&RI



A. LOCK & RIDE[®] FRONT CARGO BOX

- Keeps your gear dry, secure and protected
- Replaces stock rack, adds convenient storage location
- Durable injection-molded construction
- Styled to match the Sportsman XP*

2877951

Sportsman XP 550/850 MY 09-13, Sportsman X2 550/850 MY 10-13 Under the second second

B. LOCK & RIDE® REAR CARGO BOX

- Lock & Ride[®]: Install or remove quickly and easily without tools
- Keep your gear dry and safe with full gasket design
- Large storage capacity; space enough for 2 full-faced helmets plus gear
- Lockable for additional security

2876601 Sportsman XP 550/850 MY 09-13

C. LOCK & RIDE[®] CARGO BOX BACKREST

- Provides extra back support and comfort on your Sportsman XP*
- Attaches to Lock & Ride[®] Cargo Box 2876601
- Fits all Sportsman XP[®] models

2877943

Sportsman Lock & Ride Rear Cargo Box (2876601)

D. LOCK & RIDE[®] 1-UP TOURING REAR CARGO BOX

The ideal storage box when riding solo on your Sportsman Touring* Lock & Ride[®] technology for easy on/off

2877957

Sportsman Touring 500/800 MY 08-13, Sportsman Touring 550/850 MY 10-13

U Does not work with Touring Rear Rack Extender 2878385 or Lock & Ride Touring Rear Cargo Box 2878154

E. 1-UP TOURING CARGO BOX BACKREST

Adds back support and extra comfort when riding solo 2877219

Lock & Ride 1-Up Touring Rear Cargo Box 2877957

F. LOCK & RIDE[®] REAR STORAGE BOXES

- Made of heavy-duty polyethylene
- 1400 cu. in. (3,556 cu. cm) of storage volume
- Lock & Ride[®] for easy on and off
- Sealed for extra protection from moisture
- Sold in pairs 2878000

Sportsman Touring 550/850 MY 11-13

I slight interference with MY 11-13 Sportsman Touring 550/850 passenger handles











WINCHES PG. 118-119

PLOWS PG. 120-123

BUMPERS/GUARDS PG. 124-127

LIGHTING PG. 128-129

WHEELS & TIRES PG. 130-131

TRACKS PG. 132-133

WINDSHIELDS PG. 134-135

RACKS PG. 136-137

STORAGE PG. 138-142

HUNTING PG. 143

COMFORT/ Electronics PG. 144-145

SCRAMBLER XP 850 PG. 146-147

SPORT PG. 148-149

0

139

Н

SHOWN WITH TWO CARGO BOXES

STORAGE



A. LOCK & RIDE[®] TOURING REAR CARGO BOX

- Remove the passenger seat and install this Cargo Box quickly and easily without tools using Lock & Ride" technology Creates a single, expanded top surface with the cargo
- hox underneath 2.5 gallon (9.5 L) cargo capacity

2878154

Sportsman Touring 550/850 MY 11-13









B. LOCK & RIDE[®] SMALL REAR BOX

- Made of heavy-duty polyethylene
- Lock & Ride[®] for easy on and off
- 2878111

Sportsman Touring 550/850 MY 11-13

- Get more storage: fits underneath Lock & Ride[®]
- Touring Rear Cargo Box 2877957



- C. LOCK & RIDE[®] BACKREST
- Fits with Lock & Ride[®] Gun Boot Mount and Rack Extenders
- Sportsman XP MY 09-13 \rm Does not fit with Lock & Ride" Cargo Box 2876601 installed
- D. LOCK & RIDE[®] FRONT CARGO BOX
- Installs in seconds with Lock & Ride[®] technology
- Provides a covered, protected cargo space. Is top latches down securely to keep cargo safe from rough weather, dirt and dust
- Additional cargo can be strapped onto the top surface of the Cargo Box with multiple tie down points

2878235 Sportsman 400/500/800 MY 11

E. LOCK & RIDE[®] REAR CARGO BOX

- Large capacity, with locking latches and lid gaskets
- Molded handles for easy transport
- Works with Rack Extender, Gun Boot, Cargo Pocket Bags
- 2875176

Sportsman 500/600/700/800 MY 05-13, Sportsman 400 MY 11-13

F. LOCK & RIDE[®] REAR CARGO BOX BACKREST

Provides extra back support and comfort on your Sportsman*

Attaches to Lock & Ride[®] Cargo Box

2876367

Fits Sportsman Lock & Ride Rear Cargo Box (2875176)

G. LOCK & RIDE® BACKREST

- Locks in place in seconds
- Fully adjustable for all-day comfort
- Fits with Lock & Ride[®] Gun Boot Mount, Rack Extenders

2878513

Sportsman 400/500/800 MY 11-13

2876368 Sportsman 500/600/700/800 MY 05-10 Does not fit with Lock & Ride[®] Cargo Box installed



H. LOCK & RIDE[®] REAR CARGO BOX

- Lock & Ride® system for easy on/off
- Fits in either side of rear box
- Heavy-duty double-wall lid with molded hinges for easy open/close

Sold individually

2877921 Sportsman X2 MY 07-13



J. FRONT CARGO BAG

- Provides convenient storage for small tools and gear
- Heavy-duty polyester construction
- Includes handle for easy transport

2876602

Sportsman XP MY 09-13, Sportsman X2 550/850 MY 10-13



L. LOCK & RIDE[®] MOUNTABLE DRY STORAGE BOX

- Easy and secure installation; convenient carrying strap
- Tough, durable, injection molded box construction
- Marine-grade gasket for secure, waterproof lid seal
- Securely holds keys, cell phone, small camera
- Multiple mounting locations
- 3.41"(w) x 6.00"(h) x 1.19"(d)

2879185 All Sportsman Models





I. POCKET BAG

- Provides easy access to water, maps, small items
- Straps to cargo box or bag with Velcro[®] attachment loops
- Works with Sportsman[®] and Sportsman XP[®] Lock & Ride[®] Rear Cargo Boxes
- Sold in pairs

2875372-070 Black (Requires attachment loops 2875339)

VELCRO® ATTACHMENT LOOPS 2875339 Needed for Pocket Bags



K. REAR CARGO BAG

- Designed for riders who need lots of storage
- Built to keep its shape when empty
- Includes handle for easy transport

2876603 Sportsman XP MY 09-13



M. LOCK & RIDE[®] TALL MOUNTABLE DRY STORAGE BOX

- Easy and secure installation in cargo box keeps gear secure and protected
- Tough, durable, injection molded box construction
- Marine-grade gasket for secure, waterproof lid seal
- Securely holds GPS, sunglasses, gloves, caps, cell phone
- Multiple mounting locations
- 6.94"(w) x 3.28"(h) x 2.49"(d)

WINCHES PG. 118-119

2013

PLOWS PG. 120-123

BUMPERS/GUARDS PG. 124-127

LIGHTING PG. 128-129

WHEELS & TIRES PG. 130-131

TRACKS PG. 132-133

WINDSHIELDS PG. 134-135

RACKS PG. 136-137

STORAGE PG. 138-142

HUNTING PG. 143

COMFORT/ ELECTRONICS PG. 144-145

SCRAMBLER XP 850 PG. 146-147

SPORT PG. 148-149



A. POD BAG

- Provides easy access to items
- Features a convenient map pouch for easy viewing

2876605

Sportsman XP 550/850 MY 09-13, Sportsman Touring 550/850 MY 10-13, Sportsman X2 550/850 MY 10-13



B. SEMI-RIGID TOURING CARGO BAG

- Large-capacity, heavy-duty vinyl bag
- 3 zippered openings, removable dividers
- Attaches to rack with Velcro[®] straps

2877220 Sportsman Touring 500/800 MY 08-13



C. FENDER BAG

- Convenient storage for snacks and gear
- Large zippered compartment

2875306-070

All Sportsman Models

Two pouches for water bottles

D. FRONT POUCH BAG

- Fits under XP front rack
- Stores tools and spare plugs
- Water resistant fabric and zippers
- 2876615

Sportsman XP 550/850 MY 09-13

E. FENDER BAG

- Perfect place to store gear and snacks
- Easy to access while seated
- Pockets hold water bottles

2876604 Sportsman XP 550/850 MY 09-13, Sportsman Touring 550/850 MY 10-13, Sportsman X2 550/850 MY 10-13







F. LOCK & RIDE[®] GUN BOOT MOUNTS

- High-impact case secures firearm over any terrain
- Lock & Ride[®] system mounts on right
- Works with Cargo Box, Cargo Bag, Rack Extenders

GUN BOOT MOUNT
2878337
Sportsman 400/500/800 MY 11-13
2876920
Sportsman 500/600/700/800 MY 05-10
2876416
Sportsman 300/400, Hawkeye MY 06-07
2877381
Sportsman XP 550/850 MY 09-13
2878001
Sportsman Touring 550/850 MY 10-12
2876493
Sportsman Touring 500/800 MY 08-13
2875783
Sportsman X2 500/550/800/850



WINCHES PG. 118-119

PLOWS PG. 120-123

BUMPERS/GUARDS PG. 124-127

LIGHTING PG. 128-129

WHEELS & TIRES PG. 130-131

TRACKS PG. 132-133

WINDSHIELDS PG. 134-135

RACKS PG. 136-137

STORAGE PG. 138-142

HUNTING Pg. 143

COMFORT/ Electronics PG. 144-145

SCRAMBLER XP 850 PG. 146-147

SPORT PG. 148-149

G. KOLPIN[®] GUN BOOT

G

- Designed to attach to Polaris[®] Sportsmans[®]
- Features padded interior, dust proof, water resistant
- Accommodates shotguns, right-hand bolt-action rifles

BLACK KOLPIN® GUN BOOT 2872677 All Polaris Gun BootMounts

MOSSY OAK[®] KOLPIN[®] GUN BOOT

2872677-419 All Polaris Gun Boot Mounts



DOWNLOAD OUR FREE **POLARIS**[®] ACCESSORIES CATALOG APP. owse for all the latest **Polaris**® accessories, videos and links.

143

SPORTSMAN

COMFORT/ ELECTRONICS

COMFORT/ELECTRONICS

You only live once. And you don't score points for roughin' it. Add these comfort features so you can focus on riding to the max. Go ahead, Tough Guy. Add the hand warmers. We won't tell.





A. SPORTSMAN[®] COVERS

- Provides protection during transport and storage
- Rugged 600 denier polyester, won't flap in wind
- Breathable polyurethane coating
- 2876614

All Sportsman (except Sportsman midsize 300/400, X2, Touring)
2877998

Sportsman X2

2877999

All Sportsman Touring

B. POD STEREO BAG

- Self-contained audio system mounts on top Sportsman[®] headlight pod
- Uses music from mp3, iPod^{**} or satellite radio (not included)
- Connects to vehicle electrical system or uses 4 AA batteries
- Can be used with or without Lock & Ride[®] Windshield

2878405

All Sportsman Models

C. HAND WARMERS

- Keeps both hands warm while riding
- Complete kit includes all wiring

2877363

All Sportsman Models

PASSENGER HAND WARMERS

2878302

Sportsman Touring 550/850 MY10-13

D. THROTTLE/THUMB WARMERS

- Keeps throttle thumb warm
- Complete kit with all wiring

2877364

All Sportsman Models

E. PASSENGER FOOT RISERS

- Raises passenger foot rests 3" (7.6 cm) or 7" (17.8 cm)
- Adds comfort for shorter passengers
- Tough plastic, with non-slip surface

3" PASSENGER FOOT RISERS MY 06-09 Sportsman X2 500/800, MY 08-13 Touring 500/800

2877919 Sportsman Touring 550/850 MY 10-13, Sportsman X2 550/850 MY 10-13

7" PASSENGER FOOT RISERS

2876885 Sportsman X2 MY 06-09, **Touring 500/800** MY 08-13





F







F. SEALLINE" ELECTRONICS CASE

- Waterproof and submersible to provide the best protection
- Soft-sides with clear panel; touch screen compatible
- You can talk and hear with the phone in the case
- Available with or without output jack
- Meets IP-X7 standards
- Optimized for iPhone[®]

2879318 With jack

All opul (siliali wuuels

2879319 Without jack All Sportsman Models

G. OPTRIX[®] XD SPORT CASE

Provide your smart phone with tough, reliable, military-spec protection. Protects your phone against all of the rigors of off-roading.

- Touchscreen membrane protects and allows complete phone operation while phone is in the shell
- Wide-angle lens enhances video, especially action
- Includes rubberized phone case for protection outside the shell
- Comes with flat and curved mounting plates
- Only works with iPhone[®] and iPod Touch[®]

2879421 | All Sportsman Models

H. HANDLEBAR MOUNTED MIRROR

For added safety on or off the trail
 2877222 All Sportsman Models

I. BLUE XENON HEADLIGHT BULBS

- Over 50% brighter than stock bulbs
- 98% xenon gas, 12 volt, 50 watt

2876464 Sportsman XP MY 09-13, Sportsman MY 05-13

J. QUARTZ HALOGEN HEADLIGHT BULB (NOT SHOWN)

Replacement bulb for Sportsman[®]
2870448
Sportsman XP MY 09-13, Sportsman MY 05-13

K. SPORTSMAN[®] WORKLIGHT KIT

- Lights up area behind Sportsman*
- Great for plowing and backing up

2876090

Sportsman MY 05-08

L. WHIP FLAG

- Maximizes visibility on hilly terrain
- Required by law in many areas

Two-piece kit: 8' whip and bright flag

2878799

Sportsman X2 (Requires billet clamp 2878906 and must attach to brushguard), Sportsman XP, Sportsman

M. LICENSE PLATE KIT

Everything you need to create an ATV license

2873270 All Sportsman Models

PLOWS PG. 120-123

WINCHES PG. 118-119

BUMPERS/GUARDS PG. 124-127

2013

LIGHTING PG. 128-129

WHEELS & TIRES PG. 130-131

TRACKS PG. 132-133

WINDSHIELDS PG. 134-135

RACKS PG. 136-137

STORAGE PG. 138-142

HUNTING PG. 143

COMFORT/ Electronics Pg. 144-145

SCRAMBLER XP 850 PG. 146-147

SPORT PG. 148-149

SPORTSMAN[®]

SCRAMBLER XP 850

SCRAMBLER XP° 850

While you collect checkered flags, the competition will be waving a white flag. Nobody can compete with the new Scrambler XP°850. The most power, best handling, hottest styling - and innovative accessories like protective bash guards, a rear cargo rack and bag, a Lock & Ride® windshield and more!





A. BRUSHGUARD

- Strong, durable, lightweight aluminum construction
- Protects front end of vehicle
- Engineered for easy installation
- Has mounting locations for auxiliary lights (sold separately)
- Aggressive styling looks great on vehicle
- Can be used with winch and plow

2879136

Scrambler XP 850 MY 13

D. BAJA BUMPER

- Strong, lightweight aluminum tube construction
- Provides outstanding extra protection
- Aggressive styling coordinates with vehicle Has mounting locations for auxiliary lights
- (sold separately)
- Can be used with winch

2879137 Scrambler XP 850 MY 13

B. LOCK & RIDE[®] WINDSHIELD Polaris[®] exclusive Lock & Ride[®] technology

- Install/remove quickly & easily without tools
- Strong, durable, protective polycarbonate construction
- Mid-height, 15" tall, for excellent protection, visibility
- Smoke finish with custom Scrambler XP[®] 850 graphics

2879140

Scrambler XP 850 MY 13

- E. CARGO BAG
- Designed specifically for the Scrambler XP[®] 850
- Large-capacity, 365-cubic inch usable space
- Lock & Ride[®]: Install or remove quickly and easily
- without tools Semi-rigid thermoformed construction so it holds its
- shape unloaded UV-stable high-denier material
 - YKK^{**} water and dust-resistant zippers
 - Removable interior pocket

Scrambler XP 850 MY 13

C. REAR BASH GUARD

В

E

- Strong, durable, lightweight aluminum construction
- Protects drivetrain at rear of vehicle
- Engineered for easy installation

Aggressive racing styling

2879138 Scrambler XP 850 MY 13

F. LARGE REAR RACK

- Polaris[®] exclusive Lock & Ride[®] technology
- Install/remove quickly and easily without tools
- Strong, durable, lightweight tube construction
- Doubles the usable surface area of the rear rack
- Provides countless tie-down opportunities
- Black wrinkle coat finish

2879139 Scrambler XP 850 MY 13

F

2879257

Two high-powered 1800 lumen LED lights Provides directional lighting for better riding experience

Custom pod for integrated look and style

G. HANDLEBAR HEADLIGHT

Durable, rugged die-cast aluminum housing

E

Kits includes everything needed for easy installation

2879245 Scrambler XP 850 MY 13

I. FOX SUSPENSION

- Remote reservoir for outstanding performance
- Compression-adjustable to customize the ride
- Improved handling
- Rebuildable design

2879258

Scrambler XP 850 MY 13





SPORT PG. 148-149

H. PROSPECTOR® PRO-S TRACK KIT (NOT SHOWN)

- Fine-tuned gear ratio to optimize track spin
- Long rear footprint for superior flotation
- Requires Mount Kit

2877539 Scrambler XP 850 MY 13

J. PROSPECTOR® TRACK MOUNT KIT (NOT SHOWN) 2878059

ScramblerXP 850 MY 13

K. WINCH WIRING HARNESS (NOT SHOWN)

Remote reservoir for outstanding performance

Compression-adjustable to customize the ride

2879387 Scrambler XP 850 MY 13

HD WINCHES AND GLACIER PLOWS

AVAILABLE FOR SCRAMBLER XP[®] 850 SEE PAGE 118 FOR WINCHES & PAGE 120 FOR PLOWS



RTSMAN

U

SPORT SPORT

The performance is all Polaris[®]. The Design is Yours. Customize your sport machine so it fits you and suits your style. Add all the comfort, convenience and performance you want. Then get out there and dominate.



A. POLARIS[®] 1500 LB. WINCH

- A compact winch that fits our mid-size ATVs
- Hard-working 1,500 lb. (680.4 kg) rated pull
- Handlebar-mounted rocker switch
- Roller fairlead for smooth operation

2877976 Trail Blazer, Scrambler MY10-13

B. LOCK & RIDE[®] WINDSHIELD

Protects driver from dust and wind

Easy installation
 2875682

Trail Boss, Trail Blazer, Scrambler MY10-13

C. HANDLE BAR MOUNTED MIRROR

For added safety on or off the trail

2877222 Trail Boss, Trail Blazer, Scrambler MY10-13

D. HAND GUARDS

- Protects driver's hands from branches and cold
- Made of strong, high-density polyethylene

2874871-177

Trail Boss, Trail Blazer, Scrambler MY10-13

- - E. REAR RACK Creates a platform for securing gear
 - Easy installation
 - Add Rear Rack Extender for additional height

2878002 | Trail Blazer, Scrambler MY10-13

- F. REAR RACK EXTENDER
- Perfect for securing bags while you ride
- Easy installationMade of powder-coated steel
- 2877745
- Trail Boss, Trail Blazer, Scrambler MY10-13
- G. REAR CARGO BOX
- Large capacity to hold gear and tools
 Heavy-duty construction
- Easy installation
- 2875678 | Trail Boss, Trail Blazer, Scrambler MY10-13
- H. FRONT RACK EXTENDER
- Creates tie-down points to secure your gear
- Easy installation, scratch resistant finish
- 2877746
- Trail Boss MY10-13



G



- **I. TOW HITCH** Will accept trailer balls with 3/4" (1.9 cm) shank
- Will accept trailer balls with 3/4 (1.5 cm) s
 Easy 3-Point installation
- 2873036

Trail Blazer, Scrambler MY10-13

J. HAND WARMERS

Keeps hands warm while riding
 2877363

Trail Boss, Trail Blazer, Scrambler MY10-13

K. THUMB WARMER

Keeps throttle thumb warm

Easy installation

2877364 | Trail Boss, Trail Blazer, Scrambler MY10-13

OUTLAW



L. OUTLAW SHOCK COVERS

- Matches Outlaw's "smoking guns" aggressive look
- Sold as a pair
 2875968

Outlaw

M. OUTLAW FRONT GRAB BAR

- Fits seamlessly with the Outlaw's skid plate
- Hardy front end protection and an aggressive custom look
- 1" (2.5 cm) brushed aluminum tubing

2876356 Outlaw





N. NERF BARS

- Made of 1.25" (3.2 cm) brushed aluminum tubing, rugged steel mounting plates and replaceable and adjustable nylon netting
- Integrated mounting points for installation
- Webbing stays inside nerf bar for extra protection

2876843 Outlaw

Replacement Netting

2876844

O. ALUMINUM A-ARM GUARDS

■ Made from .125"(.3 cm) aluminum

Attaches to the A-arm using billet hooks

2877601 Outlaw



RTSMAN

Ū



WINCHES PG. 118-119

PLOWS PG. 120-123

BUMPERS/GUARDS PG. 124-127

LIGHTING PG. 128-129

WHEELS & TIRES PG. 130-131

TRACKS PG. 132-133

WINDSHIELDS PG. 134-135

RACKS PG. 136-137

STORAGE PG. 138-142

HUNTING PG. 143

COMFORT/ Electronics PG. 144-145

SCRAMBLER XP 850 PG. 146-147

SPORT PG. 148-149 OIL & LUBES

PS-4 EXTREME DUTY

POLARIS[®]: TECHNOLOGY DRIVEN LUBRICANTS

When it comes to maintaining top performance out of your Polaris[®] machine, there is no better choice than Polaris[®] lubricants and fuel. We engineer products that meet the ever evolving technology of today's high-performance engines. Design and testing in conjunction with current motors as they are developed ensures you get an oil that is perfectly matched to your off-road vehicle.



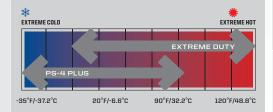


RACING

PS-4 EXTREME DUTY ENGINE OIL

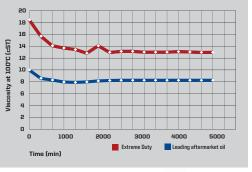
- Ultimate high temperature engine protection
- Prevents thermal breakdown
- Maximum rust and corrosion protection
- Designed for professional grade and high temp 4-cycle applications
 2878920 Quart (12 per case)
 2878922 2 Quart (8 per case)
 2878919 Gallon (4 per case)
 2879003 16 Gallon
 2879002 55 Gallon

43% MORE PROTECTION IN EXTREME APPLICATIONS



EXTREME LUBRICITY IN SEVERE CONDITIONS

New Extreme Duty Oil delivers outstanding protection for hard-working Polaris' off-road vehicle engines operating in the hottest climates and temperatures. This fully synthetic oil delivers reliable performance and protection in ambient temperatures as hot as 120°F. Where competitive oils can break down and leave engines vulnerable, Extreme Duty Oil continues to provide excellent protection at high temperatures. This oil reduces high-temperature viscosity loss (retaining 43% more viscosity), maintains oxidative stability longer to protect against damaging sludge and varnish build-up.



RAN RAN

RAN

RAN RAN

RAN RAN RZR

RZF

RZF

RZF

SPC

SPC

SPC

SPC

SPC

SPC

SPC

SPO

SPC

SPC

SCF

TRA TRA

PHO

SPO

OUT OUT

RZF

RZR ELS

2013 F MODE



	ENGINE OIL REQUIREMENT	FILL QUANTITY	MAINTENANCE INTERVAL	1
				POLARIS
NGER XP 900		2.5 qts		2013
NGER XP 800				
NGER 500 EFI		2 qts		
NGER 400	PS-4 Extreme Duty		25 H or 1 M Break-In Period	OILS&LUBES PG. 150-155
NGER CREW 800			100 H or 6 M	10.100 100
NGER CREW 500				RAMPS/COVERS
NGER HD/6X6 800				PG. 156-157
NGER DIESEL	Diesel Oil 15W40 (Summer) or			LAWN/GARDEN
NGER CREW DIESEL	10W30 (Winter)			PG. 158-159
R XP 4 900		2.5 qts	25 H or 1 M Break-In Period	TRAILERS
R XP 900		E.J qts	50 H or 6 M	PG. 160-161
R 4 800	PS-4 Extreme Duty			
R S 800	P3-4 EXCITINE DULY	0 etc	25 H or 1 M Break-In Period	
R 800		2 qts	100 H or 6 M	
R 570				
ORTSMAN XP 850 H.O.				
ORTSMAN 550.				
ORTSMAN TOURING 850 H.O.				
ORTSMAN TOURING 550				
ORTSMAN TOURING 500 H.O.			25 H or 1 M Break-In Period 100 H or 6 M	
ORTSMAN 800 EFI	PS-4 Extreme Duty	2 qts		
ORTSMAN 500 H.O.				
ORTSMAN 400 H.O.				1. 1. 2.
ORTSMAN X2 550				
ORTSMAN BIG BOSS 6X6				
RAMBLER 500 4X4		2 qts		
AIL BLAZER 330		1.9 qts	20 H or 1 M Break-In Period 100 H or 6 M	
AIL BOSS 330	PS-4 Extreme Duty	1.9 qts	100 11 01 01 11	
OENIX 200		1.2 qts	20 H or 1 M Break-In Period 50 H or 12 M	1.25
ORTSMAN 90		l qts	00110112 W	
TLAW 90		l qts	10 H Break-In Period	
TLAW 50	PS-4 Extreme Duty Only	l qts	30 H or 6 M	
R 170		1.2 qts		1.00

RECOMMENDED MAINTENANCE SCHEDULE

PS-4 EXTREME DUTY OIL CHANGE KITS

2878924 Single Cylinder 300-550,850 Twin (4 per Case)		
2879004 800-700-600-570 Engines		
2879130 MY 11-12 RZR XP, RZR 900 3.5 Qts with #2540086 filter		
2879324 MY 13 RANGER/RZR 900 2.5 Qts with #2540086 filter		



POLARIS' TECHNOLOGY DRIVEN LUBRICANTS MAINTENANCE





EVERYDAY LOWER TEMP


PS-4 PLUS SYNTHETIC ENGINE OIL

Polaris® PS-4 Plus full synthetic 4-cycle engine oil is designed specifically for and recommended for all 4-stroke Polaris[®] ATVs and *RANGER*[®] vehicles. It provides maximum engine protection and ultimate performance at extreme operating temperatures, hot or cold, plus improved cold temperature starting. With millions of miles of testing and thousands of dyno hours, our oils are proven and tested before they ever reach the shelf in your garage, for the dependability and peace of mind that only Polaris® lubricants deliver.

- Maximum engine protection in cold and hot conditions
- Easy starting in extreme cold
- Extra rust and corrosion protection
- Extends gear and clutch life
- Designed specifically for Polaris[®] 4-cycle engines

2876244	Quart (12 per case)
2877490	2 Quart (8 per case)
2876245	Gallon (4 per case)
2876247	16 Gallon

2876246 55 Gallon



This cam shows results of not having proper corrosion inhibitors that protect from rust which can be caused by wet environments and intermittent use. Rusted cam can lead to reduced or even failed performance as a result of the use of inferior lubricants.

ENHANCED LUBRICITY WITH PS-4 PLUS

Enhanced lubricity protects internal engine parts. PS-4 oil offers outstanding film strength that coats and protects, to drastically reduce sliding friction, providing optimum hydrodynamic lubrication. Polaris[®] 4-cycle engines generate high horsepower from small displacement platforms, resulting in high temperature strains on piston, rings, crankshaft, bearings and other internal engine components. PS-4 PLUS' synthetic base stocks and optimized additive chemistries assure the best lubricity, to protect and prolong, the life of these internal components.



2013 RZR MODELS SPO

ENTRY DELS 2013 E MOD

	ENGINE OIL REQUIREMENT	FILL QUANTITY	MAINTENANCE INTERVAL	PUIC
				1
RANGER XP 900		2.5 qts		2013
RANGER XP 800				
RANGER 500 EFI				- 100 - 100 - 100
RANGER 400	PS-4 Extreme Duty			oilsslubes Pg. 146-151
RANGER CREW 800			25 H or 1 M Break-In Period 100 H or 6 M	1000000000
RANGER CREW 500		2 qts	10011010101	RAMPS/COVERS PG. 156-157
RANGER HD/6X6 800				101200 201
RANGER DIESEL	Diesel Oil 15W4O (Summer) or			LAWN/GARDEN PG. 158-159
RANGER CREW DIESEL	10W30 (Winter)			10.100 100
RZR XP 4 900			25 H or 1 M Break-In Period	TRAILERS
RZR XP 900		2.5 qts	50 H or 6 M	PG. 160-161
RZR 4 800				-In Period
RZR S 800	PS-4 Extreme Duty		25 H or 1 M Break-In Period	
RZR 800		2 qts	100 H or 6 M	
RZR 570				
SPORTSMAN XP 850 H.O.				
SPORTSMAN 550.				
SPORTSMAN TOURING 850 H.O.				
SPORTSMAN TOURING 550				1.0
SPORTSMAN TOURING 500 H.O.			25 H or 1 M Break-In Period	42.
SPORTSMAN 800 EFI	PS-4 Extreme Duty	2 qts	100 H or 6 M	
SPORTSMAN 500 H.O.				
SPORTSMAN 400 H.O.				
SPORTSMAN X2 550				at los a
SPORTSMAN BIG BOSS 6X6				100.0
SCRAMBLER 500 4X4	2 qts			
TRAIL BLAZER 330	D0 // 5 /	1.9 qts	1.9 qts 20 H or 1 M Break-In Period 100 H or 6 M	
TRAIL BOSS 330	PS-4 Extreme Duty	1.9 qts		1. 7.5
PHOENIX 200		1.2 qts	20 H or 1 M Break-In Period 50 H or 12 M	

120

RECOMMENDED MAINTENANCE SCHEDULE

PS-4 OIL CHANGE KITS

2877473	Single Cylinder 300-550,850 Twin (4 per case)
2202166	800-700-600-570 Engines (4 per case}
2879129	MY 11-12 RZR XP, RZR 900 3.5 Qts with #2520799 filter
2879323	MY 13 RANGER, RZR 900 2.5 Qts with #2540086 filter



POLARIS' TECHNOLOGY DRIVEN LUBRICANTS

OILS & LUBES

POLARIS®: TECHNOLOGY DRIVEN LUBRICANTS

When it comes to maintaining top performance out of your Polaris[®] snowmobile, there is no better choice than Polaris[®] lubricants and fuel. We engineer products that meet the ever evolving technology of today's high-performance engines. Design and testing in conjunction with motors as they're developed ensures you get an oil perfectly matched for your sled.

POLARIS[®]: THE TECHNOLOGY IS BUILT RIGHT IN

- Engine Technology: Tighter tolerances, higher operating temperatures and new technologies drive the need for better performing oil
- Emissions Requirements: The performance levels of today's engines combined with need for low emissions, makes a clean burning oil essential
- Responding to Customers' needs: Polaris" understands the rider and designs oil to meet
 customer needs with attributes such as easy-start and smokeless/low-odor formulations







A. VES RACING SYNTHETIC 2-CYCLE OIL Designed to optimize the performance of VES systems

- The best engine and exhaust valve detergency available
- Additional anti-wear additive extends ring, cylinder and bearing life
- Pre-mix or injection
- The oil exclusively used by the factory racing team
- 2878243
 Quart (6 per case)

 2878191
 1 Gallon (4 per case)
- 2878244 | 16 Gallon (1 per case)
- 2878245 55 Gallon (1 per case)

B. VES GOLD PLUS SYNTHETIC 2-CYCLE OIL

- Best low temp performance of all Polaris[®] oils
- Cleaner burning, low odor, smokeless oil formula
- Designed to improve exhaust valve performance
- Offers maximum engine protection at high RPM
- Meets Category IV low temperature requirements
 Pre-mix or injection

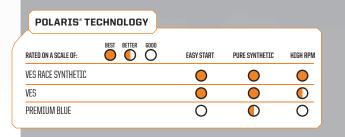
1	Pre-mix or injection		

2877882	Quart (6 per case)
2877953	2 Quart (8 per case)
2877883	1 Gallon (4 per case)
2877884	2.5 Gallon (2 per case)
2877885	16 Gallon (1 per case)
2877886	55 Gallon (1 per case)
2877892	330 Gallon (1 per case)

C. PREMIUM SYNTHETIC BLEND 2-CYCLE OIL

- Excellent low temperature performance
 Most advanced synthetic blend 2-cycle lubricant on the market
- Excellent long term engine protection and detergency
- Pre-mix or injection

2875035	Quart	12 per pack
2875036	1 Gallon	6 per pack
2875038	2.5 Gallon	2 per pack
2875037	L6 Gallon	1 per pack
2875039	55 Gallon	1 per pack
2875040	330 Gallon	1 per pack



ENHANCED LUBRICITY

This piston shows scuffing which can lead to catastrophic engine failure as a result of the use of an inferior synthetic 2-cycle oil.



ENHANCED VALVE CLEANLINESS

When exhaust valves have hard carbon deposits on them, they can stick and eventually seize, greatly reducing performance. VES Racing and Gold Plus minimize carbon deposits.



ENHANCED COLD PULL STARTING

Formulated to provide better starting performance in all conditions – including extreme cold temperatures.



VES RACING & VES GOLD PLUS 65% EASIER TO COLD PULL START (measured in lbs. of Pull Force)







- I. ISOPROPYL FUEL DE-ICER 2870505 | Quart (12 per case)
- J. BRAKE FLUID DOT 4 2872189 | 12 oz. (12 per case)
- K. FOGGING OIL 2870791 | 12 oz. (12 per case)
- L. CHAIN LUBE 2872348 | 16 oz. (12 per case)
- ALL SEASON GREASE

 2871322
 3 oz. 4-pack (6 per case)

 2871423
 14 oz. (10 per case)

N. FOAM AIR FILTER OIL 2877164 | Quart (6 per case)

 AGL PLUS

 2878068
 Quart (12 per case)

 2878069
 Gallon (6 per case)

 2878070
 2.5 Gallon (2 per pack)



D. ATV/RANGER[®] MAINTENANCE KIT





OILS&LUBES PG. 150-155

> RAMPS/COVERS PG. 156-157

LAWN/GARDEN PG. 158-159

TRAILERS PG. 160-161

	2859086 All full-size ATV and <i>RANGER</i> product (4 per case)
Ε.	PREMIUM ANTIFREEZE
	2871534 Quart (12 per case)
	2871323 Gallon (6 per case)
	2872278 55 Gallon
F.	4oz SCENTED FUEL STABALIZER
	2879414 Mint Scented Stabilizer
	2879415 Strawberry Scented Stabilizer
	2879416 Vanilla Scented Stabilizer
G.	CARBON CLEAN FUEL SYSTEM TREATMENT
	2871326 12 oz. (12 per case)
н.	PREMIUM FUEL STABILIZER
	2870652 Quart (12 per case)
	2872280 2.5 Gallon (2 per case)



P. DEMAND DRIVE PLUS

 2877922
 Quart (12 per case)

 2877923
 2.5 Gallon (2 per case)

 Replaces Demand Drive Fluid, LT Demand Drive Fluid and ADC fluid

Q. ATV ANGLE DRIVE FLUID

 2876160
 Quart (12 per case)

 2872276
 2.5 Gallon (2 per case)

R. HYDRAULIC CLUTCH FLUID

2876335 | Quart

GREASE GUN KIT (NOT SHOWN)

2871312 | Accepts 3 oz. tubes (4 per case)

PREMIUM U-JOINT GREASE (NOT SHOWN)

 2871515
 3 oz. (24 per case)

 2871551
 14 oz. (10 per case)

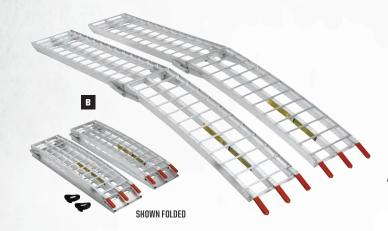
PREMIUM STARTER GREASE (NOT SHOWN)


2871460 | 2 oz. (12 per case)


RAMPS/COVERS

RAMPS/COVERS

Load your ATV into a pickup box or onto a trailer safely and easily using these strong, durable, well-engineered ramps. They're designed and constructed so your ATV will roll easily up and down the ramps for convenient transport.







A. RANGER[®] RAMP

- Perfect for loading RANGER" on trailer, includes safety cables
- Dimensions each ramp: 88" x 12" (223.5 x 30.5 cm)

3,000 lb. (1,360.8 kg) combined capacity

2875386

B. FOLDING HEAVY-DUTY ALUMINUM ARCHED RAMP

- Folds up for transport
- Strong enough to hold up to 1,500 lbs. (680.7 kg)
- Includes safety straps and instructions
- Sold as pair
- 2875387

C. LIGHTWEIGHT TRI-FOLD RAMPS

- Handles up to 1,500 lbs. (680.7 kg)
- Folds up to fit under ATV during transport
- Includes safety straps and instructions

72" X 51" LIGHTWEIGHT TRI-FOLD RAMPS

2875385

82" X 51" LIGHTWEIGHT TRI-FOLD RAMPS

2010000

D. ALUMINUM ARCHED LOADING RAMP

- Each ramp measures 76" x 12" (23.2 x 30.5 cm)
- Combined capacity up to 2,000 lbs. (907.2 kg)
- Easily transportable
- Sold as pair
- 2875384

E. RANGER[®] COVER

- Protects your RANGER[®] during storage and transport
- Weather-resistant canvas, with RANGER[®] logo
- Perimeter ratcheting-strap, multiple tie-down points
- Compatible with all cabs and brushguards
- Not compatible with Lock & Ride[®] Box Rack
- Recommended for trailering cab systems, components

2879407-067

XP 900 MY 13, 4x4, XP, HD MY 09-13, 4x4, XP, 2x4 MY 05-08

F. RANGER[®] STORAGE COVER (NOT SHOWN)

- Protects your RANGER[®] during storage and transport
- Weather-resistant canvas, with RANGER[®] logo

2872386 | 4x4, XP, HD MY 09-13, 4x4, XP, 2x4 MY 05-08



H. RZR[®] TRAILERING COVER

- Made of UV stable material to protect from fading
- Ratchet strap system on the bottom to secure the cover
- Designed with pockets to work with all bumper systems, roofs and box accessories excluding the spare tire holder and gun boot
- Forward trailering only

2876526

RZR 570 MY 12-13, RZR 800 MY 08-13

2877321 RZR S MY 09-13

2878540

RZR XP MY 11-13





G. MID-SIZED RANGER[®] COVER

- Protects your *RANGER*[®] during storage and transport
- Weather-resistant canvas, with RANGER[®] logo
- Perimeter ratcheting-strap, multiple tie-down points
- Compatible with all cabs and brushguards
- Recommended for trailering cab systems, components

2877860 400/500, EV, LSV MY 10-13



I. SPORTSMAN[®] COVERS

- Provides protection during transport and storage
- Rugged 600 denier polyester, won't flap in wind
- Breathable polyurethane coating

2876614

All Sportsman (except 300/400, X2, Touring)

2877998 Sportsman X2 2877999

All Sportsman Touring

LAWN & GARDEN LAWN/GARDEN

Tackle big mowing jobs with these mowers that feature powerful engines and rugged decks that can withstand hard use.

A. 52" TRAIL MOWER - ROUGH CUT - DUAL SWINGING BLADES

- 18.5 HP Briggs & Stratton[®] engine
- Cuts most stems up to 3" (5.1 cm) in diameter
- Remote blade engage
- Electric start, battery PN 4140006 required
- Cutting height range 2.5" to 7"
- 13" x 5" x 6" puncture resistant tires

2856673



D. 44" TRAIL MOWER - FINISH CUT

- 11.5 HP I/C Briggs & Stratton^{**} engine, recoil start
- Rear discharge and key presence lock-cut system
- Easy tool-less adjustments

Recoil start

2856668



B. 44" TRAIL MOWER - ROUGH CUT

- 14.5 HP Briggs & Stratton[®] engine, recoil start
- Cuts most stems up to 2" (5.1 cm) in diameter
- Remote blade engage
- Electronic start, battery PN 4140006 required
- Safe, single-point height adjustment

2856672

C. 44" TRAIL MOWER - ROUGH CUT

- 12.5 HP I/C Briggs & Stratton® engine
- Cuts most stems up to 2" (5.1 cm) in diameter Remote blade engage
- Recoil start

2856671



E. 60" FRONT/REAR MOWER

- 14.5 HP I/C Briggs & Stratton*' engine, 12V start
- Floating deck with side discharge
- Easy tool-less adjustments
- Electric start, battery PN 4140006 required

2856670



THIS PARTNERSHIP WILL OFFER YOUR DEALERSHIP:

- A supplier with over 25 years experience of building innovative products
- Extensive product testing to ensure strength and durability
- 2-year all inclusive warranty
- Great profit opportunity, earn \$300-\$1300 per product

F. TOW BEHIND FIELD AND BRUSH MOWER

- 20 HP Kohler[®] Courage engine
- Electric Start
- 44" Cutting width
- Heavy duty swinging blades to cut through brush and up to 2" wood material
- Wide rear discharge prevents clogging
- VERSA-HITCH[™] makes it easy to hook-up to towing vehicles with a pin hitch Mow height from 4" to 7.5"
- Deck is made of 1/8" steel (11 gauge) for maximum strength

2878700



H. RAPID FEED CHIPPER

- 16.5 HP Briggs + Stratton[®] torque
- 4½" Chipping Capacity
- Electric start
- Extended top discharge chute
- Road-towing package installed
- Drop branches in, woodchip mulch comes out
- 90% of material you drop in will chip on its own

2878703

POLARIS[®] HAS TEAMED UP WITH DR[®] POWER EQUIPMENT TO BRING YOU A COMPLETE LINE OF LAWN AND GARDEN EQUIPMENT



2013

OILSSLUBES PG. 150-155

RAMPS/COVERS PG. 156-157

LAWN/GARDEN PG. 154-155

TRAILERS PG. 160-161

NEW



F

- 60" width model
- Tow behind your RANGER[®] or ATV
- Loosens the hardest, most compacted materials
- Fills in potholes, ruts and washboards to grade the surface to smooth
- Wireless remote control
- 70 lbs. capacity

2878701



TRAILERS & ACCESSORIES

TRAILERS & ACCESSORIES

C

A. STEEL UTILITY CART - TANDEM AXLE

- Tandem, sealed-bearing axle design; articulating center pivot provides reliable travel over rough terrain
- Designed to military specifications, military-tested and proven
- Cart has a 1,000 lb (453.6 kg) payload capacity
- Hold up to 17 cu. ft. (5.2 cu. m) of heaping material such as brush
- Drop-down tailgate for easy loading and dumping
- Pin hitch
- Rolls on 18"x9.5"x8" (45.7 x 24.13 x 20.3 cm) off-road tires
- Overall size 60.9" x 35.1" x 12"
- Interior size 57.7" x 31.7" x 12"
- 2878231



ALCOM TRAILERS

ALCOM® TRAILERS

A. ENCLOSED RANGER®/ATV TRAILERS

The Polaris[®] brand of enclosed trailers is the ultimate combination of quality, style and versatility. With a variety of sizes and price points to choose from, this brand is among the most diverse in the industry. Introducing the market's first "Side By Side" UTV package, we've revolutionized the way you'll tow, and store, your Polaris[®] *RANGER*[®] machines.

Standard features include all aluminum box-tube framework, .030" exterior side panels, and torsion ride axles. Box lengths range from 8 to 20 feet.

WWW.POLARIS-TRAILERS.COM


PA' IN

B. OPEN RANGER TRAILERS

FOR MORE INFO, PLEASE VISIT:

Our RANGER 12 utility trailer was custom designed around the world-famous line of Polaris" utility vehicles. Built from all aluminum framework, 5/4" pressure treated decking boards and the highest quality components available, the *RANGER*^{*} 12 is rugged enough to withstand the best that you, or mother nature, can throw at it.

Polaris" utility trailer models range from 4x8 to 6.5x12, and are available in wood or aluminum decking. Popular options include bi-folding rear ramps, removable rail kits, diamond plate side panels, wheel jacks and d-ring tie-downs.



RANGER[®] 12 QUICK SPECS

PAYLOAD CAPACITY:	2515#	AXLES:	(1) 3500# Idle
DECK DIM (LxW):	144" x 72"	WHEELS / TIRES:	15" White Mod / 205,
OVERALL DIM (LxW):	18' x 94"	GVWR:	2990#



Polaris[®] and its vehicle body designs and names are registered trademarks of Polaris[®] Industries Inc. Used under license. Polaris[®] designs, engineers, manufactures and markets snowmobiles, all-terrain vehicles (ATVs), Victory[®] motorcycles and the Polaris[®] *RANGER*[®] for recreational and utility use. Information about the complete line of Polaris[®] products, apparel and vehicle accessories is available from authorized Polaris[®] dealers or anytime from the Polaris[®] homepage at www.polarisindustries.com.

B. DROP RECEIVER HITCH DRAW BAR

- Fits 1-1/4" (3.2 cm) receiver
- Accepts trailer balls with 3/4" (1.9 cm) shank

RANGER' 2" DROP RECEIVER HITCH DRAW BAR 2875320

ATV 3" DROP RECEIVER HITCH DRAW BAR

2877981

ATV 1" DROP RECEIVER HITCH DRAW BAR 2877476

- C. TRAILER BALL & SHANK
- 1-7/8" TRAILER BALL, 3/4" SHANK 2877602

2" TRAILER BALL, 3/4" SHANK
2877603

DROP RECEIVER HITCH DRAW BAR
 Locks draw bar to ATV

2877638

F. STRAPS

 BLACK RATCHET STRAPS

 2859047-02
 Pair

 RED RATCHET STRAPS

 2859047-01
 Pair

5' BLACK TIE DOWN STRAPS 2871181 | Pair |

5' RED TIE DOWN STRAPS



PC6.5X16 QUICK SPECS

PAYLOAD CAPACITY:	4325#	AXLES:	(2) 3500# Braked
INTERIOR DIM (LxWxH):	15' 10" x 77" x 76"	WHEELS / TIRES:	15" White Mod / 205/75D15
OVERALL DIM (LxWxH):	21' 7" x 101" x 8' 1"	GVWR:	6000#

C. OPEN ATV TRAILERS

Polaris" ATV trailers are available in widths of 83, 84, 88 or 96 inches, accomodating a variety of ATV models


- and sizes. With a number of ATV-specific
- features including surface-mounted d-rings, side or
- rear-stowing ramps, rear edge protectors, and wheel jacks on
- larger trailer models, these trailers are ready to haul, right out of the box.

PATV 83X14 QUICK SPECS

		the second s	
PAYLOAD CAPACITY:	2565#	AXLES:	(1) 3500# Idler (Leaf)
DECK DIM (LxW):	168" x 83"	WHEELS / TIRES:	15" Silver Mod / 205/75D15
OVERALL DIM (LxW):	18' x 102"	GVWR:	2990#



Model: PATV 83x14





2013 FEATURED COLLECTIONS

NEW

FLY RACING[®] FOR POLARIS[®] PERFORMANCE GEAR TO REV UP YOUR RIDE

SEE PAGES 165, 172, 174

NEW 509° FOR POLARIS° A VISION FOR PERFORMANCE

SEE PAGE 171

NEW

OGIO[®] FOR POLARIS[®] HIGH-PERFORMANCE CARGO CARRIERS

SEE PAGES 130-131

NEW

TEKVEST[®] FOR POLARIS[®]

OFF-ROAD PROTECTION YOU CAN COUNT ON

SEE PAGES 191

POLARIS® SPORTSWEAR SPORTSWEAR WITH FULL-THROTTLE STYLE

SEE PAGES 176-190



DOWNLOAD OUR FREE **POLARIS**[°] Accessories catalog APP.

Browse for all the latest **Polaris**® accessories, videos and links.

App Store Samsung Apps

Scan this code or go to www.polaris.com/cataloge to download the app



FLY F2 CARBON HELMET NEW



PERFORMANCE GEAR TO REV UP YOUR RIDE

FLY F2 CARBON HELMET

This helmet from the FLY Racing° for Polaris° Collection exceeds off-road riders' demands for protection, light weight, comfort and style. The premium composite shell delivers incredible protection and its light weight keeps a rider more comfortable on longer rides.

SHELL: Composite construction shell of cutting-edge, aircraft-grade woven carbon fiber and Kevlar[®]; the dual layers of the EPS (Expanded Polystyrene) liner combine for progressive impact absorption for different levels of impact. VENTS: Multi-port air induction cooling system with eleven intake and four exhaust vents promotes effective airflow; tri-vent goggle anti-fog vents above the goggle eye port help prevent fogging.

INTERIOR: Washable comfort liner and cheek pads with the "Quick Snap" system can be removed quickly and easily for cleaning; plush liner absorbs sweat and complements the helmet's ventilation system. ADDITIONAL FEATURES: Custom-molded rubber trim with protective nose guard; lightweight aluminum hardware for superior strength and light weight. SAFETY: Snell M2010- and DOT-approved.





5 | Platinum Ice | XS - 2XL |



2863186 | Northern Safari | XS - 2XL |

ADULT SIZE CODES FOR ORDERING

See pg. 193 for size and fit charts.

« COMPOSITE CONSTRUCTION SHELL »

Outer shell is constructed using state-of-the-art, aircraft grade woven carbon fiber and Kevlar* composite materials, which creates superior strength while remaining extremely light.

« DUAL DENSITY EPS LINER »

Two layers of Expanded Polystyrene, one softer one slightly harder, combine to give you more progressive impact absorption.

« MULTI PORT AIR INDUCTION COOLING SYSTEM »

Eleven intake and four exhaust vents create massive airflow to keep your head cool.

Don't forget to add the two-digit size code at the end of the part number! XS = 01 See size availability in the item description, not all sizes available in all styles. S=02



REPLACEMENT PARTS

2863165 Breath Deflector
2863161 Replacement Visor Northern Safari
2863160 Replacement Visor Platinum Ice
2863202 Replacement Visor Orange Race
2863162 Replacement Visor Screw Kit
2863421 Mouth Piece Platinum Ice
2863422 Mouth Piece Northern Safari
2863423 Mouth Piece Orange Race
286316401 Cold Weather Plug Kit XS/S
286316403 Cold Weather Plug Kit M/L
286316409 Cold Weather Plug Kit XL/2XL
2863195 Cheek Pad - 20mm
2863196 Cheek Pad - 25mm 2XL
2863197 Cheek Pad - 30mm L
2863198 Cheek Pad - 35mm S/M/XL
2863199 Cheek Pad - 40mm XS

2013

HELMETS PG. 164-170

GOGGLES PG.171

GLOVES PG. 172-173

JERSEYS & PROTECTION PG. 174-175

MEN'S TECHNICALWEAR PG. 176-177

MEN'S CASUALWEA PG. 178-183

WOMEN'S TECHNICALWEAR PG. 184-185

WOMEN'S Casualwear Pg. 186-187

HATS PG.188-190

BAGS PG.191

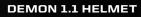
YOUTH PG.192-193

FIT CHARTS

(//////////////////////////////////////	///////////////////////////////////////	///////////////////////////////////////	///////	///////	///////////////////////////////////////	
M = 03	M - Tall = 05	L-Short=07	XL = 09	XL Tall = 11	2XL Tall = 13	4XL = 15
M - Short = 04	L = 06	L - Tall = 08	XL Short = 10	2XL = 12	3XL = 14	5XL = 16

DEMON 1.1 HELMET





This lightweight and comfortable Demon 1.1 Helmet is designed for performance-minded riders who demand a helmet that lets them ride long and ride hard. It provides outstanding protection and has a multi-channel, flow-through ventilation system engineered to optimize rider comfort.

SHELL: Lightweight, protective composite fiberglass with a dual-density EPS liner. The EPS liner absorbs impact, and its two layers are engineered to position increased density in specific impact-prone areas so the liner provides the most effective protection.

VENTS: Aerodynamic, multi-channel flow-through ventilation system introduces fresh cooling air that flows over and around the rider's head, then exhausts out rear vents for enhanced rider comfort.

INTERIOR: Fully removable, washable QwickDry[®] liner complements the ventilation system and provides superior moisture absorption to keep a rider comfortable. ADDITIONAL FEATURES: Exciting, performance-themed graphics; adjustable visor; removable molded roost deflector protects the nose/face from debris; goggle guide on back of helmet that is compatible with most goggle brands and holds goggles in place; adjustable chin strap.

SAFETY: Snell M2010/DOT approved.

ADULT SIZE CODES FOR ORDERING

See pg. 193 for size and fit charts.



HELMETS PG. 164-170

GOGGLES PG. 171

GLOVES PG. 172-173

JERSEYS & Protection PG. 174-175

MEN'S TECHNICALWEAR PG.176-177

MEN'S CASUALWEAR Pg. 178-183

WOMEN'S TECHNICALWEAR Pg. 184-185

WOMEN'S Casualwear Pg. 186-187

HATS PG.188-190

BAGS PG.191

YOUTH PG.192-193

FIT CHARTS PG. 193



REPLACEMENT PARTS

	Breath Deflector
	Replacement Visor Red Matte
	Replacement Visor Silver Matte
	Replacement Visor Orange Matte
	Visor Screw Kit

M = 03	M - Tall = 05	L - Short = 07	XL = 09	XL Tall = 11	2XL Tall = 13	4XL = 15
M - Short = 04	L = 06	L - Tall = 08	XL Short = 10	2XL = 12	3XL = 14	5XL = 16

TENACITY HELMET





2862237 | Magenta Gloss | S-2XL |

REPLACEMENT PARTS

2861233	Breath Deflector
2862123	Replacement Visor Orange Gloss
2862243	Replacement Visor Red Gloss
2862244	Replacement Visor Magenta Gloss
2860204	Replacement Visor Black Matte
2862120	Visor Screw Kit



2862062 | Orange Gloss | S-2XL f



2860144 | Black Matte | S-2XL |

TENACITY HELMET

Comfortable, durable, protective and versatile. It can be worn snowmobiling as well as off-road riding, so it is the helmet for all seasons. It features a comfortable fit, great visibility, effective ventilation and great styling.

SHELL: Lightweight polycarbonate.

VENTS: Mouth air intake vent, eyebrow vents and six rear vents. BREATH DEFLECTOR: Sold separately (2861233). INTERIOR: Removable, washable liner. ADDITIONAL FEATURES: Adjustable visor, goggle guide, padded chin straps, large eye port, nose guard, double D-ring for strap security. SAFETY: DOT/ECE-approved.

ADULT SIZE CODES FOR ORDERING

See pg. 193 for size and fit chart

Don't forget to add the two-digit size code at the end of the part number! XS = 01 See size availability in the item description, not all sizes available in all styles. S = 02



HELMETS PG. 164-170

GOGGLES PG.171

GLOVES PG. 172-173

JERSEYS & Protection Pg. 174-175

MEN'S TECHNICALWEAR PG. 176-177

MEN'S CASUALWEAR Pg. 178-183

WOMEN'S TECHNICALWEAR PG. 184-185

WOMEN'S Casualwear Pg.186-187

HATS PG.188-190

BAGS PG.191

YOUTH PG.192-193

FIT CHARTS PG. 193

PPAREL ٦

M = 03 M-Short=04 L=06

M - Tall = 05

L-Short=07 XL=09

L-Tall=08 XLShort=10 2XL=12

XL Tall = 11

2XL Tall = 13	4XL = 15
3XL = 14	5XL = 16

169

KTP HELMET

KTP HELMET

The unique, multi-purpose KTP features a face shield that slides up and down. It even works with goggles in the shield-up position.

SHELL: ABS thermo-injected shell. **VENTS:** Air-intake, flow-through ventilation system. INTERIOR: Fully removable, washable liner. ADDITIONAL FEATURES: Adjustable visor, adjustable chin strap, movable polycarbonate eye shield replaces need for goggles. **SAFETY:** DOT approved.

REPLACEMENT PARTS

502 | KTP Replacement Visor | Black Gloss **3516** | KTP Replacement Shield



| Black Gloss | S - 2XL |

HELMET REPLACEMENT PARTS: For all helmet part information go to Dealer Extranet / News, Forms, Links / Pure Polaris / Polaris Moto Helmet Replacement Parts

RZ MASK

RZ MASK

Ride hard and breathe easy with the RZ Mask. The mask's soft, flexible neoprene forms to the face for a comfortable fit and the N99 active carbon filter effectively filters 99.9% of dust, airborne particulates, pollen and odors.

MASK MATERIAL: Soft, flexible neoprene.

FILTER: N99 active carbon filter; filters 99.9% of dust, airborne particulates, pollen and odors

ADJUSTABILITY: Mask straps connect with approximately 3" of adjustability in back of head with Velcro[®].

ADDITIONAL FEATURES: Mask comes with storage bag and two filters; filters are washable and replaceable. MP3 sleeve to hold music device.

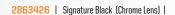
224203 | Black | Regular | Men/Women 135-225 lbs 6224206 | Black | X-Large | Men/Women 230 lbs+

REPLACEMENT PARTS

2863189 | Large Replacement Filters (3 Per Pack) **2863190** | X-Large Replacement Filters (3 Per Pack)

GOGGLES NEW







2863427 | Signature Red (Chrome Lens) |





2863428 | Blockade Black (Chrome Lens) |





2863429 | Blackade Orange (Chrome Lens) |

POLARIS[®] TRAIL GOGGLES

These goggles provide comfortable, dependable eye protection at an outstanding value. FRAME: Black polyurethane frame.

LENS: Durable, single-pane, anti-fog clear lens that provides UV protection.

STRAP: Adjustable, silicone-lined black strap with Polaris® branding.

ADDITIONAL FEATURES: Comfortable, dual-layer moisture-wicking fleece foam fits comfortably against the face; vented frame promotes airflow for comfort and to prevent fogging.

LENS

2863482 | Replacement Lens. Clear

ADULT SIZE CODES FOR ORDERING

See pg. 193 for size and fit charts.

Don't forget to add the two-digit size code at the end of the part number! XS = 01 See size availability in the item description, not all sizes available in all styles. S=02

509 FOR POLARIS **A VISION FOR** PERFORMANCE

509° DIRT PRO GOGGLES

509° for Polaris" goggles are loaded with performance-driven innovations for avid riders who insist on the best eye protection. These goggles provide the ultimate combination of protection, comfort, ventilation, tear-off compatibility and style.

SIZE: Oversized frame and lens fit inside all standard moto helmets' goggle port and provides broad visibility.

LENS: Protective, shatterproof, single-pane chrome lens; non-vented dirt lens has a durable anti-scratch and anti-fog coating, blocks 100% of UV rays and is easily interchangeable with accessory lenses.

STRAP: Innovative hinged strap mount allows the goggles to remained flush against the face for optimized protection and comfort; ensures that the goggles foam seals against the face to block dirt, dust and wind; adjustable, silicon-backed strap remains securely in place where positioned on helmet.

FOAM: Triple-layer foam construction consists of three layers of moisture-wicking foam of varying densities for a comfortable fit on the face.

TEAR-OFF COMPATIBLE: Unique triple tear-off post design includes two posts on the lens and a third adjustable post attached to the strap for enhanced tear-off installation and removal.

NOSE GUARD: Rigid, vented nose guard protects nose and can be installed or removed in seconds VENTILATION: 13-port vent system (seven on top, six at base of frame) promotes fresh air circulation for comfort and fog prevention.

LENS AND TEAR-OFFS

63430 Replacement Lens Chrome	
63431 Replacement Lens Clear	
63432 Replacement Lens Brown Polarized	
63433 Tear-offs (6 pack)	



2863434 | Black |

M = 03	M - Tall = 05	L - Short = 07	XL = 09	XL Tall = 11	2XL Tall = 13	4XL = 15
M - Short = 04	L = 06	L - Tall = 08	XL Short = 10	2XL = 12	3XL = 14	5XL = 16

HELMETS PG. 164-170

2013

GOGGLES PG.171

GLOVES PG. 172-173

JERSEYS & PROTECTION PG. 174-175

MEN'S TECHNICALWEAR PG. 176-177

MEN'S CASUALWEAR PG. 178-183

WOMEN'S TECHNICALWEAR PG. 184-185

WOMEN'S Casualwear Pg. 186-187

HATS PG.188-190

BAGS PG.191

YOUTH PG.192-193

FIT CHARTS



FLY GLOVE

These lightweight gloves from the FLY Racing[®] for Polaris[®] Collection deliver outstanding protection and a sure grip while keeping hands comfortable.

SHELL: Lycra® back panels stretch to provide a comfortable fit and are complemented by the embossed neoprene flex-knuckle system designed for protection and flexibility. PALM: Lightly padded palm for extra comfort; durable construction with a reinforced thumb. ADDITIONAL FEATURES: Soft-Flex TPR (thermoplastic rubber) graphics offer extra protection; adjustable TPR wrist closure system; silicone finger grippers for increased grip and control.



2863194 | Platinum Ice | S - 3XL |



2863193 | Northern Safari | S - 3XL |

SONIC GLOVE

SONIC GLOVE

Lightweight and extremely comfortable, these Sonic Gloves are ideal for aggressive off-roaders who want streamlined protection. The stretch nylon shell provides a comfortable fit that feels almost like a second skin. Non-padded panels double-stitched onto the palms provide reinforcement and a sure grip without bulk. The fingers are shaped for a natural, comfortable fit and the fingertips have silicone applications for extra grip and dexterity. SHELL: Stretch nylon.

PALM: The Daewoo" Amara palm has four double-stitched, non-padded panels for reinforcement and an enhanced grip. Silicone screen-printed finger tips also enhance the grip.

ADDITIONAL FEATURES: Scalloped anatomically shaped fingers and neoprene knuckle panels for a comfortable fit; Polaris® TPR Velcro®' adjustability closure strap.

SAFETY: TPR vents provide protection and cooling for the upper finger and TPR patches offer mid finger protection. These gloves are CE-approved.



2861265 | Gray | S-3XL |

AERO GLOVE

AERO GLOVE

These Aero Gloves give a rider a sure grip, a comfortable fit and reliable hand protection. The air mesh material on the backs of the gloves accommodates airflow to help keep hard-riding hands cool when the action heats up. SHELL: Air mesh material covers the back of the hand, and the fingers are made of woven nylon. PALM: The Clarino[®] Amara palm has double-stitched padding panels that provide extra protection from the heel of the palm up to the base of the fingers. Silicone screen-printed finger tips provide an enhanced grip.

ADDITIONAL FEATURES: Pre-curved fingers for a comfortable fit; Polaris® TPR patches and screened logos; adjustable Velcro® closure at the wrist. SAFETY: Direct inject finger protection.



2861262 | Gray | S - 3XL |

ADULT SIZE CODES FOR ORDERING

See pg. 193 for size and fit charts.

XS = 01 Don't forget to add the two-digit size code at the end of the part number! See size availability in the item description, not all sizes available in all styles. S=02

DOWNLOAD OUR FREE **POLARIS** ACCESSORIES CATALOG APP. + owse for all the latest Polaris accessories, videos and links.



2861263 | Black | XS-3XL | \$29.99 us



2861264 | Red | S-3XL |



2861260 | Black | XS-2XL |

M-Short=04 L=06 L-Tall=08 XLShort=10 2XL=12 3XL=14 5)	M = 03	M - Tall = 05	L - Short = 07	XL = 09	XL Tall = 11	2XL Tall = 13	4XL = 15
M_200011-04 F-00 F_100 VF20011-10 EVF-15 2VF-14 2/	M - Short = 04	04 L=06	L - Tall = 08	XL Short = 10	2XL = 12	3XL = 14	5XL = 16



GLOVES PG. 172-173

JERSEYS & PROTECTION PG. 174-175

MEN'S TECHNICALWEAR PG. 176-177

MEN'S CASUALWEAR PG. 178-183

WOMEN'S TECHNICALWEAR PG. 184-185

WOMEN'S Casualwear Pg. 186-187

HATS PG.188-190

BAGS PG.191

YOUTH PG. 192-193

FIT CHARTS PG 193



PERFORMANCE GEAR TO **REV UP YOUR RIDE**

FLY JERSEYS

Developed by avid off-road riders, this lightweight, colorful jersey from the FLY Racing* for Polaris[®] Collection features materials and construction that promote airflow to keep an active rider cool and comfortable.

FABRIC: Lightweight 100% polyester panels combine with mesh ventilation panels in key areas to promote airflow and dissipate body heat.

GRAPHICS: Vibrant, permanent sublimated graphics, including Polaris® and FLY Racing[®] branding.

ADDITIONAL FEATURES: Low-profile, multi-directional Lycra® stretch collar non-restrictive, non-restrictive shorty cuffs with elastic sleeves help reduce arm pump; extended tail helps keep jersey tucked into pants; tagless printed collar eliminates tag irritation.

FLY JERSEYS NEW



2863200 | Northern Safari | S-3XL |

TexVes

OFF-ROAD PROTECTION YOU CAN COUNT ON.

A. TEKVEST[®] FREESTYLE

The choice of champions. Ride like a champ in a TekVest[®] for Polaris[®] freestyle, which provides an off-roader with reliable protection for the chest, ribs and clavicles and is an excellent value.

SHELL: Strong, protective Ultra High Molecular Weight (UHMW) panels cover the shoulders; front and rear mesh panels promote cooling airflow and cover impact-absorbing inserts. FIT: Adjustable strap system for optimal fit.

SAFETY: Optional quick-attach shoulder pads (2862192) available for

ADDITIONAL FEATURES: Large arm openings for unrestricted movement; can be used off-roading and snowmobiling.



| Black | S-XL | | Black | 2XL-3XL |

C. TEKVEST[®] SHOULDER PADS

Extending the coverage. Adding these Quick-Attach Shoulder Pads to TekVest* for Polaris* gear gives an off-roader valuable increased coverage and protection.

MATERIAL: Strong and protective Ultra High Molecular Weight Polyethylene. FIT: Adjustable bicep strap.


SAFETY: Extends coverage from shoulder to above elbow.

ADDITIONAL FEATURES: Quick-attach design for installation or removal in seconds.

ADULT SIZE CODES FOR ORDERING

See pg. 193 for size and fit charts.

Don't forget to add the two-digit size code at the end of the part number! XS = 01 See size availability in the item description, not all sizes available in all styles. S=02



2189 | Black | 2XL-3XL |

B. TEKVEST[®] SUPERSPORT

All-weather protection and comfort. The TekVest" for Polaris" Supersport delivers excellent protection along with all-season versatility and comfort. Its zip-on/off fleece collar adds comfort and coverage in cold weather.

SHELL: Strong, protective UHMW panels cover the shoulders; front and rear mesh panels promote cooling airflow and cover impact-absorbing inserts.

FIT: Adjustable belt across lower back ensures proper fit.

SAFETY: Optional quick-attach shoulder pads (2862192) available for upper arm coverage. ADDITIONAL FEATURES: Zip-off fleece collar diffuses rising body heat to reduce fogging; large arm openings for unrestricted movement; drop-tail design for extended coverage; 2-stage pockets; can be used off-roading and snowmobiling.



2862192 | Black | S-3XL |

M = 03	M - Tall = 05	L - Short = 07	XL = 09	XL Tall = 11	2XL Tall = 13	4XL = 15
M - Short = 04	L = 06	L - Tall = 08	XL Short = 10	2XL = 12	3XL = 14	5XL = 16



2013

HELMETS PG.164-170

GOGGLES PG.171

GLOVES PG. 172-173

JERSEYS S Protection

MEN'S TECHNICALWEAR PG. 176-177

MEN'S CASUALWEAR PG. 178-183

WOMEN'S TECHNICALWEAR PG.184-185

WOMEN'S Casualwear Pg. 186-187

HATS PG.188-190

BAGS PG.191

YOUTH PG.192-193

FIT CHARTS

MEN'S TECHNICALWEAR NEW

PURE-DRY[®] VAPOR JACKET

An active rider will appreciate the versatile performance and comfort of the PURE-DRY" Polaris[®] Vapor Jacket. This jacket provides the ultimate in waterproof/breathable performance with Cocona[®] Xcelerator fabric technology and a complementary adjustable venting system. This is an ideal outer layer system designed to keep a rider dry and comfortable in any condition.

SHELL: 100% Nylon.

WATERPROOF BREATHABLE: Cocona[®] Xcelerator fabric technology promotes rapid moisture transfer and evaporation, and delivers the finest waterproof, breathable performance.

INSULATION: Un-insulated; mesh-lined for comfort, unrestricted movement and easy on/off.

VENTING: Underarm and back vents with mesh gussets to block dirt & debris; 2-way zip underarm vent and vertical back vent (won't interfere with a backpack).

POCKETS: 2 interior, 3 exterior and audio cord access.

ADDITIONAL FEATURES: Soft fold-over chin flap, microfleece rolled comfort edge at collar, pre-curve sleeve, snap closure cuff, 2-way YKK[®] waterproof front zipper with full-length storm flap inside and neck collar draw cord lock.

PURE-DRY": TECHNOLOGY BREAKDOWN







2863022 | Black/Gray

2863021 | Black



2863023 | Black

2863024 | Black, Quarter-Zip

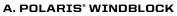


2863138 | Black

2863139 | Red

ADULT SIZE CODES FOR ORDERING

See pg. 193 for size and fit charts.



- 10,000mm waterproof windblock exterior material, fleece interior
- Waterproof zippers
- Adjustable bottom hem and neck drawcords
- Velcro[®] cuff adjusters
- Rolled fleece collar
- Two handwarmer pockets, two interior pockets

2863022 | Black/Gray | S-2XL

B. POLARIS[®] SOFTSHELL

- Shell: 5,000/5,000 waterproof/breathable softshell, mesh interior
- Venting: Underarm vents with waterproof zippers
- Adjustable bottom hem and neck drawcords
- Velcro[®] cuff adjusters
- Rolled fleece collar
- Two handwarmer pockets, two interior pockets

2863021 | Black | S-3XL

C. POLARIS[®] FLEECE

- Fabric: Polar Fleece
- Two zippered handwarmer pockets, zippered chest pocket
 Quarter-zip fleece has back pouch pocket

2863023 B	llack S-3XL
-------------	---------------

2863024 | Black, Quarter-Zip | S-3XL

D. PURE-DRY[™] MID-LAYER

Fabric: Cocona" impregnated polyester (78% recycled), accelerates dry rate and has odor-reducing capabilities

Ches	t poc	ket

2863138 | Black | S-2XL 2863139 | Red | S-2XL

E. PERFORMANCE SHIRT

- Shell: Jersey polyester, stretch material, brushed fleece interior
- Chest pocket

2863025 | Black | S-2XL





2863025 | Black

H	EL	M	ET	S	
n	P .	1 C	1.1	70	

2013

GOGGLES PG. 171

GLOVES PG. 172-173

JERSEYS & PROTECTION PG. 174-175

MEN'S TECHNICALWEAR PG.176-177

MEN'S CASUALWEAR PG. 178-183

WOMEN'S TECHNICALWEAR PG.184-185

WOMEN'S Casualwear Pg. 186-187

HATS PG. 188-190

BAGS PG.191

YOUTH PG.192-193

FIT CHARTS PG. 193

APPARE

MEN'S CASUALWEAR NEW



A. RZR SPLATTER 100% COMBED COTTON JERSEY 2863417 | Black | S-2XL

E

H

R

B. RZR BOLT 50% COTTON/50% POLYESTER JERSEY 2863449 | Black | M-3XL

F

C. PERFORMANCE 100% POLYESTER

D. RACE 54 50% COTTON/50% DRY BLEND POLYESTER 2863461 | Black | M-5XL




G. SLIDE 100% COTTON 2863103 | Black | M-2XL

H. ELLIPSE PATCH 100% SOFT COTTON KNIT 2863410 | Army Green | M-3XL



J





ADULT SIZE CODES FOR ORDERING

See pg. 193 for size and fit charts.

K. VISTA 100% COMBED AND RING-SPUN COTTON 63452 | Light Blue | M-2XL 2863453 | Light Yellow | M-2XL

L. FORCE 100% COMBED AND RING-SPUN COTTON 2863012 | Black | M-3XL 2863455 | Marine | M-3XL

M. DENIM 100% COTTON 2863098 | Gray | M-2XL

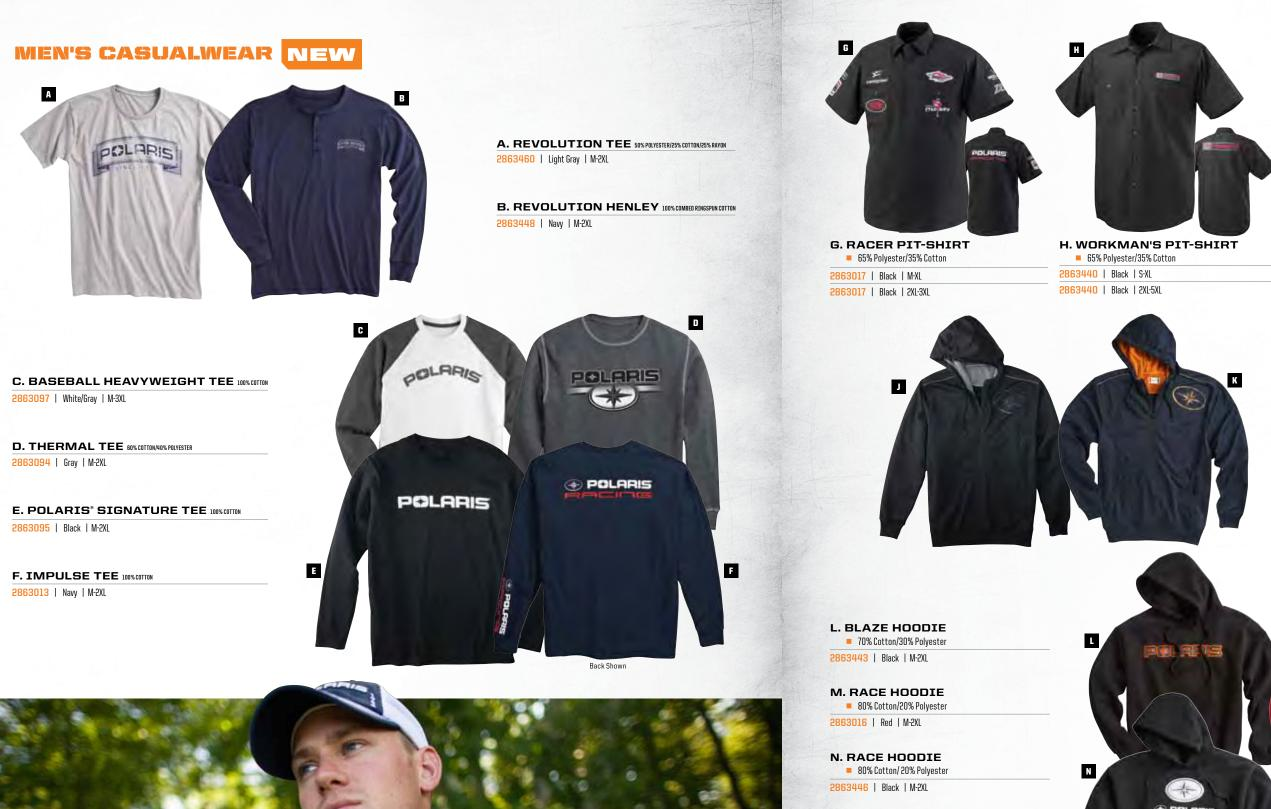
N. MIDNIGHT 100% COMBED COTTON JERSEY 2863450 | Black | M-2XL

O. PATCHWORK 100% COTTON 2863169 | Gray | M-2XL

M = 03	M - Tall = 05	L-Short=07	XL = 09	XL Tall = 11	2XL Tall = 13	4XL = 15
M - Short = 04	L = 06	L - Tall = 08	XL Short = 10	2XL = 12	3XL = 14	5XL = 16

PPAREL

٦



DOWNLOAD OUR FREE **POLARIS** ACCESSORIES CATALOG APP. vse for all the latest Polaris accessories, videos and links.

Don't forget to add the two-digit size code at the end of the part number! XS = 01 See size availability in the item description, not all sizes available in all styles. S=02

See pg. 193 for size and fit charts.

D. WORKMAN'S LACE-UP HOODIE

80% Cotton/20% Polyester 2863091 | Black | M-3XL

2863089 | Dark Gray | M-2XL

P. POLARIS' SWEATER

Polyester fleece interior, polyester knit exterior Two zippered front handwarmer pockets

ADULT SIZE CODES FOR ORDERING

I. INDUSTRIAL WORKMAN POLO 100% Cotton

2863088 | Black | M-3XL

Ι

J. PERFORMANCE HOODIE

100% Polyester 2863156 | Black | M-2XL

K. PERFORMANCE HOODIE

100% Polyester 2863411 | Navy | M-2XL



2013

GOGGLES PG. 171

GLOVES PG. 172-173

JERSEYS & Protection PG. 174-175

MEN'S TECHNICALWEAR PG. 176-177

MEN'S CASUALWEAR PG. 178-183

WOMEN'S TECHNICALWEAR PG. 184-185

WOMEN'S Casualwear Pg. 186-187

HATS PG.188-190

BAGS PG.191

YOUTH PG.192-193

FIT CHARTS PG. 193

1	
Y	-

M = 03	M - Tall = 05	L - Short = 07	XL = 09	XL Tall = 11	2XL Tall = 13	4XL = 15
M - Short = 04	L = 06	L - Tall = 08	XL Short = 10	2XL = 12	3XL = 14	5XL = 16

MEN'S CASUALWEAR NEW



A. PURSUIT[®] CAMO PERFORMANCE TEE 100% POLVESTER 2863456 | Pursuit[®] Camo | M-2XL



B. PURSUIT[®] CAMO PERFORMANCE L/S TEE 100% POLYESTER 2863481 | Pursuit[®] Camo | M-2XL



F. PURSUIT[®] CAMO JACKET

- Waterproof Breathable: 3,000mm/3,000g waterproof/ breathable PU coating
- Insulation: 150g body, 100g sleeves
- Pockets: Exterior handwarmer cargo pockets, Interior storage chest pocket
- Additional Features: Zip-off and removable hood, Cartridge holders in handwarmer pockets for shells, Adjustable wrist cuffs

2862348 | S-3XL



- G. PURSUIT[®] CAMO 3-SEASON SHELL
 - Waterproof Breathable: 3,000mm/3,000g waterproof/ breathable PU coating
 - Interior: Lightweight, micro-fleece lining
 - Pockets: Exterior pockets, Interior storage chest pocket
 - Additional Features: Adjustable wrist cuffs

2862349 | S-3XL





C. HUNTER'S TEE 100% COTTON 2862369 | Brown | M-2XL

D. RANGER PATCH TEE 100% RING-SPUN GARMENT-DYED COTTON

2863457 | Tan | M-2XL

E. PERFORMANCE CAMO POCKET TEE 70% COTTON/30% DRI BALANCE 2862368 | Black | M-2XL |



POLERIÓ

J. PURSUIT[®] CAMO PERFORMANCE HOODIE = 100% Polyester Outer shell = Cotton Interior

2863444 | Pursuit[®] Camo | M-2XL

K. PURSUIT[®] CAMO HOODIE 80% Cotton/20% Polyester 2863445 | Army Green | M-3XL

L. PURSUIT[®] CAMO HOODIE 80% Cotton/20% Polyester 2862367 | Brown | M-2XL

ADULT SIZE CODES FOR ORDERING

See pg. 193 for size and fit charts.

Ι

K



183



WOMEN'S TECHNICALWEAR NEW



A. SOFTSHELL **5**,000/5,000 waterproof/breathable softshell, mesh interior Underarm vents with waterproof zippers Two handwarmer pockets, two interior pockets Adjustable bottom hem and neck drawcords Velcro[®] cuff adjusters Rolled fleece collar 2863026 | Black | S-2XL



C. FLEECE Polar Fleece Two zippered handwarmer pockets, zippered chest pocket 2863027 | Black | S-3XL

ADULT SIZE CODES FOR ORDERING

See pg. 193 for size and fit charts.





B. PERFORMANCE SHIRT Jersey polyester, stretch material, brushed fleece interior Chest pocket

2863029 | Black | S-2XL



D. QUARTER-ZIP FLEECE

- Polar Fleece
- Two zippered handwarmer pockets, zippered chest pocket
- Quarter-zip fleece has back pouch pocket

2863028 | Black | S-2XL

							_
M = 03	M - Tall = 05	L - Short = 07	XL = 09	XL Tall = 11	2XL Tall = 13	4XL = 15	
M - Short = 04	L = 06	L - Tall = 08	XL Short = 10	2XL = 12	3XL = 14	5XL = 16	



HELMETS PG. 164-170

GOGGLES PG.171

GLOVES PG. 172-173

JERSEYS & Protection Pg. 174-175

MEN'S TECHNICALWEAR PG.176-177

MEN'S CASUALWEAR Pg. 178-183

WOMEN'S TECHNICALI PG. 184-185

WOMEN'S Casualwear Pg. 186-187

HATS PG.188-190

BAGS PG.191

YOUTH PG.192-193

FIT CHARTS PG. 193

APPARE

WOMEN'S CASUALWEAR NEW





D Folaris A. CONTINUEM V-NECK TEE 60% COMBED COTTON/40% POLYESTER JERSEY 2863468 | Purple | S-2XL | Fitted 2863469 | Green | S-2XL | Fitted

B. RACE 54 SCOOPNECK TEE

C. RZR SPLATTER V-NECK TEE 100% COMBED COTTON JERSEY 2863470 | Light Gray | S-2XL | Fitted

D. SCRIPT TEE 60% COTTON/40% POLYESTER 2863111 | White | S-2XL | Loose-fit



J. SCRIPT ZIP-UP HOODIE 80% COITIOW/20% POLYESTER 2863464 | Gray | S-2XL | Fitted

K. KICKBACK BOATNECK SWEATSHIRT 60% COTTOM/40% POLYESTER 2863108 | Pink | S:XL | Fitted

L. THERMAL HOODIE 80% COTTON/20% POLYESTER 2863107 | IVory | S-3XL | Loose-fit

M. POLARIS® SWEATER POLVESTER FLEECE INTERIOR, POLVESTER KNIITEKTERIOR. 2863106 | Dark Gray | S-2XL | Loose-fit

ADULT SIZE CODES FOR ORDERING

See pg. 193 for size and fit charts.

Don't forget to add the two-digit size code at the end of the part number!XS=01See size availability in the item description, not all sizes available in all styles.S=02

C



E. HERITAGE TEE 50% POLVESTER/25% COTTON/25% RAYON JERSEY 2863471 | Light Gray | S-2XL | Fitted

Н

F. HERITAGE THERMAL TEE 60% COTTON 40% POLYESTER 2863467 | Cream | XS-XL | Fitted

G. REVOLUTION TEE

2863466 | Dark Gray | S-2XL | Fitted

H. REVOLUTION ZIP-UP HOODIE 80% COTTON/20% POLYESTER 2863465 | Navy | S-2XL | Fitted

 I. COURTNEY SCRIPT TEE

 100% SLUB COTTON JERSEY

 2863109
 Gray
 \$-2XL
 Fitted

 2863473
 Light Pink
 \$-2XL
 Fitted s



 M=03
 M-Tail=05
 L-Short=07
 XL=09
 XLTail=11
 2XLTail=13
 4XL=15

 M-Short=04
 L=06
 L-Tail=08
 XLShort=10
 2XL=12
 3XL=14
 5XL=16

HELMETS PG.164-170

2013

F0.10411

GOGGLES PG.171

GLOVES PG. 172-173

JERSEYS & PROTECTION PG. 174-175

MEN'S TECHNICALWEAR PG. 176-177

MEN'S CASUALWEAR Pg. 178-183

WOMEN'S Technicalwear Pg. 184-185

WOMEN'S Casualwear Pg. 186-187

HATS PG.188-190

BAGS PG.191

YOUTH PG.192-193

FIT CHARTS PG. 193

APPAREI





A. PURSUIT[®] CAMO VELCRO" CLOSURE 2862329 | Brown | OSFM |



D. REVOLUTION VELCRO" CLOSURE 2863478 | Navy | OSFM |



G. LEADER VELCRO" CLOSURE 2863007 | Black | OSFM |



J. WOMEN'S SCRIPT VELCRO" CLOSURE 2863126 | White | OSFM |

M. WORKMAN'S VELCRO" CLOSURE 2863127 | Black | OSFM | 2863128 | Navy | OSFM | 2861323 | Army Green | OSFM |



B. RANGER PATCH ADJUSTABLE CLOSURE 2863418 | Brown | OSFM | %



E. REVOLUTION VELCRO" CLOSURE 2863479 | Red | OSFM |



H. RACE 54 FITTED (L/XL) 2863476 | Black/White | OSFM |



K. COMBUSTION VELCRO" CLOSURE 2863004 | Black | OSFM |





C. LEATHER VELCRO" CLOSURE 2862198 | Brown | OSFM |



F. HIGHWAY 54 ADJUSTABLE CLOSURE 2863412 | Navy/White | OSFM |



I. RACE 54 FITTED (L/XL) 2863477 | Red/Black | OSFM |



L. GLARE FITTED (L/XL) 2863005 | Black/Silver | OSFM |





N. PERFORMANCE FITTED (L/XL) 2863119 | Black | OSFM |



2863145 | Black/Gray | S/M | 2863146 | Black/Gray | L/XL |



Q. NORTHERN SAFARI FITTED (L/XL) 2863474 | Black | OSFM |



T. RZR BOLT FITTED (L/XL) 2863416 | Black | OSFM |



U. PRO ADJUSTABLE CLOSURE 2863124 | Gray | OSFM |



Ballcaps and Headwear come pre-packed 6 per package. OSFM = One Size Fits Most.





2863122 | Black/Orange | OSFM |



P. RZR FITTED (L/XL) 2862195 | Gray | OSFM |



S. STREET FLATBILL FITTED (L/XL) 2863006 | Black/White | OSFM |



V. BLAZE FITTED (L/XL) 2863475 | Black | OSFM |



W. ORIGINAL ADJUSTABLE CLOSURE 2863121 | Tan | OSFM |



X. HERITAGE VELCRO" CLOSURE 2863414 | Mustard | OSFM |

M = 03	M - Tall = 05	L - Short = 07	XL = 09	XLTall = 11	2XL Tall = 13	4XL = 15
M - Short = 04	L = 06	L - Tall = 08	XL Short = 10	2XL = 12	3XL = 14	5XL = 16

2013

HELMETS PG. 164-170

GOGGLES PG. 171

GLOVES PG. 172-173

JERSEYS & PROTECTION PG. 174-175

MEN'S TECHNICALWEAR PG. 176-177

MEN'S CASUALWEAR Pg. 178-183

WOMEN'S TECHNICALWEAR PG. 184-185

WOMEN'S Casualwear Pg.186-187

HATS PG.188-190

BAGS PG.191

YOUTH PG.192-193

FIT CHARTS PG. 193

D 1 4

189

BEANIES NEW



A. EXPOSED STITCHING 100% ACRYLIC 2863131 | Black | OSFM |



B. PATCHWORK SUBLIMATED MICRO-FLEECE LINED 2863133 | Black | OSFM |



C. STRIPE 100% ACRYLTI 2863136 | Gray/Blue | OSFM |



D. MEN'S KNIT 100% ACRYLIC/FLEECE LINE 2863134 | Black | OSFM |





E. WOMEN'S KNIT 100% ACRYLTC 2863135 | Gray | OSFM |



CABLE KNTT FLEECE-LINED 2863009 | Gray | OSFM |



G. WORKMAN'S 100% ACRYLIC 2863137 | Black | OSFM |



H. WORKMAN'S 100% ACRYLIC 2863415 | Gray | OSFM |





I. POLARIS[®]/OGIO[®] RIG 9800 Material: 600-denier PVC/420-denier Dobby Poly PVC

- SLED (Structural Load Equalizing Deck) System for increased durability and handling in all conditions
- Large main compartment with adjustable dividers and padded helmet chamber
- Dim: 34H" x 16.5W" x 15.25"" | Capacity: 7,500 cu. in

2862119 | Rig 9800 | Black

J. POLARIS[®]/OGIO[®] **BIG DOME DUFFLE**

- Material: Heavy-duty nylon
- Fits most helmets
- Padded shoulder strap | Fabric wrapped handle
- Dim: 14" H | Capacity: 3,400 cu. in.

862110 | Big Dome Duffle | Black

K. POLARIS[®]/OGIO[®] UNIVERSAL BACKPACK

- Top entry padded laptop compartment -Fits most 17" (43cm) laptops
- Neoprene top grab handle Dual side mesh pockets Dim: 19"H x 12.5"W x 10"D

2860109 | Universal Backpack | Black



L. OGIO[®] PRIVATEER BACKPACK Top entry padded laptop compartment -Fits most 17" (43cm) laptops Dim: 17.5" x 11.5" x 10" | Capacity: 2,150 cu. in 2862345 | Pursuit[®] Camo



M. OGIO[®] GEAR BAG

- Large main compartment, multi-use large end pockets
- 600-denier poly PVC
- Dim: 15" x 17" x 32" | Capacity: 7,600 cu. in.

2862346 | Pursuit[®] Camo





ADULT SIZE CODES FOR ORDERING

See pg. 193 for size and fit charts.

XS = 01 Don't forget to add the two-digit size code at the end of the part number! See size availability in the item description, not all sizes available in all styles. S=02





HIGH-PERFORMANCE CARGO CARRIERS

N. POLARIS[®]/OGIO[®] SQUADRON BACKPACK

- Material: 840-denier Jr. Ballistic Poly/420-denier Dobby Poly/600-denier Poly
- Dedicated top loading laptop access; armor-protected laptop compartment; holds most 17" laptops
- Padded iPad*'/tablet/eReader sleeve and padded mouse/digital camera pocket
- Oversized main compartment with heavy duty zipper and dual fleece lined side accessory pockets
- O-shox shock absorbing shoulder straps; HUB Hybrid Uni-Body pack panel, compression-molded EVA; sliding sternum strap
- Dimensions/Cargo Space: 19.5" H x 13.5" W x 7" D/ 1,850 cu. in.

2863437 | Platinum Ice

O. POLARIS[®]/OGIO[®] RIG 9800

- Material: 600-denier PVC/420-denier Dobby Poly PVC
- SLED (Structure Load Equalizing Deck) System for increased durability and handling in all conditions
- Large main compartment with adjustable dividers and padded helmet chamber
- Dim: 34" H x 16.5" W x 15.25" D/Capacity: 7,500 cu. in.

2863436 | Platinum Ice

P. POLARIS[®]/OGIO[®] ENDURANCE 5.0 DUFFLE BAG

- Material: 420-denier poly diamond rip-stop, 300-denier poly diamond rip-stop, 600 denier poly
- Water-resistant wet-dry clothes storage compartment
- Ventilated shoe compartment. Expandable Lycra[®] helmet storage. Durable abrasion-resistant base.
- Dim: 11" H x 9.75" W x 25" D/Capacity: 3,000 cu. in.

2863438 | Platinum Ice

Q. POLARIS'/OGIO' ERZBERG

HYDRATION PACK

- Material: 600-denier poly PU2/420-denier Dobby poly PU2/400-denier nylon PU2
- 70 oz./2.0 liter HYDRAPAK reservoir bladder made of FDA-approved polyurethane
- Dedicated bladder compartment with zippered shoulder strap tube adjustment
- Zippered front accessory pocket for valuables
- Low-profile body-hugging design; padded adjustable shoulder strap; padded back with air flow channels
- Dim.: 17" H x 8" W x 4" D/Capacity: 544 cu. in.

2863439 | Platinum Ice

M = 03	M - Tall = 05	L - Short = 07	XL = 09	XL Tall = 11	2XL Tall = 13	4XL = 15
M - Short = 04	L = 06	L - Tall = 08	XL Short = 10	2XL = 12	3XL = 14	5XL = 16



HELMETS PG.164-170

GOGGLES PG.171

GLOVES PG. 172-173

JERSEYS & PROTECTION PG. 174-175

MEN'S TECHNICALWEAR PG. 176-177

MEN'S CASUALWEAR PG. 178-183

WOMEN'S TECHNICALWEAR PG. 184-185

WOMEN'S Casualwear Pg. 186-187

HATS PG.188-190

BAGS PG.191

YOUTH PG.192-193

FIT CHARTS

YOUTH

A. YOUTH MX HELMET

A must have for every youth rider. Safety and security, all at a reasonable price. This helmet is perfect for the weekend warrior or those training to be an off-road superstar.

SHELL: ABS thermo-injected shell. VENTS: Mouth vent and eye port. ADDITIONAL FEATURES: Integrated nose guard. SAFETY: DOT/ECE approved.

B. YOUTH RZ MASK

dust, airborne particulates, pollen and odors.

MASK MATERIAL: Soft, flexible neoprene.

adjustability in back of head with Velcro".

particulates, pollen and odors.

music device.

Youth riders can breathe easy with the RZ Mask. The mask's

soft, flexible neoprene forms to the face for a comfortable fit,

and the N99 active carbon filter effectively filters 99.9% of

FILTER: N99 active carbon filter; filters 99.9% of dust, airborne

ADJUSTABILITY: Mask straps connect with approximately 3" of

ADDITIONAL FEATURES: Mask comes with storage bag and two

filters; filters are washable and replaceable; MP3 sleeve to hold

2862172 | Blue Gloss | Youth S - L |

NEW

D. YOUTH SONIC GLOVES

Lightweight and extremely comfortable, these Sonic gloves

SHELL: Air mesh glove back, with Amara reinforced finger tips

PALM: The Daewoo" Amara palm has double-stitched, non-

padded panels for reinforcement and enhanced grip.

ADDITIONAL FEATURES: Double elastic wrist closures.

are ideal for youth riders.

and flexible fitting neoprene knuckle panel.

SAFETY: TPR patches offer protection.

2863406 | Youth Black | S-L |

2863407 | Youth Red | M-L |

2862171 | Red Gloss | Youth S - L |

2863191 | Black | Youth | 130 lbs Or Less |

2863192 | Youth Replacement Filters (3 Per Pack) |

2860174 | Black Gloss | Youth S-L |

C. YOUTH GOGGLES NEW Protection and value. These goggles provide young riders with

comfortable, dependable eye protection and outstanding value.

FRAME: Black polyurethane frame. LENS: Durable, single-pane, anti-fog clear lens that provides UV protection.

STRAP: Adjustable, silicone-lined black strap with Polaris[®] branding. ADDITIONAL FEATURES: Comfortable, triple-layer moisture-wicking

fleece foam fits comfortably against the face; vented frame promotes airflow for comfort and to prevent fogging.



2863435 | Black | OSFM |

E. YOUTH AERO GLOVES Youth riders will appreciate the air mesh material used on these Aero gloves that help keep their hands cool while riding.

SHELL: Cooling Air mesh glove back, with durable woven nylon fingers and flexible fitting neoprene knuckle panel. **VENTS:** Daewoo[®] Amara palm has double-stitched padding panels that provide extra protection from the heel of the palm up to the base of the fingers.

ADDITIONAL FEATURES: Double elastic wrist closures. SAFETY: Direct inject finger protection.

2862187 | Youth Black | S-L |



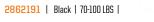
Protection for young riders. This comfortable, size-adjustable Youth TekVest[®] from the TekVest[®] for Polaris[®] collection provides young riders with valuable upper body protection.

SHELL: Strong, protective UHMW panels cover the shoulders; front and rear mesh panels cover impact-absorbing inserts.

FIT: Adjustable side straps and arm straps.

ADDITIONAL FEATURES: Shoulder pads are included for upper arm protection.





ADULT SIZE CODES FOR ORDERING See pg. 193 for size and fit charts.

Don't forget to add the two-digit size code at the end of the part number!	XS = 01	M = 03	M - Tall = 05	L - Short = 07	XL = 09	XL Tall = 11	2XL Tall = 13	4XL = 15
See size availability in the item description, not all sizes available in all styles.	S = 02	M - Short = 04	L = 06	L - Tall = 08	XL Short = 10	2XL = 12	3XL = 14	5XL = 16

YOUTH CASUALWEAR NEW

G. YOUTH RZR SPLATTER TEE 100% COTTON JERSE 2863408 | Black | S-L

H. YOUTH RZR SPLATTER CAP

2863409 | Gray | OSFM | 54cm

I. YOUTH RACE HOODIE 60% COTTON / 40% POLYESTER FLEECE 2863114 | Red | S-L

J. BOY'S SLIDE TEE 100% COTTON 2863115 | Black | S-L

K. GIRL'S HEART TEE 50% COTTON/50% POLYESTER 2863116 | Pink | S-L

L. FUTURE RIDER ONESIE 100% COTTON

286311703 Light Blue 12 mo.	
286311706 Light Blue 18 mo.	
286311803 Light Pink 12 mo.	
286311806 Light Pink 18 mo.	

SIZING

HELMET SIZING

SIZE	HAT SIZE	INCHES	METRIC	SIZE CODE
XS	6 3/4	21 1/4	54	01
S	6 7/8 - 7	21 5/8 - 22	55 - 56	02
M	7 1/8 - 7 1/4	22 3/8 - 22 3/4	57 - 58	03
L	7 3/8 - 7 1/2	23 1/8 - 23 5/8	59-60	06
XL XL	7 5/8 - 7 3/4	24 - 24 3/8	61-62	09
2XL	7 7/8 - 8	243/4-251/8	63 -64	12
3XL	8	25-26	65	14

YOUTH HELMET SIZING CHART

SIZE	HAT SIZE	INCHES	METRIC
YTH S	6 1/4" - 6 1/2"	20 1/5 - 20 2/5	51 - 52
YTH M	6 5/8" - 6 3/4"	20 7/8 - 21 1/4	53 - 54
YTH L	6 7/8" - 7"	21 5/8 - 22	55 - 58





192



MEN'S JACKET									
SIZE/CODE	CHEST	SLEEVE	WAIST						
S / 02	35-38	33	31-33						
M / 03	38-41	34	33-35						
L/06	41-45	35	35-38						
XL / 09	45-48	36	38-42						
2XL / 12	48-52	37	42-45						
3XL / 14	52-58	37 1/2	45-52						
4XL/15	58-65	39	52-61						
5XL/16	65-70	40	61-63						

WOMEN'S JACKET

CODE/SIZE	CHEST	SLEEVE	WAIST
S / 02	34-36	30	24-27
M / 03	36-38	31	27 - 29
L/06	38 - 40	32	29 - 33
XL/09	40-42	32 1/2	33 - 36
2XL / 12	42-44	33	36 - 40

MAINTENANCE PARTS

ENGINEERED AND TESTED TO FIT AND PERFORM ON POLARIS® MACHINES





BRAKE PADS

- » High performance in any temperature and condition; wet, dry or mud
- » Designed with the same material used by high end motorcycles



AIR FILTERS

- » 99.9% efficient in blocking dirt in extreme testing (Part # 1240482)
- » Superior filter capacity: traps 32% more contaminates than the closest competitor
- » Costs half as much compared to leading aftermarket brands



DRIVE BELTS

- » Lowest tolerances (.188") provide highest performance
- » The Polaris[®] Kevlar belt provides 2x longer belt life than the competitors 'Heavy Duty' belt



OIL FILTERS

- » The Polaris[®] filter traps particles 64% smaller in size than the competition, resulting in lower levels of contamination in your engine (Part # 2540086)
- » The Polaris® filter has 44% less restriction than the competition to ensure adequate lubrication in all conditions



BATTERIES

» We use only the highest quality batteries

» Engineered and tested to fit and perform on our machines

DON'T BE FOOLED BY COMPETITORS' PERFORMANCE **CLAIMS ABOUT THEIR MAINTENANCE PARTS**

Polaris[®] maintenance parts are designed and engineered to optimize your vehicle's performance and deliver THE true High-Performance you demand.

2013 MAINTENANCE PARTS

RANGER[®]/RZR[®]/SPORTSMAN[®]



RANGER' / RZR'								
MODEL	AIR FILTER	PRE-FILTER	BELT	OIL FILTER	BATTERY	BRAKE PAD FRONT	BRAKE PAD REAR	BRAKE PAD PARK
RANGER° XP 800	1240482	N/A	3211133	2540086	4010630	2203747	2202413	2203147
RANGER CREW® 800	1240482	N/A	3211133	2540086	4010630	2203747	2203747	2203147
RANGER DIESEL°	1240482	N/A	3211135	3070131	4012864	2203747	2202413	2203147
RANGER CREW® DIESEL	1240482	N/A	3211135	3070131	4012864	2203747	2203747	2203147
RANGER" 6x6 800	1240482	N/A	3211133	2540086	4010630	2203747	2203747	2203147
RANGER° 400	7081308	N/A	3211077	3084963	4012622	2202413	2202413	N/A
RANGER" 500 EFI	7081308	N/A	3211113	3084963	4012622	2202413	2202413	N/A
RANGER CREW® 500	7081308	N/A	3211113	3084963	4012622	2203747	2202413	N/A
RANGER" EV	N/A	N/A	N/A	N/A	N/A	2203747	2202413	2203147
POLARIS" EV LSV	N/A	N/A	N/A	N/A	N/A	2203747	2202413	2203147
RZR° 570	7081706	N/A	3211143	2540086	4012622	2203318	2202412	N/A
RZR° 800	1240482	N/A	3211113	2540086	4011496	2203318	2202412	N/A
RZR° \$ 800	1240482	N/A	3211133	2540086	4011496	2203318	2202412	N/A
RZR° 4 800	1240482	N/A	3211133	2540086	4011224	2203747	2202413	N/A
RZR° XP 900	7081622	N/A	3211148	2540086	4011224	2203747	2202413	N/A

SPORTSMAN [®]								
MODEL	AIR FILTER	PRE-FILTER	BELT	OIL FILTER	BATTERY	BRAKE PAD FRONT	BRAKE PAD REAR	BRAKE PAD PARK
SPORTSMAN XP 850 H.O	7080595	5811633	3211123	2520799	4011496	2203628	2203628	N/A
SPORTSMAN 550	7080595	5811633	3211153	3089996	4011138	2203628	2203628	N/A
SPORTSMAN 800 EFI	7080595	5811633	3211113	2540086	4011496	2202412	2204088	N/A
SPORTSMAN 500 H.O	7080595	5811633	3211077	3089996	4140006	2202412	2204088	N/A
SPORTSMAN 400 H.O	7080595	5811633	3211077	3089996	4140006	2202412	2204088	N/A
SPORTSMAN TOURING 850 H.O	7080595	5811633	3211123	2520799	4011496	2203628	2203628	N/A
SPORTSMAN TOURING 550	7080595	5811633	3211123	3089996	4011138	2203628	2203628	N/A
SPORTSMAN TOURING 500 H.O	7080595	5811633	3211113	3089996	4140006	2202412	2202413	N/A
SPORTSMAN X2 550	7080595	5811633	3211123	3089996	4011138	2203628	2203628	N/A
SPORTSMAN 6X6 800	7080595	5811633	3211113	2540086	4011224	2202412	2202414	N/A
SCRAMBLER 500 4X4	7080595	5811633	3211077	3089996	4140006	2202412	2202414	N/A
TRAIL BOSS 330	7080595	5811633	3211077	3089996	4140006	2202412	2202414	N/A
TRAIL BLAZER 330	7080595	5811633	3211077	3089996	4140006	2202412	2202414	N/A
PHOENIX 200	0452306	N/A	0452496	0452462	4011434	0454664	0452705	N/A

